Singer 69-5

Singer 69-6

Singer 69-7

Singer 69-8

Singer 69-9

Singer 69-10

Singer 69-11

Singer 69-12

Singer 69-13

Singer 69-14

Singer 69-15

Singer 69-16

Singer 69-17

Singer 69-18

Singer 69-19

Singer 69-25

Form 8797 Supersedes Form 8047 February, 1922

# LIST

OF

# **PARTS**



MACHINES Nos. 69-5 to 69-19 and 69-25

THE SINGER MANUFACTURING COMPANY

### INDEX

COPYRIGHT, U. S. A.,
1915, 1916, 1917 AND 1922,
BY
THE SINGER MANUFACTURING COMPANY
ALL RIGHTS RESERVED FOR ALL COUNTRIES

			AGE
ТТАСНМ	ENTS	AND ACCESSORIES	 . 59
ROBBIN V	VIND	ERS	 . 59
		69-5	
"	"	69-6	
"	"	69-7	 . 19
a ·	"	69-8	
"	"	69-9	 . 23
"	**	69-10	 . 24
"	"	69-11	
"	"	69-12	
"	44	69-13	
"	**	69-14	
44	"	69-15	
"	**	69-16	
"	"	69-17	
"	46	69-18	
ec.	**	69-19	
"	**	69-25	
Number	елт. 1	ast of Parts	
Orsot et	TR PA	RTS	 66
		LECTRIC MOTOR	
		VER AND FOOT LIFTER PARTS	
		Guides	
		VINDER	
THREAD	ON	, 4, 14, 4, 4	

### INSTRUCTIONS FOR ORDERING

In ordering from this list, use ONLY the PART number in the FIRST column.

The number stamped on a Sewing Machine part is in every case the number of the single part only.

Every combination of parts sent out as such has its specific number, which, although not stamped on the parts, must be used when ordering the combination.

Each number always indicates the SAME PART in whatever ist it appears, or for whatever machine.

The letters after some of the numbers indicate the style of finish only, as follows:

- A. Hardened, Polished and Plated.
- B. Polished and Plated.
- C. Hardened only.
- D. Polished only.
- E. Soft, not Polished.
- F. Hardened and Polished.
- G.
- H. Blued.
- J. Plated only.
- K. Hardened and Plated.
- L. Brass or Gilt
- M. Oxidized.
- P. Japanned.
- R. Parkerized.

These letters MUST BE USED when they appear in the list, and AFTER the number as in the list.

#### In this series

1 to 1500 and 50001 to 51500 are Screw Numbers.

1501 to 1800 are Nut Numbers.


1801 to 2000 are Roller Numbers.

2001 to 50000 and 52001 and upward are numbers of Machine Parts.

The figures in the second column refer only to the plates illustrating the parts, and are NOT TO BE USED in ordering

Parts marked with an asterisk (\*) are furnished only when repairs are made at factory.

# LIST OF PARTS COMPLETE



### MACHINE No. 69-5

FOR SEWING FLAT BUTTONS UPON KNEE PANTS, COAT SLEEVES AND OTHER GARMENTS. MAKES CROSS STITCHES IN FOUR-HOLE BUTTONS AND CAN BE ADJUSTED FOR TWO-HOLE AND BAR BUTTONS. MAKES EIGHTEEN CROSS AND THREE TYING STITCHES.

NO.	PLATE	NAME
*18439		Arm with 4449, 17844 and two 164E
4389	5042	" Dowel Pin
4448	3722	" Oil Tube for intermediate bearing.
8801	3724	" Screw
17702	5000	" Shaft
17703	5001	"_ " Bushing (back)
50333c	5042	" " Adjusting Screw
1520r	3724	« « « « « «
		Nut
*4449		Arm Shaft Bushing (front)

NO. PLATE	NAME
18498 5033	Belt Cover
39290 5001	" Bracket with 184E and 17741
184E 5021	" " Screw Stud
17741 5008	" " " Stud
217р 3731	" Screw
39222 5001	" Shifter
39223 5008	" " Clamp
1255 р 5021	" " Screw
17706 3704	Button Clamp (left) with 17723, for 17898
17707 3704	" (right) with 17723, for 17898
17899 3708	" (left) with 17723, for 17904
17900 3708	" (right) with 17723, for 17904
39238 3747	" (left) with 9311 and 17723,
	for 63928
39239 3747	Button Clamp (right) with 9311 and
50200 0120	17723, for 63928
17901 3704	Button Clamp Arm with 17711, 17714
11901 0104	and 23227, for 17898 and 17904
4000F F00F	Button Clamp Arm with 17714 and 63788,
63927 7205	•
	for 63928
17710 3704	Button Clamp Arm Hinge Plate
1176ј 3704	Dolew
17711 3704	" " Hook for 17901
63788 7205	00021
1175ј 3704	" Hinge Screw
17708 3710	Latter with 17800
190л 3710	Screw
17712 3710	• -
	and 17904
39241 37 <b>4</b> 8	
17713 3710	
1177p 3 <b>7</b> 10	
17714 3704	
1178j 3710	
17716 3705	
39242 3748	
17717 3705	
50237ĸ 3705	
1180л 3705	
	Thumb Screw
17718 3705	Button Clamp Spreader Lever Locking
	Thumb Screw Washer
1182л 3705	Button Clamp Spreader Screw
17719 3705	
1181 <sub>J</sub> 3705	
17720 3708	
225 5,00	

			27.1277
	NO. 17721	3705	Button Clamp Spring, for flat buttons, for 17898
	17938	3705	Button Clamp Spring, for stud back buttons, for 17898
1	17902	3708	Button Clamp Spring, for flat buttons, for 17904
	17939	3708	Button Clamp Spring, for stud back buttons, for 17904
	39244	3747	Button Clamp Spring (left) for flat buttons, for 63928
	39245	3747	Button Clamp Spring (right) for flat buttons, for 63928
	39246	3748	Button Clamp Spring (left) for stud back buttons, for 63928
	39247	3748	Button Clamp Spring (right) for stud back buttons, for 63928
	39340	5027	Button Clamp Spring for 39341
	39341		" " 39340 with 39342,
			for flat or stud back buttons, for 17904
•	39342	5027	Button Clamp Spring Plate for 39341
		3705	" " Screw for 17898 and
			17904
	229,	5017	Button Clamp Spring Screw for 63928
	23227	3705	" " Steady Pin for 17901
	9311	3747	" " " " " " 39238
	0011		and 39239
	17722	3705	Button Clamp Stop with two 17720, for
	1,,22	0,00	17898
	17903	3708	Button Clamp Stop with two 17720, for
	11000	0.00	17904
	39248	3748	Button Clamp Stop with two 17720, for
	30220	0.20	63928
	1183	3705	Button Clamp Stop Screw
	17723	3704	" " Stud
	17898	3703	Button Clamp (universal) complete, for
			14 to 36 line buttons, Nos. 236 <i>j</i> , 1180 <i>j</i> , 1181 <i>j</i> , 1182 <i>j</i> , 1183 <i>j</i> , 17706, 17707, 17716 to 17719, 17721 or 17938, 17722, 17901, 50237k and two 1175 <i>j</i>
	17904		Button Clamp (universal) complete, for
			26 to 46 line buttons, Nos. 236 <sub>J</sub> , 1180 <sub>J</sub> ,
			1181s, 1182s, 1183s, 17716 to 17719,
			17899 to 17901, 17902 or 17939, 17903,
			50237κ and two 1175j

NO.	PLATE	NAME
63928		
		10 to 50 line thin buttons, Nos. 1180J,
		1181 1182 1183 17717 to 17710
		39238, 39239, 39242, 39244 or 39246,
		39245 or 39247, 39248, 50237k, 63927
	1	and two each 2291 and 11751
4292	5002	Crank Connecting Rod with 4349 and
1202	3002	true 150m
*4349		two 158E
	3724	
	3724	ocrew
1518E		ninge screw,
*18352	5/10	Nut.
18388	5008	Cylinder
1300p		D100k,
18427	5001	ociew
10427	9001	" End Cover with 18428, 18444 and three 4604
18428	5008	Cylinder End Cover Bracket
18444	5008	" " Hinge Pin.
4604	5008	" " Rivet
18379	5008	
217р		" " Spring
17724	5001	Face Plate
*63736		" " 17724 with 2105
17725		Face Plate complete, Nos. 448c, 600c,
11120		1560c, 2103, 2107, 2124, 2127, 63736
		and two each 233D and 2102
164p	3724	Face Plate Screw
2107	3722	" " Thread Guard
233p		" " Screw
18353	5006	" " Screw Feed Across Connection with 18354 and
10000	5000	two 175E
*18354		Test Assess Co. 11 C
	5001	Feed Across Connection Cap
175E 18355		Screw
	5008	Knuckie Joint
1184c 18356		filinge Screw
	5006	Regulator with 1952
1187E		Adjusting Stud
1676c		Nut
17738	5008	
4 ==00	***	Washer
17739	5008 .	Feed Across Regulator Adjusting Stud
		Sleeve
	5008	Feed Across Regulator Hinge Stud
690р	3748	Clamp-
		ing Screw
1952	5008	Feed Across Regulator Roller and Stud

		and the second of the second o
NO.	PLATE	NAME
18358	5002	Feed Across Shaft
18359	5008	" " Collar with two 200F
200F	5008	" " Set Screw
18360	5008	" " Crank (back) with 160E
		and 200c
18361	5007	Feed Across Shaft Crank (back) Ball Stud
200c	5008	
		Set Screw
160E	5008	Feed Across Shaft Crank (back) Clamping
		Screw
18362	5007	Feed Across Shaft Crank (front) with 160E
		and 18363
160E	5008	Feed Across Shaft Crank (front) Clamping
1001	0000	Screw
18363	5007	Feed Across Shaft Crank (front) Stud
18364	5007	" " " " " Slide
10001	5001	Block
18395	5004	Feed Cam with two each 1192c, 17874
10000		and four 190p
18415	5007	Feed Cam Driving Worm with 1441c and
10110	5001	1442c
1442c	F001	
		Feed Cam Driving Worm Position Screw.
1441c		Set Screw
17797	5004	Wheel with 40ac
3012	3722	1111
453c		Det berew
18384	5007	" Pin
1192c		bet berew
18416	5004	SHart
18417	5004	Dracket
1177 р		bulew (back)
1193р		(попт)
1653c		Nub
17800	5013	" Plate (thin) for flat buttons
17923	5013	" (thick) for round bottom buttons
*18445	5002	" Carrier Bar
18365		" " " 18445 with 934D,
		1195E, 1221c, 17743, 18366, 18390, two
	6	55300 and four 17806
18366	5007	Feed Plate Carrier Bar Block
18367	5007	" " " Cover
1221c	5007	" " " " Screw
55300	5042	" " " Steady Pin
17805~	5007	" " Pivot Block
1194d	5007	" " " " Screw
18390	5007	" " " Plate
934 в	5007	" " " Screw

12

NO. PLATE	
1654c 5013	Feed Plate Nut
17806 5013	" " Position Stud
1195 <b>E</b> 5013	ourew oud
17742 5006	" Regulator with 1953
18369 5006	" " Bracket with 690p, 17732
	and two 160p
*17732′	Feed Regulator Bracket Cap
160p 5008	" " " Screw
8589 3722	Dowel Pin
1177E 3710	" " Screw
17744 5009	" " Hinge Stud
17743 5009	" Post
1953 5021	" " Roller and Screw Stud
	with 1655c and 14017
1655c 5021	Feed Regulator Roller and Screw Stud
	Nut
14017 5015	Feed Regulator Roller and Screw Stud
	Nut Washer
1190c 5009	Feed Regulator Stop Screw
17745 5009	" " Swivel
1191p 5009	" " Thumb Screw
18389 5015	Knife (needle thread)
17808 5015	" (shuttle thread)
18370 5000	" Bar with 18373 and two 17822
18371 5015	" " Cap
217p 3731	Сар
•	Derew
18372 5016	
190р 3710	Dulew
7071 5008	Washer
17915 5016	Ende Block
17917	11919
	with 17916
17916 5016	Knife Bar Connection Slide Block Stud
39297 5016	Dilling Dever Mini 1900,
	1420E, 17919 and 39298
1382r 5016	Knife Bar Driving Lever Hinge Screw
1681c 5016	IVUU
39298 5016	" " " Lock Stud
17919 5016	" " " " Spring
190p 3710	a a a a a a a
•	Screw
1420E 5016	Knife Bar Driving Lever Lock Stud Stop
	Screw
18373 :5015	Knife Bar Rack
17822 5015	" " Rivet
39235 5006	" Cam Lever Body
39409	" " " 39235 with 39460
940a ——	00200 WINI 00100

NO.	PLATE				NAM			
39329	5029	Knife	Cam	Leve	r com	plete,	Nos.	19793
	-	and	39409					
18470	5028	Knife	Cam I	ever	Brack	cet wit	h 117	7D
8589	3722	66,	,44	44	"			in
	5021	- 44	"	"	**	Sci	rew	
50029c		44	-44	"	Hing	e Screv	w	
18471	3759	"	***	"	"	44	Bu	shing
*18472		"	44	"	"	"		"
10112	•	1847	1 with	500	29c	<b></b>		
1177p	2710	Knife						
11110	3110	Clar	nning	Screv	₹			••••
1980	3759	Wnife	Cam.	יסינט. ומידם ו	Roll	er and	Screy	v Stud
1990	9199							
1054	5012	With T/nife	Com	Lave	r Roll	or and	Screy	v Stud
1654c	9019							
00000	0750	Nut	C 1			with	1080	
39330	3759	Knue	Cam I					1255D
39460	7							
•								• • • • • • .
1255 v	5021				Slide			
39331	3759	**	." -			46		her
19793	5015	"	"	ш,	44	Stead	ly Pin	
17825	5015	- 66	Holde	r wit	h 178	26, 17	830 a	nd two
		729	8.≒					
*55296								17808,
00200								
	5015							
17826	5015	Knue	Holde					
7298	5015	66	"			-		
17827	5015	"	"		101			t with
17828	5015	. **	-					
			27		• • • • •			
50018r	5021					ud Bra	icket	crew .
16980	5021	. "	"		-	16		"Nut
11980	5015		Screw					
17829	5015	**		ıd Ho				
17830	5015		. "					
17831	5002	Need	le Bar	with	237F.			
39203	3718	46	"	Com	necting	g Link	<b></b> .	
	3718	46	46		44	"	Hing	e Screw
	g 3718	44	**		"	66	"	"
1010	u 0, 10	Nu	t					
01000	3718					o Stud	with	155c
21629			· "	Om	Record	R Digo	Set S	crew
	3718	"	. "					g Lever
39350	5029			1-7-E	24L 20	ori	9 tm2	335D
39351	3759	Need	le Bar	Thre	ad Ni	ipper l	Drivin	g Lever
		Ex	tensio	ı		• • • • •	• • • • •	

, j.3


NO. P	LATE	NAME
335p 3		
0000	1100	Extension Screw
1196c 8	2791	Moddle Den Thread Nines D
11000 6		Needle Bar Thread Nipper Driving Lever
39352 8	5029	Hinge Screw
00002 (	JU23	Spring
17834 3	718	Needle Bar Thread Nipper Lever with
2,,002		17835
17835 3	718	Needle Bar Thread Nipper Lever Bushing
1200р 3		" " " Hinge
		Screw
39276 5	009	Needle Bar Thread Nipper Lever Spring
1329р 5	009	" " " " " "
	-	Screw
17837 5	019,	Needle Bar Thread Nipper Rod
17838 3	718	" " " Adjusting
		" " " Adjusting
1651E5	021	Needle Bar Thread Nipper Rod Adjusting
		Stud Lock Nut
17839 3	718	Needle Bar Thread Nipper Rod Arm with
		196r
196r 3	718	Needle Bar Thread Nipper Rod Arm Set
		Screw
17840 5	001	Needle Bar Thread Nipper Rod Support
190 <sub>D</sub> 3′	710	u u u . û u u
		Screw
237г 3	724	Needle Set Screw
6022 50	001	Oscillating Rock Shaft (steel) with 4784
55278 -		Oscillating Rock Shaft complete, Nos.
		1513J, 6022 and 6489
6489 50	001	Oscillating Rock Shaft Hinge Pin
1513ј 37	724	" " " " Nnt
4784 50	009	" " Oil Pad
18385 50	002	" Shaft
18386		" " Crank
18387 50	17	Oscillating Shaft Crank complete, Nos.
		237F, 1519E, 15171 and 18386
2049 50	)17	Oscillating Shaft Crank Pin
237r 50	17	" " Set Screw
15170 50	17	" " " Slide Block
229  d. 50	)17 .	" " " Cap
		Screw
12424 50	17	Oscillating Shaft Crank Slide Block Cap
		Screw Washer
1035c 50	17 4	Oscillating Shaft Crank Slide Block Screw
-0000 00		Stud
		Court

NO. PLATE	NAME
1519E 5017	Oscillating Shaft Crank Slide Block Screw
	Stud Nut
15171 5017	Oscillating Shaft Crank Slide Block com-
	plete, Nos. 229p, 1035c, 12424 and
	15170
2058 5002	Presser Bar
17841 3718	
196 <sub>F</sub> 3718	" " Set Screw
17842 3718	" Guide Bracket with 453c
453c 5007	" " Set Screw
17843 5006	" Lifting Lever
17844 5006	" " " Bracket
164£ 3724	" " " " Screw
1201c 5021	". " " Hinge Screw
17845 5019	" " " Rod
17846	" " " " Chain
8414 5001	" " Spring
17941 5003	Pulley (loose) 21/8 in. diam
17848 5003	" " Bushing
2269 3722	" " Position Pin
1202 <sub>D</sub> 3724	" Cap Screw
17942 5003	" (tight) 2 1/8 in. diam., with 2269
2022  3722	" " Pin
17955	Pulleys complete, Nos. 1202p, 1206c,
	17848, 17854, 17941 and 17942
2996 5017	Shuttle Bobbin
<b>15140</b> 5017	" Case Latch
<b>2</b> 97 <b>3</b> 501 <b>7</b>	" " Lever
297 <b>4</b> 5017	" " " " Fulerum
	Pin
2975 5017	Shuttle Bobbin Case Latch Spring
$592E\ 5017$	" " Stop Screw
15141	1111ge, 110s. 2510,
	2974 and 15140
15027 5017	Shuttle Bobbin Case Position Finger
2523 5017	· ILIVEO
15277 5017	Shuttle Bobbin Case complete, Nos. 591r,
	592E, 2523, 2975, 15027, 15141 and
	15278
21562 5017	Shuttle Body
591 <b>F</b> 5017	" Tension Regulating Screw
15278 5017	oping
21561 5017	Shuttle, 111 in. diam., Nos. 2996, 15277
	and 21562
*2542	Shuttle Driver
2441 5017	" 2542 with two 462c
2049 5017	" " Pin
	·

		and the state of t
NO.	PLATE	NAME .
462c	5017	Shuttle Driver Set Screw
18411	<del></del>	" Race Body
21623	5018	" " Cap
662p	5018	" " Screw
<b>2</b> 523	5018	" " Steady Pin
18429	5018	" " Ring
18413	5018	" " Spring
1289 D	5018	" " " Screw
18430	5018	Shuttle Race (flexible) complete, Nos.
		662D, 2523, 18411, 18429, 21623 and
		two each 1289p and 18413
171p	5018	Shuttle Race Screw
17853	5003	Starting Lever
1262c		" " Hinge Screw
1662c		" " Nut
17886	5019	" " Pitman
17854	3721	Stop Cam.
17855		" " Interlocking Rod
	5028	" " Case with
10102	0020	18443 and two 193F
*55285		Stop Cam Interlocking Rod Case 18492
00200		with 1318p, 17855, 17863, 17864, 39222,
	•	39223 and two 1255D
39346	5028	Stop Cam Interlocking Rod Case Bracket
*55304	0040	Stop Cam Interlocking Rod Case Bracket Stop Cam Interlocking Rod Case Bracket
.99904		
		complete, Nos. 1182E, 1196c, 1204E, 1254c, 1262c, 1508E, 1662c, 17853,
		17859, 17861, 17862, 17872, 17873,
		20246 77007 1 202-
10400		39346, 55285 and two 898p
18493		Stop Cam Interlocking Rod Case Bracket
10500	0700	55304 with 39343, 39344 and two 1186D
16532	3722	Stop Cam Interlocking Rod Case Bracket
10.40		Dowel Pin
1343в	5021	Stop Cam Interlocking Rod Case Bracket
		Screw
1204E	3721	Stop Cam Interlocking Rod Case Hinge
		Screw
17859	5003	Stop Cam Interlocking Rod Case Socket
		Joint
898d	3721	Stop Cam Interlocking Rod Case Socket
		Joint Cap Screw
39343	5028	Stop Cam Interlocking Rod Case Spring
		(flat)
430c	3759	Stop Cam Interlocking Rod Case Spring
•		Adjusting Screw
1520E	3759	Stop Cam Interlocking Rod Case Spring
		Adjusting Screw Nut

NO.	PLATE	NAME
39344	3759	Stop Cam Interlocking Rod Case Spring
99944	9198	Bracket with 430c and 1520E
1100-	5001	
1186р	5021	Stop Cam Interlocking Rod Case Spring
*****	0=01	Bracket Screw
17861	3721	Stop Cam Interlocking Rod Case Stop
		Stud
1254c	5021	Stop Cam Interlocking Rod Case Stop
	· .	Stud Screw Bushing
1508e	5021	Stop Cam Interlocking Rod Case Stop
	t	Stud Screw Bushing Lock Nut
17862	3721	Stop Cam Interlocking Rod Case Stop
1,002	0.21	Stud Spring
10440	F01F	
18443	5015	Stop Cam Interlocking Rod Case Wearing
		Block
193ғ	5015	Stop Cam Interlocking Rod Case Wearing
		Block Screw
17863	3721	Stop Cam Interlocking Rod Spring
17864	3721	" " " Stop
1318p	3748	" " " " Screw
3012	3722	" " Pin
1206c		" " Screw
2102	3722	Tension Disc.
1560c		" Regulating Thumb Nut
600c		" Screw Stud
448c		" " Sot Saran
2103	3722	Det belew
	3722	" Spring
2105	3122	Inread Guard
*55302		Thread Take-up Cam
18392	5003	55302 With 446C
3012	3722	Pin
446c		Set Screw
18393	5002	" Lever with 1822
	5021	" " Hinge Screw
1822	5021	" " Roller and Stud
2124	3722	" " Spring
2127	3722	" " Regulator Plate
233 в	3722	
		Adjusting Screw
17865	3710	Thread Wiper Body
1207p		" " Hinge Screw
17866	3710	" " Hook
17867	3710	
64 <b>T</b> c		Support
17868	3710	Set Screw
		-Wire
337p		ocrew
17869	3710	" " " Washer

NO.	PLATE	NAME
18381	5020	Throat Plate with 17871 and two 1208p,
		for flat buttons
55301		Throat Plate 18381 with 1698c, 17828,
		50018r and 55296
55314		Throat Plate with 39486 and two 1208D,
00011		for flat buttons
55315		Throat Plate 55314 with 1698c, 17828,
		50018F and 55296
18382		Throat Plate with 17924 and two 1208p,
		for round bottom buttons
55306		Throat Plate 18382 with 1698c, 17828,
		50018F and 55296
17871	5020	Throat Plate Needle Hole Bushing (small
		needle hole) for 18381
17924	5020	Throat Plate Needle Hole Bushing (small
		needle hole) for 18382
39486	;	Throat Plate Needle Hole Bushing (large
		needle hole) for 55314
1208r	5020	Throat Plate Needle Hole Bushing Screw
691F	5015	" " Screw
17872	3721	Trip Lever
1196c	3721	" " Hinge Screw
17873	3721	" " Spring
1182E	3705	" " Screw
17874		
	3710	" " Screw
1301	, or 10, 1	NOTO THE CONTRACT OF THE CONTR



FOR SEWING ON SMALL BUTTONS ONLY. FOR SHIRTS, WAISTS, UNDERWEAR, ETC. MAKES CROSS STITCHES IN FQURHOLE BUTTONS AND CAN BE ADJUSTED FOR TWO-HOLE AND BAR BUTTONS. MAKES ELEVEN CROSS AND THREE TYING STITCHES.

This Machine is the same as 69-5 with the following exception:

NO. PLATE

NAME

18396 ---


— Feed Cam with two 1192c, three 17874 and six 190c, in place of 18395......

# MACHINE No. 69-7

FOR SHOE TACKING. MAKES TWO STAY, NINE LONG, SEVEN CROSS AND THREE TYING STITCHES.

NO.	PLATE	NAME	
63811	7205	Clamp Arm (lower) with two 1799	9
17992	3740	" " " Heel-	۵


NO. PLATE	NAME
63812 7205	Clamp Arm (upper)
39333 3761	" " Bracket
39336 3761	Clamp Arm Bracket (adjustable) complete,
	Nos. 129л, 1178л, 1300р, 1654с, 39333
	to 39335 and 500481, in place of 17713
129л 3761	Clamp Arm Bracket Adjusting Screw
39334 3761	" " Hinge Block
1300р 3761	" " " " Screw, in
	place of 1177
50048j 3761	Clamp Arm Bracket Hinge Screw (eccen-
	tric)
1654c 3761	Clamp Arm Bracket Hinge Screw Nut
17958 3733	" Lifter with 17866, in place of
	17708
190р 3710	Clamp Arm Lifter Screw
9330 3740	" " Pin
1178л 3761	" Screw
39335 3761	" " " Plate
18490	Clamp complete, Nos. 1654c, 9330, 18365,
	18367, 39304, 39336, 63811 and 63812,
	in place of 17898, 17904 and 63928
18397	Feed Cam with 17874 and two each 190p
	and 1192c, in place of 18395
39231 5005.	Feed Cam Driving Worm with 1441c and
	1442c, in place of 18415
17997 5004	Feed Cam Driving Worm Wheel with 453c,
	in place of 17797
39304 5014	Feed Plate, in place of 17809 and 17923



FOR BARRING POCKETS ON CLOTHING. MAKES BAR  $\frac{5}{16}$  TO  $\frac{5}{8}$  INCH LONG, CONSISTING OF TWELVE STAYING, TWENTY-SEVEN COVERING AND THREE TYING STITCHES.

h Clamp	Foot	(1-(4) - 141 10000
· · · ·		(left) with 17959
**	"	(right) with 17959
"	**	Lifter with 17866, in
lace of 1		
		Lifter Screw
		Lifting Stud
"	"	Plate
"	66	" Screw
"	"	Spring
44	. "	Connection
46	44	" " Hinge
		erew

NO.	PLATE	NAME
217л	3731	Arch Clamp Foot Spring Screw
17968	3732	" Frame
14079	3731	" " " Dowel Pin
1177 D	3710	" Screw
18449	· ——	Arch Clamp complete, Nos. 1654c, 17964
		to 17968, 17970, 18367, 18448, 39302,
		two each 1175j, 1177p, 14079 and five
	• *	217 <i>i</i> , in place of 17898, 17904 and 63928
*18457		Arm with 4449, 17844 and two 164E, in
		place of 18439
18421	5009	Feed Across Shaft Crank (back) with
		160E and 200c, in place of 18360
18422	5009	Feed Across Shaft Crank (back) Ball Stud,
		in place of 18361
18398		Feed Cam with 17874 and two each 190p
	1.5	and 1192c, in place of 18395
17970	3740	Feed Plate, in place of 17800 or 17923
*18447	5012	" Carrier Bar, in place of 18445
18448		" " 18447 with 934D,
	14	1195E, 1221c, 17743, 18390, 55295, two
	81	55300 and four 17806, in place of 18365
55295	5042°	
		18366
39283	5009	Hand Stop Lever:,
86p	5009	" " Hinge Screw
39284	5000	" Rod.
21678	5009	" " " Collar with 1019c
1019c	5009	" " Set Screw
39285	5009	" " Connection
93ғ	5009	" " " Screw.,-
39286	5009	" " " Guide Stud (back)
39287	5009	" " " " (front)
1565р	5009	" " " Head
24122	5009	" " Spring
39348	5028	Stop Cam Interlocking Rod Case Bracket
*55305		Stop Cam Interlocking Rod Case Bracket
		complete, Nos. 1182E, 1196c, 1204E,
		1254c, 1262c, 1508E, 1662c, 17853,
		17859, 17861, 17862, 17872, 17873,
		39348, 55285 and two 898p, in place of
		55304
18494		Stop Cam Interlocking Rod Case Bracket
		55305 with 39343, 39344 and two 1186D,
		in place of 18493



FOR BARRING BUTTONHOLES IN FINE WORK AND FOR FAS-TENING BOWS OR OTHER ORNAMENTS UPON SHOES OR GARMENTS. MAKES BAR 1/8 TO 1/4 INCH LONG, CON-SISTING OF SEVEN STAYING, ELEVEN COVERING AND THREE TYING STITCHES.

					- 1
NO.	PLATE.		•	NA	ME
18431	5011	Arch	Clamp	Foot	(left) with 17959
18432	5011	"	" .	"	(right) with 17959
17958	3733	44	"	"	Lifter with 17866, in
		pla	ce of 17		· · · · · · · · · · · · · · · · · · ·
1901	3710	Arch	Clamp	Foot	Lifter Screw
17959	3731	64	44,	"	Lifting Stud
18433	5011	"	"	"	Plate
217л	3731	**	"	"	" Screw
39302	3731	"	46	**	Spring

NO.	PLATE	NAME
18434	5011	Arch Clamp Foot Spring Connection
1175:	3704	" " " Hinge
		Screw
217.	3731	Arch Clamp Foot Spring Screw
18435	5010	" " Frame
14079	3731	" " Dowel Pin
181	D 3738	" " Screw
18436		Arch Clamp complete, Nos. 1654c, 18367,
		18431 to 18435, 18438, 18459, 39302,
		two each 181D, 1175J, 14079 and five
		217 <sub>J</sub> , in place of 17898, 17904 and 63928
18421	5009	Feed Across Shaft Crank (back) with 160E
		and 200c, in place of 18360
18422	5009	Feed Across Shaft Crank (back) Ball Stud,
		in place of 18361
18399		Feed Cam with two each 1192c, 17874
		and four 190p, in place of 18395
18459	5011	Feed Plate, in place of 17800 or 17923
*18437	5012	" Carrier Bar, in place of 18445
18438		" " " 18437 with 934D,
		1195E, 1221c, 17743, 18390, 55295, two
		55300 and four 17806, in place of 18365
55295	5042	Feed Plate Carrier Bar Block, in place of
		18366

FITTED WITH CLAMP FOR CLOSING THE BUTTON-HOLE BEFORE BARRING.

# This Machine is the same as 69-5 with the following exceptions:

NO.	PLATE			NAM	Œ	
17976	3737	Clamp	Arm	(lower)	left	
17977	3737	"	"	"	right	
17978	3737	ee .	"	"	Bracke	t
181л	3738	"	44	44,	. "	Screw
	3738	46	. "	44	137	Steady Pin.
90л	3738	46	"	. "	Hinge	Screw
	3738	- "	44	(upper	left, w	ith 17986 and
		3925	7			
17980	3738					with 17986 and
17981.	3737	Clamp	Arm	(upper)	Bracke	t
14008				` ""		Hinge Pin.
						•


NO.	PLATE		٠.		NA		
90л	3738	Clamp	Arm	(upp	er) H	linge Scre	w
39257	5009	"	44	"	$\mathbf{B}$	look	
17958	3733	46	"	44	L	ifter with	17866, in
		plac	e of 1	7708			
190r	3710	Clamp	Arm	(upp	er) L	ifter Scre	w
17982	3738	. "	Pres	sure 8	Spring	ğ	
17713	3710	"	•	•	. "	Bracket	
11771	3710	44	•	4	"	. "	Screw
1178л	3710	"			"	Screw	
17983	3737	"	Spre	eader	Leve	r	
957 E	3738	46		"	. "	Cap Scr	ew
17984	3738	. "		· ·	4	Friction	Washer
17985	3738	44		"	. "		tud
17986		ω.		"	Stud		
18452		Clami	com	plete	Nos	. 181л, 95	7к, 1177р,
							to 17984,
		179	88. 1	7989.	1836	7, 18451,	two 7401
		and	four	each	90л а	nd 17806,	in place of
18399		Feed	Cam '	with t	wo ea	ch 1192c	17874 and
17988	3737	Feed	Plate	(left)			
17989	3737	44	"	(righ	t)		<i></i>
17806	5013	"	.66	Rive	t′		
*18450	5012	44	44	Carr	ier B	ar, in plac	ce of 18 <b>445</b>
18451		"	"				with 934D,
		122	1c, 1	7743.	1798	5, 18366.	18390 and
				,		· ·	

### **MACHINE No. 69-11**

FOR SEWING STRAPS UPON UNDERWEAR AND OTHER GAR-MENTS. MAKES BAR 3/6 TO 7/6 INCH LONG, CONSISTING OF THREE STAYING, THIRTY-SIX COVERING AND THREE TYING STITCHES.

NO.	PLATE	-		NA	ME
17957	3731	Arch	Clamp	Foot	with 17959
39206	3731	. "	44_	"	Lifter with 17866, in
		pla	ce of 17	7708.	
1901	3710				Lifter Screw
17959	3731	"	"	46 -	Lifting Stud
17960	3731	46	46		Plate

NO.	PLATE	NAME
	3731	Arch Clamp Foot Plate Screw
39303		" " Spring
217յ	3731	" " Screw (lower)
1175л	3704	" " " (upper)
39250	5010	" " Frame
14079	3731	" " Dowel Pin
181р	3738	" " Screw
18453		Arch Clamp complete, Nos. 1175J, 1654c,
		17957, 17960, 17963, 18367, 18438,
		39250, 39303, two each 181D, 14079 and
		five 217 <sub>J</sub> , in place of 17898, 17904 and
		63928
18421	5009	Feed Across Shaft Crank (back) with 160E
		and 200c, in place of 18360
18422	5009	Feed Across Shaft Crank (back) Ball Stud,
		in place of 18361
18401		Feed Cam with 17874 and two each 190p
		and 1192c, in place of 18395
17963	3731	Feed Plate, in place of 17800 and 17923
*18437	5012	" Carrier Bar, in place of 18445
18438		" " 18437 with 934p,
10100		1195E, 1221c, 17743, 18390, 55295, two
, .	• • •	55300 and four 17806, in place of 18365
55295	5049	Feed Plate Carrier Bar Block, in place of
00200		18366
18426	5000	Knife Bar with 18373 and two 17822, in
10120	0000	place of 18370
18454		Throat Plate with 39213 and two 1208b,
10101		in place of 18381 and 18382
*55310		
00010		Throat Plate 18454 with 1698c, 17828,
	1,500	50018r and 55296, in place of 55301 and 55306
39213	3731	
99719	9191	Throat Plate Needle Hole Bushing, in
		place of 17871 and 17924



FOR SHOE TACKING. MAKES TACK UP TO 3/8 INCH LONG, CONSISTING OF TWO STAY, NINE LONG AND SEVEN CROSS STITCHES.

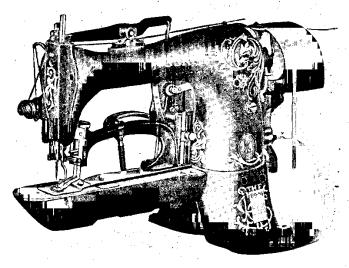
NO.	PLATE	NAME
63811	7205	Clamp Arm (lower) with two 17992
17992	3740	" " " Hook
63812	7205	" (upper)
39333	3761	" " Bracket
39336	3761	Clamp Arm Bracket (adjustable) com-
		plete, Nos. 129j, 1178j, 1300p, 1654c,
		39333 to 39335 and 500481, in place of
		17713
129.	3761	Clamp Arm Bracket Adjusting Screw
39334	3761	" " Hinge Block

No.	PLATE	NAME
1300r	3761	Clamp Arm Bracket Hinge Block Screw, in
		place of 1177
50048j	3761	Clamp Arm Bracket Hinge Screw (eccen-
		trie)
1654c	3761	Clamp Arm Bracket Hinge Screw Nut
17958	3733	" " Lifter with 17866, in place of
		17708
190n	3710	Clamp Arm Lifter Screw
9330	3740	" " Pin
1178ј	3761	" Screw
39335	3761	" " Plate
18490		Clamp complete, Nos. 1654c, 9330, 18365,
		18367, 39304, 39336, 63811 and 63812,
		in place of 17898, 17904 and 63928
18421	5009	Feed Across Shaft Crank (back) with 160E
		and 200c, in place of 18360
18456	5016	Feed Across Shaft Crank (back) Ball
		Stud, in place of 18361
18402	<del></del>	Feed Cam with two each 1192c, 17874 and
		four 190p, in place of 18395
39211	5005	Feed Cam Driving Worm with 1441c and
		1442c, in place of 18415
39212	5002	Feed Cam Driving Worm Wheel with
		453c, in place of 17797
39304	5014	Feed Plate, in place of 17800 and 17923

MAKES ELEVEN CROSS AND THREE FASTENING OR TYING STITCHES. FOR TACKING BOWS OR OTHER ORNAMENTS TO SHOES.

NO. PLATE	NAME
17999 .3739	Clamp Arm with two 39257
39333 3761	" " Bracket
39336 . 3761	Clamp Arm Bracket (adjustable) complete,
	Nos. 129 <i>J</i> , 1178 <i>J</i> , 1300 <i>D</i> , 1654 <i>C</i> , 39333 to 39335 and 50048 <i>J</i> , in place of 17713
129л 3761	Clamp Arm Bracket Adjusting Screw
39334 3761	" " Hinge Block
1300p 3761	" " " Screw, in
	place of 1177
50048j 3761	Clamp Arm Bracket Hinge Screw (eccentric)


NO. PLA	TE	NAME
1654c 37	61 Clamp Ar	m\Bracket Hinge Screw Nut
39257 50	09 " '	' Hook
17958 37	33 " '	' Lifter with 17866, in place of
	17708.	
190р 37	10 Clamp A	rm Lifter Screw
1178л 37	61 " '	Screw
39335 37	61 "	" Plate
18491 —		complete, Nos. 1654c, 17999,
	18365,	18367, 39258 and 39336, in place
		8, 17904 and 63928
18403 —		m with two 1192c, three 17874
•	and six	: 190p, in place of 18395
39258 50	14 Feed Pla	te (thin) in place of 17800
39362 —	" "	(thick) in place of 17923



FOR TACKING BLUCHER SHOES. MAKES TACK  $\frac{7}{32}$  TO  $\frac{7}{16}$  INCH LONG, CONSISTING OF EIGHTEEN STAYING STITCHES IN TWO PARALLEL LINES AND THREE TYING STITCHES.

NO.	PLATE			· N	AME			
18473	5030	Arch	Clamp					
18474	5030	**	` " `	44	<b>`"</b> ´;	 18473 w	ith 2	219ĸ
		and	l 18478			<i></i> .	<i></i> .	<b>.</b>
18475	5030	Arch	Clamp	Foot	(right			
18476	5030	"	"	**	` "	18475	with 2	219ĸ
17958	3733					er with		
		pla	ce of 17	7708.				, 
190n	3710	Arch	Clamp	Foot	Lifter	Screw.		
39307	5030	"	"		Liftin	g Stud.		
18477	5030	**	**	"				
190л	3710	"	66	44		Screw.		
219ĸ	5030	"	**	"				

		•
NO.	PLATE	NAME
18478		Arch Clamp Foot Shank (left) with 39307
18479		" " (right) with 39307
18480	3739	" " Spring (heavy)
18481	3739	" " " (light)
1229r	5021	" " " Adjusting Screw
1547 <sub>J</sub>	5021	
		Lock Nut.
18482	5031	Arch Clamp Frame
14079	3731	" " " Dowel Pin
	5021	" " Serew
18483		Arch Clamp complete, Nos. 1654c, 18367,
10100		18474, 18476, 18477, 18482, 18484,
		18486, two each 181D, 1229F, 1547J,
		14079, 18481 and four 190s, in place of
		17898, 17904 and 63928
18404		Feed Cam with two each 1192c, 17874
10101		and four 190p, in place of 18395
18484	5030	Feed Plate, in place of 17800 and 17923
*18485	5012	" Carrier Bar, in place of 18445
18486		" " " 18485 with 810p,
10100		934р, 1195 д., 1221с, 18390, 18488,
		18489, 55295, two 55300 and four 17806,
		in place of 18365
55295	5042	Feed Plate Carrier Bar Block, in place of
00_00		18366
18487	5029	Feed Regulator with 1953, in place of
20201	00-0	17742
18488	3759	Feed Regulator Post, in place of 17743
18489		" " Guide
	3759	" " Cap Screw
0.00		



FOR STITCHING LARGE BUTTONS UPON COATS, CLOAKS, OVER-COATS, ETC. MAKES CROSS STITCHES IN FOUR-HOLE BUTTONS AND CAN BE ADJUSTED FOR TWO-HOLE AND BAR BUTTONS. NEEDLE THROW \$ 7 TO Y TINCH. MAKES EIGHTEEN CROSS AND THREE TYING STITCHES.

# This Machine is the same as 69-5 with the following exceptions:

	PLATE	,		NAME	
18464	3764	Button	Clamp	(left) with 9311 and 17723	
 18465	3764	**	"	(right) with 9311 and 17723	
18466	3764	"	. 46.	Stop with two 17720	

		•
NO.	PLATE	NAME
63929		Button Clamp (universal) complete, for
		26 to 55 line buttons, Nos. 1180 <sub>J</sub> , 1181 <sub>J</sub> ,
		1182j, 1183j, 17717 to 17719, 18464 to
		18466, 39242, 39244 or 39246, 39245 or
		39247, 50237k, 63927 and two each 229s
		and 11751, in place of 17898, 17904 and
		63928
18405		Feed Cam with 17874 and two each 190D
2024,0		and 1192c, in place of 18395
39231	5005	Feed Cam Driving Worm with 1441c and
		1442c, in place of 18415
17997	5004	Feed Cam Driving Worm Wheel with
		453c, in place of 17797
18468	3764	Feed Plate, in place of 17800 and 17923
39312	5029	" Regulator with 1953, in place of 17742
18469	5029	" " Bracket with 690D, 39310
		and two 160p, in place of 18369
*39310		Feed Regulator Bracket Cap, in place of
		17732
39313	3759	Feed Regulator Swivel, in place of 17745
		, ,

### **MACHINE No. 69-16**

FOR TACKING MEN'S AND BOYS' BLUCHER SHOES. MAKES TACK  $\vec{s}_2$  TO  $\vec{t}_3$  Inch, consisting of eighteen stitches in two parallel lines, and three tying stitches, has long beak shuttle.

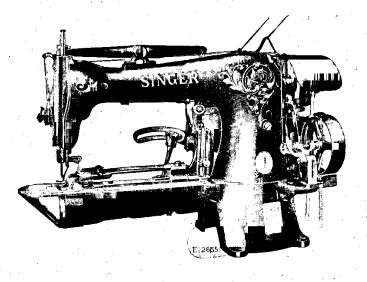
NO.	PLATE			N	AME
18473	5030	Arch	Clamp	Foot	(left)
18474	5030	"	.," <sup>*</sup>	"	" 18473 with 219K
		ane	1 18478		
18475	5030	Arch	Clamp	Foot	t (right)
18476	5030	"	"	"	". 18475 with 219K
		an	d 18479		
17958	3733	Arch	Clamp	Foo	t Lifter with 17866, in
		pla	ice of 17	708	
190:	D 3710	Arch	Clamp	Foo	t Lifter Screw
39307	5030	**	"	"	Lifting Stud
18477	5030	"	"	"	Plate
190.	3710	46	44	"	" Screw
2191	к 5030	"	"	"	Screw
18478		"	"	"	Shank (left) with 39307
8797					

No.	PLATE	NAME
18479		Arch Clamp Foot Shank (right) with 39307
18480	3739	" " Spring (heavy)
18481	3739	" " (light)
1229r	5021	" " Adjusting Screw
1547 <sub>J</sub>	5021	<i></i>
		Lock Nut
18482	5031	Arch Clamp Frame
14079	3731	" " Dowel Pin
. 181 p	5021	" " Screw
18483		Arch Clamp complete, Nos. 1654c, 18367,
		18474, 18476, 18477, 18482, 18484,
		18486, two each 181D, 1229F, 1547J,
		14079, 18481 and four 1903, in place of
		17898, 17904 and 63928
*55269		Cylinder, in place of 18352
18406		Feed Cam with two each 1192c, 17874 and
•		four 190p, in place of 18395
18484	5030	Feed Plate, in place of 17800 and 17923.
*18485	5012	" Carrier Bar, in place of 18445
18486		" " " 18485 with 810D,
		934D, 1195E, 1221c, 18390, 18488, 18489,
		55295, two 55300 and four 17806, in
		place of 18365
55295 -	5042	Feed Plate Carrier Bar Block
18487	5029	" Regulator with 1953, in place of
	200	17742
18488	3759	Feed Regulator Post, in place of 17743
. 18489	3759	" ". " Guide
810r	3759	" " Cap Screw
17807	5042	Knife (needle thread) in place of 18389
55317		" Holder 17825 with 1198c, 17807,
		17808 and 17829, in place of 55296
6023	5028	Oscillating Shaft, in place of 18385
2073	3702	Shuttle Bobbin, in place of 2996
2211	3702	" Retaining Spring
2212	3702	" " Rivet
*39295		" Body with 398E, 2082, 2084, 2211
	•	and two 2212
*2075		Shuttle Cover
*44001	<del></del>	"      "      2075 with 112р, 466н, 2078,
		2080, 2086 and 2090
2076	3702	Shuttle Cover Hinge Pin
2078	3702	" Delivery Eye Thread Guard
2080	3702	Tives .
2082	3702	" Main Spring
	z 3702	" " Screw
2084	3702	" " Steady Pin

NO.	PLATE			NAM	
466 <b>n</b>	3702	Shuttle	Tension	Regula	ting Screw
2086	3702	"	46		
2090	3702	"	"	"	Plate
112 D	3702	46		**	Screw
39296	3702	Shuttle	complet	e, Nos.	2073, 2076, 39295
					f 21561
39487	370 <b>2</b>				o 457c, in place of
457c	3702	Shuttle	Driver 8	Set Scre	w
55270		"			place of 18411
55271	5032	**			place of 18429
55272	5032	Shuttle			Nos. 55270, 55271
					and 18413, in place.
198p	5021				place of 171
*63749					in place of 55302
39204	5028	"	"		3749 with 446c, in
		place	of 18392		
3072	5028				er with 1819, in
76c	5038				Hinge Screw, in
1819	5038				Roller and Stud,
55318					ith 1698c, 17828,
					place of 55301
		50010	v. cárrer oc	,,, 111	place of 55501

FOR STITCHING TWO OR FOUR-HOLE GROOVED BUTTONS ON MEN'S AND BOYS' CLOTHING. MAKES TWO SEPARATE BARS IN FOUR-HOLE BUTTONS; NO CROSS STITCHES BETWEEN THE BARS. AFTER THE FIRST BAR IS COMPLETED AND THE THREAD CUT, THE CLAMP AUTOMATICALLY BRINGS THE BUTTON INTO POSITION FOR THE SECOND BAR. MAKES EIGHTEEN STITCHES, INCLUDING THREE TYING STITCHES, TO EACH BAR.

NO.	PLATE	NAME
55308		Feed Cam with two each 1192c, 17874 and
		four 190p, in place of 18395
39211	5005	Feed Cam Driving Worm with 1441c and
_		1442c, in place of 18415
39212	5002	Feed Cam Driving Worm Wheel with
		453c, in place of 17797




FOR STITCHING TWO OR FOUR-HOLE GROOVED BUTTONS ON MEN'S AND BOYS' CLOTHING. MAKES TWO SEPARATE BARS IN FOUR-HOLE BUTTONS; NO CROSS STITCHES BETWEEN THE BARS. AFTER THE FIRST BAR IS COMPLETED AND THE THREAD CUT, THE CLAMP AUTOMATICALLY BRINGS THE BUTTON INTO POSITION FOR THE SECOND BAR. MAKES NINE STITCHES, INCLUDING THREE TYING STITCHES, TO EACH BAR.

# This Machine is the same as 69-5 with the following exceptions:

NO.	PLATE	NAME .
55309		Feed Cam with two 1192c, four 17874 and
,1 N	:	eight 190p, in place of 18395
39211	5005	Feed Cam Driving Worm with 1441c and
		1442c, in place of 18415
39212	5002	Feed Cam Driving Worm Wheel with
		453c, in place of 17797

# LIST OF PARTS COMPLETE FOR



### MACHINE No. 69-19

FOR SHOE TACKING. MAKES TACK UP TO 3/8 INCH LONG, CON-SISTING OF TWO STAY, NINE LONG AND SEVEN CROSS STITCHES. HAS LONG BEAK SHUTTLE; OTHERWISE SAME AS 69-12 MACHINE.

									٠.
NO.	PLATE				NAM	Œ		•	
*18439		Arm	with	4449	178	44 ar	d tw	o 164	E
4389	5042	"	Dow	el Pir	1				·
4448	3722	"	Oil 7	Tube :	for i	nterm	ediat	e bea	aring,.
880E	3724	"	Scre	w				. <b></b>	
17702	5000	"							
17703	5001	"	46						
50333c	5042	"		. (	٠ _	` "	Adi	isting	Screw
1520e	3724	44	"		٤.	"		"	"
		$N_1$	at					<i>.</i>	
*4449									
18498	5033	Belt	Cove	r					
39290	5001	"	"						17741
184E	5021	"	" "		"				
17741	5008	"	46		"				

NO. PLATE	NAME
217 д 3731	Belt Cover Screw
39222 5001	" Shifter
39223 5008	" " Clamp
1255p 5021	" " Screw
63811 7205	Clamp Arm (lower) with two 17992
17992 3740	" " Hook
63812 7205	" " (upper)
39333 3761	" " Bracket
39336 3761	Clamp Arm Bracket (adjustable) com-
	plete, Nos. 129j, 1178j, 1300p, 1654c,
1.	39333 to 39335 and 50048J
129ј 3761	Clamp Arm Bracket Adjusting Screw
39334 3761	" " Hinge Block
1300p 3761	" " " " Screw
50048j 3761	" " Screw (eccen-
	trie)
1654c 3761	Clamp Arm Bracket Hinge Screw Nut
17958 3733	" " Lifter with 17866
190р 3710	" " Screw
9330 3740	" " Pin
1178л 3761	" " Screw
39335 3761	" " Plate
18490	Clamp complete, Nos. 1654c, 9330, 18365,
	18367, 39304, 39336, 63811 and 63812
4292 5002	Crank Connecting Rod with 4349 and two
	158E
*4349	Crank Connecting Rod Cap
158E 3724	" " " Screw
375c 3724	" " Hinge Screw
1518E 3718	" " " Nut.
*55269 ——	Cylinder
18388 5008	" Block
1300р 3748	" " Screw
18427  5001	" End Cover with 18428, 18444 and
. •	three 4604
18428 5008	Cylinder End Cover Bracket
18444 5008	" " " Hinge Pin
4604 5008	" " " Rivet
18379 5008	" " " Spring
217д 3731	" " " Screw
17724 5001	Face Plate
*63736 ——	" 17724 With 2105
17725 ——	Face Plate complete, Nos. 448c, 600c,
•	1560c, 2103, 2107, 2124, 2127, 63736
•	and two each 233p and 2102
164 р 3724	Face Plate Screw
2107 3722	

NO. PLATE	NAME
233р 3722	Face Plate Thread Guard Screw
18353 5006	Feed Across Connection with 18354 and two 175E
*18354	Feed Across Connection Cap
175E 5021	" " Screw
18355 5008	" " Knuckle Joint
1184c <b>5008</b>	" " " Hinge Screw
18356 5006	" Regulator with 1952
1187 E 5008	Regulator with 1952
1676c 5008	
1076C 5008	" " " " Nut
17738 5008	
17700 F000	Washer
17739 5008	Feed Across Regulator Adjusting Stud Sleeve
18357 - 5008	Feed Across Regulator Hinge Stud
690p 3748	" " " Clamp-
	" " " " Clamping Screw
1952 - 5008	Feed Across Regulator Roller and Stud
18358 - 5002	" " Shaft
18359 5008	" " Collar with two 200r
200 <b>F</b> 5008	" " Set Screw
18421 5009	" " Crank (back) with 160E
	and 200c
18456 5016	Feed Across Shaft Crank (back) Ball Stud
200c 5008	
	Set Screw
160E 5008	Feed Across Shaft Crank (back) Clamping
	Screw
18362 5007	Feed Across Shaft Crank (front) with 160E
	and 18363
160 <b>E 500</b> 8	Feed Across Shaft Crank (front) Clamping
	Screw
18363 5007	Feed Across Shaft Crank (front) Stud
18364 5007	" " " " Slide
	" " " " Slide
17766 ——	Feed Cam with two each 1192c, 17874 and
	four 190D
39211 5005	Feed Cam Driving Worm with 1441c and
	1442c
1442c 5021	Feed Cam Driving Worm Position Screw
1441c 5021	" " Set Screw
39212 5002	" " Wheel with 453c
3012 3722	" " " " Din
453c 5007	" " " Set Screw
18384 5007	" Pin
1192c 3724	" Set Screw
18416 5004	"
- 5501	, MIGIO,

NO. PLATE			NAM	TIC.
18417 5004	Feed Car	n Shaft		et
1177р 3710	" "		"	Screw (back)
1193р 3724	"	"	"	" (front)
1653c 3724	66 66	"	Nut.	
39304 5014	" Pla	te		
*18445 5002	" "			
18365	" "		"	18445 with 934D.
	1195 г.	1221c.	17743.	18366, 18390, two
-				5
18366 5007	Feed Pla		ier Bar	Block
18367 5007	" "	- 44	. "	" Cover
1221c 5007	" "	"	44	" Screw
55300 5042		. "	"	" Steady Pin
17805 5007	44 41		46	Pivot Block
1194р 5007	** **		46	" "Screw
18390 5007	"		"	Plate
934р 5007	ee ' e	"	46	" Screw
1654c 5013	46 6	Nut.		
17806 5013	66 6	Posn		ad
1195E 5013	"			
17742 5006				953
18369 5006	"	" B	racket	with 690p, 17732
	and tv	vo 160d		
*17732	Feed Re	gulator	Bracke	et Cap
160 <sub>D</sub> 5008	44	"	. "	" Screw
8589 3722	"	"	"	Dowel Pin
$1177 \mathbf{E} \ 3710$	46	"	44	Screw
17744 5009	"	"	Hinge.	Stud
17743 5009	"	46	Post	
1953 5021	"	"	Roller	and Screw Stud
				7
1655c 5021	Feed Re	gulator .	Roller a	and Screw Stud Nut
14017 5015	"	"	"	
	Wash	e <b>r</b>		
1190c 5009	Feed Re	gulator	Stop S	crew
17745 5009	"	"	Swivel	
1191р 5009	**	"		b Screw
17807 5042	Knife (n	eedle th	read).	
17808 5015	" (s	huttle t	hread)	
18370 5000	" В	ar with	18373	and two 17822
18371 5015	. "" '	Cap.		
217p 3731	" "	ເ . ແ້ ເ	Screw.	
18372 5016	" .			with 17917
190р 3710	" "	•		Screw
7071 5008	. " ` '			" Washer
17915 5016	" "	•	"	Slide Block

NO.	PLATE		1	NAME		
17917		Knife 'Ba	ır Conn	ection i	Slide Bl	lock 17915
		with 1	7916			
17916	5016	Knife Ba	r Conn	ection S	lide Blo	ck Stud .
39297	5016	"	Drivir	ıg Levei	r with 19	Юр, 1420е,
		17919	and 392	98		
1382F	5016	Knife Ba				Screw
16810	5016	"		"		" Nut
39298	5016	"	- 46	. "	Lock	Stud
17919	5016	44 44	"	"	46	" Spring
1901	3710	" "	"	"	"	
		Screw.		<i>.</i>		
14201	€ 5016	Knife Ba	ır Drivi	ng Lev	er Lock	Stud Stop
18373	5015	Knife Ba	ır Rack	<i></i>		,
17822	5015	"	44	Rivet.		
39235	5006	" Ca		er Body	·	
39409		"		"		with 39460
39329	5029	Knife C	am Lev	er com	plete, l	Nos. 19793
		and 39	9409			
18470	5028					1177 р
8589	3722	• • • • • • • • • • • • • • • • • • • •		"	DOW	el Pin
670:	E 5021	"	" "	. "	Scre	w
50029	c 3759		"			
18471	3759		<i></i>	44		Bushing
*18472		"	** **	44	- 26	44
1177:	р 3710					w Bushing
1980	3759					Screw Stud
1654	c 5013					Screw Stud
393 <b>30</b>						80
39 <b>460</b>						with 1255p
1255	р 5021					
39331	3759		46 46			Washer
19793	~~~			44	~ toward	Pin
17825	5015					0 and two
55317						98c, 17807,
17826	0010					
7298	0.0-0	"	-6K			n
17827	0010	"	"	" ·St	tud	
17828	5015	"	"			cket with
		17827	<b></b>		• • • • • •	


NO. PLATE	NAME
50018F 5021	Knife Holder Pinion Stud Bracket Screw
1698c 5021	u , u u u u, u
	Nut
1198c 5015	Knife Screw
17829 5015	" Thread Holder
17830 5015	" " Position Pin
17831 5002	Needle Bar with 237F
39203 3718	" Connecting Link
377c 3718	" " " Hinge Screw
1518E 3718	" " " " " "
1910 9110	Nut
21629 3718	Nut
155c 3718	" " Set Serew
39350 5029	Thread Nipper Driving Lever
	(adjustable) with 39351 and two 335p
39351 3759	Needle Bar Thread Nipper Driving Lever
	Extension
335р 3759	Needle Bar Thread Nipper Driving Lever
· ·	Extension Screw
1196c 3721	Needle Bar Thread Nipper Driving Lever
*	Hinge Screw
<b>39352</b> 5029	Needle Bar Thread Nipper Driving Lever
	Spring
17834 3718	Needle Bar Thread Nipper Lever with
-	17835
17835 3718	Needle Bar Thread Nipper Lever Bushing
1200р 3718	" " " " Hinge
	Screw
39276 5009	Needle Bar Thread Nipper Lever Spring
1329 д 5009	a a a ; î a a a
	Screw
17837 5019	Needle Bar Thread Nipper Rod
17838 3718	" " " " Adjusting
	Stud
1651E 5021	Needle Bar Thread Nipper Rod Adjusting
	Stud Lock Nut
17839 3718	Needle Bar Thread Nipper Rod Arm with
,	196г
196г 3718	Needle Bar Thread Nipper Rod Arm Set
	Screw
17840 5001	Needle Bar Thread Nipper Rod Support
190р 3710	
1002 3.70	Screw
237F 3724	Needle Set Screw
6022 5001	Oscillating Rock Shaft (steel) with 4784
16806	Oscillating Rock Shaft complete, Nos.
10000	6022 and 56812
	UVZZ GHU UUCIZ

NO. PLATE	
3052 3711	Oscillating Rock Shaft Hinge Pin
56812	" " " " 3052
	with 1513j
1513ј 3724	Oscillating Rock Shaft Hinge Pin Nut
4784 5009	" " " Oil Pad
6023 <b>5028</b>	" Shaft
18386	" " Crank
	Oscillating Shaft Crank complete, Nos.
1000. 002.	237F, 1519E, 15171 and 18386
2049 5017	Oscillating Shaft Crank Pin
237F 5017	" " " O-4 O-1
15170 5017	
229p 5017	" " " Cap
229D 3017	
	Screw
12424 5017	Oscillating Shaft Crank Slide Block Cap Screw Washer
1035c 5017	Oscillating Shaft Crank Slide Block Screw
	Stud
1519E 5017	Oscillating Shaft Crank Slide Block Screw Stud Nut.
15171 5017	
10111 - 0011	plete, Nos. 229p, 1035c, 12424 and
	15170
0050 5000	
2058 5002	
17841 3718	" Collar with two 190F
196r 3718	bet bulew
17842 3718	Guide Dracket with 4550
453c 5007	Det Derew
17843 5006	Linuing Level
17844 5006	Bracket
164E 3724	
1201c 5021	
17845 <b>50</b> 19	
17846	
8414 5001	. " " Spring
17941 5003	
17848 5003	
2269 3722	
1202р 3724	
17942 5003	<u>-</u>
2022 3722	
17955	- Pulleys complete, Nos. 1202D, 1206C,
	17848, 17854, 17941 and 17942
2073 3702	
2211 3702	
2212 3702	2 " " Rivet

~ ~~	PLATE	
NO	PLATE	NAME
*39295		Shuttle Body with 398E, 2082, 2084, 2211
*0075		and two 2212
*2075		Shuttle Cover
*44001		2070 WICH 112D, 400H, 2078,
		2080, 2086 and 2090
2076	3702	Shuttle Cover Hinge Pin
2078	3702	" Delivery Eye Thread Guard
2080	3702	" " " " Rivet
2082	3702	" Main Spring
398E	3702	" " Screw
2084	3702	" " Steady Pin
466n	3702	" Tension Regulating Screw
2086	3702	" "Spring
2090	3702	" " Plate
112n	3702	" " Screw
39296	3702	Shuttle complete, Nos. 2073, 2076, 39295
00200	0102	and 44001
39487	3702	Shuttle Driver with two 457c
2049	3702	" " Pin
457c	3702	" Set Screw
55270		" Race Body
55271	5032	" " Ring
18413	5018	" " Spring
1289D	5018	" " Screw
55272	5032	Shuttle Race complete, Nos. 55270, 55271
		and two each 1289p and 18413
1985	5021	Shuttle Race Screw
17853	5003	Starting Lever
1262c		" " Hinge Screw
1662c		" " " Nut
17886	5019	" " Pitman
17854	3721	Tidilali
	3721	Stop Cam
17855		intertocking rod
18492	5028	" " " Case with 18443 and two 193r
*55285	<del></del> ,	Stop Cam Interlocking Rod Case 18492 with 1318p, 17855, 17863, 17864, 39222, 39223 and two 1255p
39346	5028	Stop Cam Interlocking Rod Case Bracket
*55304		Stop Cam Interlocking Rod Case Bracket
30001		complete, Nos. 1182E, 1196c, 1204E, 1254c, 1262c, 1508E, 1662c, 17853, 17859, 17861, 17862, 17872, 17873,
		39346, 55285 and two 898p
18493		Stop Cam Interlocking Rod Case Bracket 55304 with 39343, 39344 and two 1186p

NO.	PLATE	NAME
16532	3722	Stop Cam Interlocking Rod Case Bracket
10002	0.22	Dowel Pin
1049-	5021	Stop Cam Interlocking Rod Case Bracket
15451	1 3021	Screw
		Stop Cam Interlocking Rod Case Hinge
1204 B	3721	
		Screw
17859	5003	Stop Cam Interlocking Rod Case Socket
		Joint
8981	3721	Stop Cam Interlocking Rod Case Socket
0001	, 0.2.	Joint Cap Screw
39343	5028	Stop Cam Interlocking Rod Case Spring
39343	3020	(flat)
		Stop Cam Interlocking Rod Case Spring
4300	3759	Stop Cam Interlocking from Case Spring
		Adjusting Screw
1520:	Е 3759	Stop Cam Interlocking Rod Case Spring
		Adjusting Screw Nut
39344	3759	Stop Cam Interlocking Rod Case Spring
		Bracket with 430c and 1520E
1186	o 5021	Stop Cam Interlocking Rod Case Spring
1100	0022	Bracket Screw
17861	3721	Stop Cam Interlocking Rod Case Stop
17001	3121	Stud
	F001	Stop Cam Interlocking Rod Case Stop
1254	c 5021	Stop Cam Interlocking Itou Case Stop
		Stud Screw Bushing
1508	Е 5021	Stop Cam Interlocking Rod Case Stop
		Stud Screw Bushing Lock Nut
17862	3721	Stop Cam Interlocking Rod Case Stop
		Stud Spring
18443	5015	Stop Cam Interlocking Rod Case Wearing
		Block
109	F 5015	Stop Cam Interlocking Rod Case Wearing
190	£ 0010	Block Screw
		Stop Cam Interlocking Rod Spring
17863		
17864	3721	, Dobp
1318	D 3748	Delew
3012	3722	" " Pin
1206	c 3721	" " Screw
2102	3722	Tension Disc
	c 3722	" Regulating Thumb Nut
	c 3722	" Screw Stud
	3722 3c 3722	" " Set Screw
		" Spring
2103		" Thread Guard
2105		Till card crass control
*63749		Thread Take-up Cam
39204	1 5028	
3012	3722	
446	6c 3 <b>724</b>	" " Set Screw
		• •

# LIST OF PARTS COMPLETE



### **MACHINE No. 69-25**

FOR SEWING TWO-HOLE BUTTONS ON SHIRTS AFTER THEY ARE LAUNDERED. CENTRAL BOBBIN. MAKES ELEVEN CROSS AND THREE TYING STITCHES. CLEAR WORKING SPACE FROM NEEDLE TO BASE OF CLAMP, 17 INCHES.

N	ο. :	PLATE			NA	ME		
*18	495		Arm	and C	ylinder	(solid)	with 4449,	55217
18	496	5033						
18	497	5029	"				:)	
50	333c	5042	46	c <b>c</b> .	"	"	Adjusting	Screw
1	520E	3724	"	46 '	44	"	44.	44 ,
			N	ut				
*4	449		Arm	Shaft	Bushin	g (fron	t)	
18	498	5033	Belt	Cover				
39	290	5001	"	. "	Bracke	et with	184E and $1$	7741
	184E	5021	"	66	44	Screw	Stud	

•	
NO. PLATE	NAME
17741 5008	Belt Cover Bracket Stud
217р 3731	" Screw
39222 5001	" Shifter
39223 5008	" " Clamp
1255D $5021$	" " Screw
17706 3704	Button Clamp (left) with 17723
17707 3704	" (right) with 17723
18499 5034	" " Arm with 17720
18500 5034	" Head with two 641c
55201 5034	" " Plate
217р 3731	" " Screw
641c 5034	" Set Screw
55202	" " Support
55203 5034	" " 55202 with
	55204
217р 3731	Button Clamp Head Support Screw
55204 5034	" " Stud
1175л 3704	" " Hinge Screw
55276	" Lifting Lever with 910c
55206 5029	" " Bracket with
	1143c
146р 5021	Button Clamp Lifting Lever Bracket
	Screw
55207 5037	Button Clamp Lifting Lever Hinge Pin
910c 5021	" " " " " " "
	Set Screw
55277	Button Clamp Lifting Lever Spring
1143c 5021	" " " Set
	Screw
55209 5033	Button Clamp Shaft
55210 5035	" " Bracket with two 641c
181 р 5021	" " Screw
641c 5034	" " Set Screw
55211 5035	" " Shank with 1993
1993 5038	" " Roller and Stud
236к 5038	" Screw
17716 3705	" " Spreader
17717 3705	" " Lever
50237ĸ 3705	" " Hinge Screw
1180л 3705	" " Locking
	Thumb Screw
17718 3705	Button Clamp Spreader Lever Locking
20 0.00	Thumb Screw Washer
1182л 3705	Button Clamp Consolar Con-
39243 3748	Button Clamp Spreader Screw
217k 3731	Spring
17720 3705	" " " Screw " " Steady Pin
	··· Steady Pin

NO. PLATE	NAME
552 <b>12</b> 5034	Button Clamp Spring
17720 3705	" " Steady Pin
17722 3705	" " Stop with two 17720
1183р 3705	" " Screw
17723 3704	" " Stud
55213	Button Clamp (universal) complete, Nos.
	217к, 1180л, 1182л, 17706, 17707, 17716
	to 17718, 17722, 18499, 39243, 50237k,
	55211, 55212, two each 1175 <sub>J</sub> , 1183 <sub>J</sub>
	and three 236k
4292 5002	Crank Connecting Rod with 4349 and two
	158E
*4349	Crank Connecting Rod Cap.
158E 3724	" " Screw
375c 3724	" " Hinge Screw
1518E 3718	
55214 5036	" " " Nut.
1177p 3710	" " Screw
18427 5001	" End Cover with 18428, 18444 and
10421 5001	three 4604
18428 5008	Cylinder End Cover Bracket
18444 5008	
	Hinge Pin
	Rivet
18379 5008	Spring
217р 3731	Screw
55215 5033	Lower Cover
401p 5038	Screw
55273 5029	Face Plate
55274	Face Plate complete, Nos. 448c, 600c,
	1560c, 2103, 2105, 2107, 2124, 2127,
	55273 and two each 233p and 2102
164р 3724	Face Plate Screw
2107 3722	" " Thread Guard
233р 3722	" " Screw
55225	Feed Cam with two 1192c, three 17874
	and six 190p
18415 5007	Feed Cam Driving Worm with 1441c and
	1442c
1442c 5021	Feed Cam Driving Worm Position Screw
1441c 5021	" " Set Screw
17797 5004	" " Wheel with 453c
3012 3722	" " " Pin
453c 5007	" " " Set Screw
18384 5007	See Selen
1192c 3724	" " Pin " Set Screw
55216 5035	bet berew
*55217	Suart
-	" " " Flanged Bushing

50

17917

with 17916.....

17916 5016 Knife Bar Connection Slide Block Stud...

NO.	PLATE		ъ т		NAM		100		
39 <b>297</b>	5016	Knite	Bar I	JY1V1I	ig Lev	er with	1190	<b>д, 1420</b> е	,
		179	ly and	1 3929	98	• • • • • •	• • • •	• • • • • •	•
1382г		Knife	Bar I	)rıvır	ıg Lev	er Hir	ige S	crew	
	5016			"	. "	• •	·	" Nu	t
39298		. "	"		41	Loc	k St	" Nu tud "Spring	
17919		**	"	"		: "			g
190 D	3710	"	"						
		Scre	w						
1420E	5016	Knife	Bar I	Drivir	ig Le	ver Lo	k S	tud Stor	0
18373	5015	Knife	Bar F	Rack.	. <b></b> .				
17822	5015	44	"	"	Rivet		<i>.</i>		
39235	5006	46	Cam	Lever	Bod	v			
39409		"	"	"	"	3923	5 wi	th 39460	'n
39329	5029	Knife	Cam					s. 19793	
000_0	0.00	and	39409	)		<b>_p</b>	-10		•
18470	5028	Knife	Cam	Leve	Brac	ket wi	t.h 1	177р	•
8589		"	"	"				Pin	-
0000	5021	"	"	"	"	So	POW		•
50029c			"	"				· • • • • • • · ·	
18471	3759	"	"	"		ge Dere	w	ushing	
18472	0108		• "	"	"	"		usning	5
10412		104	71	L 200					٠,
1177p	9710								
11770	3/10	Nine	Cam	Leve	:r mi	ige Sci	rew	Bushing	5
1000	9750	Clar	nping	ocre	W				
1980	3759							ew Stud	
1051	5010								
1654c	5013							ew Stud	
		Nut			· · · · ·				
39330	3759	Knife	Cam .	Lever	Slide	with :	1980	بتنبيا	
39460			"	"	"	39330	wit	h 12551	)
		and	39331			·			
1255 b		Knife (	Cam I	Lever	Slide	Screw			
39331	3759	"		"	"	. "	Wa	sher	
19793	5015	"	"	"	"	Stead	y Pi	n	
17825	5015	" ]	Holde	r wit	h 178	26, 178	330	and two	
*55296		Knife	Holde	er 17	825 v	vith 1	198c	, 17808,	٠
		1782	9 and	1838	9				
17826	5015	Knife 3	Holde	r Pin	ion				
7298	5015	"	"		רו א	owel P	in	·····	.3
17827	5015	· .	"	66	: Q4	ud	ш		
17828	5015	"	"		ىد. د	uu "R…	oket	with	
-1020	9010	1799				Dra	cket		
50018F	5001	1702	TT-1 1						
1698c	~~~	Knife .	Holde	r Pin	ion S	tud Br	acke	et Screw	
1098G	5021			**					
		Nut		• • • • •	• • • •		·		

52

	1
NO. PLATE	NAME
1513ј 3724	Oscillating Rock Shaft Hinge Pin Nut
4784 5009	" " " Oil Pad
552 <b>44 5033</b>	" Shaft
55245	" " Crank
55246 <b>5036</b>	Oscillating Shaft Crank complete, Nos.
	1519E, 15171, 55245 and two 1253c
1253c 5038	Oscillating Shaft Crank Set Screw
15170 5017	" " Slide Block
229р 5017	" " " Cap
	Screw
12424 5017	Oscillating Shaft Crank Slide Block Cap
	Screw Washer
1035c 5017	Oscillating Shaft Crank Slide Block Screw
	Stud
1519E 5017	Oscillating Shaft Crank Slide Block Screw
	Stud Nut
15171 <b>5017</b>	Oscillating Shaft Crank Slide Block com-
	plete, Nos. 229p, 1035c, 12424 and
	15170
17941 5003	Pulley (loose) 21/8 in. diam
17848 5003	" " Bushing
2269 3722	" " Position Pin
1202p 3724	" Cap Screw
17942 5003	" (tight) 21/8 in. diam., with 2269
2022 3722	" Pin
17955 —	Pulleys complete, Nos. 1202p, 1206c,
	17848, 17854, 17941 and 17942
2996 5017	Shuttle Bobbin
15140 5017	" Case Latch
2973 5017	" " " Lever
2974 5017	" " " Fulcrum
	Pin
2975 5017	Shuttle Bobbin Case Latch Spring
592E 5017	" " Stop Screw
15141	" " Hinge, Nos. 2973,
	2974 and 15140
15027 "5017	Shuttle Bobbin Case Position Finger
2523 5017	" " " Rivet
15277 5017	Shuttle Bobbin Case complete, Nos. 591r,
10211 0011	592 E, 2523, 2975, 15027, 15141 and
	15278
21562 5017	
591F 5017	Shuttle Body
15278 5017	Tension Megulating Strew
21561 5017	ispring
21001 0017	Shuttle, 1 11 in. diam., Nos. 2996, 15277
*2542	and 21562
2012	Shuttle Driver

NO.	PLATE	NAME
2441	5017	Shuttle Driver 2542 with two 462c
2049	5017	" " Pin
462c	5017	" Set Screw
18411		" Race Body
21623	5018	" " Cap
662 n	5018	" " Screw
2523	5018	" " Steady Pin
18429	5018	" " Ring
18413	5018	" " Spring
1289n	5018	" " " Screw
18430	5018	Shuttle Race (flexible) complete, Nos.
		662p, 2523, 18411, 18429, 21623 and
		two each 1289p and 18413
171n	5018	Shuttle Race Screw
17853	5003	Starting Lever
1262c		" " Hinge Screw
1662c		" " " Nut
17854	3721	Stop Cam
17855	3721	" " Interlocking Rod
18492	5028	" " Case with
10102	0026	18443 and two 193r
*55285		Stop Cam Interlocking Rod Case 18492
00200		with 1318p, 17855, 17863, 17864, 39222,
		39223 and two 1255D
00044	*000	
39346	5028	Stop Cam Interlocking Rod Case Bracket
55247		Stop Cam Interlocking Rod Case Bracket
		complete, Nos. 181E, 357c, 1182E, 1196c,
		1204Е, 1254с, 1262с, 1508Е, 1650с,
		1662c, 17853, 17859, 17861, 17862,
		17872, 17873, 39346, 55248, 55285 and
		two 898p
16532	. 3722	Stop Cam Interlocking Rod Case Bracket
		Dowel Pin
1343 E	5021	Stop Cam Interlocking Rod Case Bracket
		Screw
1204E	3721	Stop Cam Interlocking Rod Case Hinge
		Screw
17859	5003	Stop Cam Interlocking Rod Case Socket
		Joint
8981	3721	Stop Cam Interlocking Rod Case Socket
		Joint Cap Screw
55248	5035	Stop Cam Interlocking Rod Case Spring
		(flat)
357c	5038	Stop Cam Interlocking Rod Case Spring
	,	Adjusting Screw
1650c	5038	Stop Cam Interlocking Rod Case Spring
		Adjusting Screw Nut

NO. PLATE	NAME
181p 5021	Stop Cam Interlocking Rod Case Spring
1810 3021	Screw
17861 3721	Stop Cam Interlocking Rod Case Stop
17001 0121	Stud
1254c 5021	Stop Cam Interlocking Rod Case Stop
	Stud Screw Bushing
1508E 5021	Stop Cam Interlocking Rod Case Stop
	Stud Screw Bushing Lock Nut
17862 3721	Stop Cam Interlocking Rod Case Stop
1.002 0.22	Stud Spring
18443 5015	Stop Cam Interlocking Rod Case Wearing
10110 0010	Block
193г 5015	Stop Cam Interlocking Rod Case Wearing
1001 0010	Block Screw
17863 3721	Stop Cam Interlocking Rod Spring
17864 3721	
1318p 3748	" " " Stop
3012 3722	ociew
1206c 3721	* *************************************
2102 3722	" " Screw
1560c 3722	Tension Disc.
55249 5036	regulating Thumb Nut
	Deleasing Lever with 17655
	Dusning,
102ъ 5036	Connecting serew
1200р 5036	ringe Screw
600c 3722	ocrew orud
448c 3722	Set Screw
2103 3722	opring
2105 3722	Inread Guard
17748 3722	Thread Eyelet (top of arm)
*55302	Take-up Cam
18392 5003	55302 With 446C
3012 3722	, F.III
446c 3724	Set Screw
18393 5002	" Lever with 1822
79c 5021	Hinge Screw
1822 5021	Roner and Stud
2124 3722	Spring
2127 3722	" " Regulator Plate
233р 3722	· · · · · · · · · · · · · · · · · · ·
	Adjusting Screw
55250 5037	Thread Wiper Body
1175р 5037	" " Hinge Screw
55251 5037	" " Arm with 17866
17866 3710	" " " Pin
1484F 5037	" " " Screw
55252 50 <b>37</b>	" " Support

No.	PLATE	NAME
55253	5037	Thread Wiper Body Support Bracket with
		55252
914F	5036	Thread Wiper Body Support Bracket
	•	Screw
39455	5037	Thread Wiper Body Wire
229 n	5037	" " Screw
17869	3710	" " " Washer
18381	5020	Throat Plate with 17871 and two 1208D,
		for flat buttons
*55301		Throat Plate 18381 with 1698c, 17828,
		50018r and 55296
17871	5020	Throat Plate Needle Hole Bushing
1208n	5020	" " " " Screw
691F	5015	" " Screw
17872	3721	Trip Lever
1196c	3721	" " Hinge Screw
17873	3721	" " Spring
1182E	3705	" " Screw
17874	5009	Tripping Point
190n	3710	" " Screw

### **CLAMPS**

### **BUTTON CLAMPS (End Opening)**

### FOR 69-5 AND 69-6 MACHINES

NO.	PLATE			NAME				
17926	3706	Button	Clamp	with 1	220E	and	17928	8
17927	3706	"	"	Arm v				
63788	7205	"	"					
17928	3706	**	"	Positi				
17712	3710	"	"	Pressu				
17714	3704	"	"	"			luide :	
1220 E	3706	"	"	Screw	Stuc	I		
17929	3706	44	46	Spring	z, for	flat	butto	ns
17930	3706	"	44	"	"		d back	
	•	tons.						
1208J	5020	Button	Clamp	Spring	Sere	w		e
1656л	3706	"	" 1	Thur	nb N	ut		
17931		Button	Clamp					
		Nos.	17926,	17929	or	1793	0 and	two
			г					
17932		Button	Clamp lete, N					

### BUTTON CLAMP (End Opening)

FOR 69-25 MACHINE

NO.	PLATE			NAME	
17926	3706	Button	Clamp	with 13	220E and 17928
17928	3706	₹, "	44	Positio	on Stud
1220 <b>1</b>	3706	"	"	Screw	Stud
55255	5035	"	46	Shank	with 1993
1993	5038	"	"	"	Roller and Stud
55256	5037	"	"	Spring	Ç
12 <b>08</b> J	5020	. "	,66	44	Screw
1656J	3706	"	"	Thum	b Nut
552 <b>57</b>	<del></del>	Button	Clamp	(end	opening) complete,
		Nos.	1208л,	1656л	17926, 55255 and
		55256	3 <b></b> .		

### **BUTTON CLAMP (Side Opening)**

FOR 69-5 AND 69-6 MACHINES

NO. PLATE			NAME
1793 <b>3 3707</b>	Button	Clamp	with 1220E and 17928
17927 3706	".	44	Arm with 17714 and 63788
63788 7205	44	44	" Hook
17928 3706	44	. "	Position Stud
17712 3710	"	"	Pressure Spring
17714 3704		"	" Guide Block
1220E 3706	46	**	Screw Stud
17934 3707	- 44	. "	Spring, for flat buttons
17935 3707	· "	"	" " stud back but-
	tons.		
1208л 5020			Spring Screw
1656ј 3706	. "	"	Thumb Nut
17936	Button	Clamp	o (side opening) complete,
	Nos.	17933,	17934 or 17935 and two
	1208j	r	
17937			o (side opening) with Arm los. 1656J, 17927 and 17936

### **CLAMP FOR HOOKS AND EYES**

FOR 69-5 AND 69-6 MACHINES

NO.	PLATE	NAME	
17906	3709	Clamp (left) with 23219	
17907	3709	" (right)	
17908	3709	" Arm with 17714 and 63788	
63788	7205	" " Hook	•

•	No. of the second secon	
NO. PLATE	NAME	
1175ј 3704	Clamp Hinge Screw	
17911 3709	" Hook Stop	•
1208j 5020	" Screw	
17712 3710	" Pressure Spring	•
17714 3704	" " Guide Block	•
1219 <sub>J</sub> 3709	" Spreader Stud	•
1657 <sub>J</sub> 3709	" " " Thumb Nut	
17718 3705	" " " " Washe	
17909 3709	" " Spring	
1182л 3705	" " Screw	•
17910 3709	" Spring	
1208j 5020	" Screw	•
23219 3709	" " Steady Pin	
17912	Clamp complete, for hooks and eyes, Nos	
	1182 <sub>J</sub> , 1219 <sub>J</sub> , 1657 <sub>J</sub> , 17718, 17906 t	
	17911 and two each 1175 <sub>J</sub> and 1208 <sub>J</sub>	

#### CLAMP FOR TYING FRENCH KNOTS

### FOR 69-5 MACHINE

NO.	PLATE		N	AME	
17946	3729	Clamp	with 1794	8	
17947	3729	"	Arm with	1771	4 and 63788
63788	7205	"			
17948	3729	_ "	Hinge Stu	ıd	
17949	3729	"	" "	Pin	
1263 <sub>J</sub>	3729	"			nb Screw
17950	3729	"	"	"	"Stop
		Brac	ket		
220л	3729	Clamp	Leveling	Th	umb Screw Stop
		Brac	ket Screw		····
17712	3710	Clamp	Pressure 8	Spring	, 
17714	3704	"	"	• "	Guide Block
17951	3729	**	Stretching		
1264ј	3729	44-	"	<b>"</b> "	Hinge Screw
17952	3729	"	"	"	Spring
220 <sub>J</sub>	3729	**	"	"	" Adjusting
		Scre	w		
578ĸ	3729				Spring Screw
17953					ying French knots.
					7946, 17947, 17949
		to 17	952, two 1	264j	and three 2201
17954	5014				
39205	5023	Guide	with 460c.		
460c	5021				
			~~~~ .		· · · · · · <i>· · · ·</i> · · · · · · · · ·

### ATTACHMENTS AND ACCESSORIES

NO. PL	ATE	NAME
55258 50		Button Tray with two wood screws 1 in.
00200		No. 10, for 69-25 Machine
18419 —		Cylinder Base Plate with two 453c, for
		18424
55259 -		Cylinder Base Plate with two 453c, for
-		55260
18420 50	005	Cylinder Base Plate Hinge Connection
18423 50	005	
		Hinge Pin
453c 5	005	Cylinder Base Plate Hinge Connection
		Hinge Pin Set Screw
18424 5	022	Cylinder Base Plate (hinged) complete,
		for all machines except 69-25, Nos.
		18419, two each 18420, 18423, three wood
		screws $1\frac{1}{4}$ in. No. 12 and four $134\text{D}$
55260 5	039	Cylinder Base Plate (hinged) complete
		for 69-25 Machine, Nos. 55259, two each
		134p, 18420, 18423 and four wood
		screws 1¼ in. No. 12
134р 5	005	Cylinder Base Plate Screw
41400 5	023	Machine Rest Pin (wood)
36565 4	079	Oiler (copper plated) with 36566
36566 4	079	" Spout, 9 in. long, with 120117
120117 5	023	" Washer (leather)
11831 5	023	Screw Driver (large)
26026 5	023	" (machine)
26485 5	023	" (shuttle tension)
10875 5	023	Wrench for 1518, 1520 and 1650
27662 5	6023	" " 1508
17905 5	023	" " 1178, 1654 and 1676
22003 - 8	023	" " 1651

# BOBBIN WINDERS BOBBIN WINDER

(SWINGING AUTOMATIC, LEFT HAND)

FOR 2996

FOR 69-5 TO 69-15, 69-17 AND 69-18 MACHINES

NO.	PLÁTE	NAME
41598	5041	Base with 27916 and two 28084
1186c	3781	" Screw
15072	5009	Bobbin Position Pin

	•
NO. PLATE	NAME
41715 5023	Bracket
129E 3761	" Screw
27916 3781	Brake (leather)
28084 3781	" Rivet
27321 5041	Frame
50356р 5042	" Hinge Screw
1620j 5042	" " Nut
41825 3781	" Spring
41600 5041	Pulley with 155c
155c 5038	" Set Screw
27538   5041	Spindle with 15072
27328 5041	Stop Latch
35p 3724	" " Hinge Screw
60769 3780	Tension Bracket
60770 3780	Tension Bracket complete, Nos. 419E,
	1562 <sub>J</sub> , 8422, 9780, 43808, 60769 and two
-	2455
9780  3781	Tension Bracket Position Stud
161 д 3724	" Screw
<b>24</b> 55 3781	" Disc
1562J $3722$	" Regulating Thumb Nut
$419E\ 5042$	" Screw Stud
43808 5042	" Spring
8422  3781	" Thread Guide
41604 5041	Bobbin Winder, Nos., 35p, 1620j, 27321,
	27328, 27538, 41598, 41600, 41825 and
	50356p
41716	Bobbin Winder (swinging automatic, left
	hand) complete, Nos. 161p, 41604,
	60770 and two 1186c

### **BOBBIN WINDER**

(SWINGING AUTOMATIC, LEFT HAND)

FOR 2073

FOR 69-16 AND 69-19 MACHINES

This Bobbin Winder is the same as No. 41716 with the following exceptions:

NO.	PLATE	NAME
27305	3781	Spindle, in place of 27538
		Stop Latch, in place of 27328
41713	3780	Bobbin Winder, Nos. 35p, 1620s, 27305,
		27321, 27326, 41598, 41600, 41825 and
		50356D, in place of 41604

#### **BOBBIN WINDER**

(SWINGING AUTOMATIC, LEFT HAND) FOR 2996 FOR 69-25 MACHINE

NO. PLATE	NAME
41598 5041	Base with 27916 and two 28084
1186c 5021	" Screw
15072 5009	Bobbin Position Pin
41599 5041	Bracket
1177p 5038	" Screw
27916 3781	Brake (leather)
28084 3781	" Rivet
27321 5041	Frame
50356D 5042	" Hinge Screw
1620л 5042	" " Nut
41825 3781	" Spring
41600 5041	Pulley with 155c
155c 5038	" Set Screw
27538   5041	Spindle with 15072
27328 5041	Stop Latch
35d 3724	" " Hinge Screw
41601 5041	Tension Bracket with 624c
41602 —	Tension Bracket complete, Nos. 5989,
	10145, 41601 and 41603
1186c 5021	Tension Bracket Screw
2455 3722	" Disc
1562 <sub>J</sub> $3722$	" Regulating Thumb Nut
418E 3722	" Screw Stud
10141 3722	" Spring
10145 5016	" Thread Guide
5989	Tension complete, Nos. 418E, 1562J, 10141
	and two 2455
41569 5037	Thread Eyelet
41603 5041	" " Rod with 41509
624c 5038	Det Delew
41604 5041	Bobbin Winder, Nos. 35p, 1620j, 27321, 27328, 27538, 41598, 41600, 41825 and
	50356p
41605	Bobbin Winder (swinging automatic, left
41000	hand) complete, Nos. 41599, 41602,
-	41604, two 1177p and three 1186c
	21002, two 1111D and times 11000

### **PROTECTOR**

#### FOR ALL MACHINES EXCEPT 69-25

NO.	PLATE	NAME
39489	7008	Arm with 39490
160c	7009	" Clamping Screw
39490		Blade
39491	7008	Bracket with two each 426c and 448c
4260	7009	" Adjusting Screw
503511	7009	" Screw
39492	7009	Crank with 160c
39493	7009	" Bracket with 1120c and two 454c
4540	7009	" Set Screw
52598	7009	" Hinge Stud
1120c	7009	." " Set Screw
39494	7008	Rod
15261	7009	" Collar with 237F
237r	7009	" Set Screw
39495	7009	" Connection
176r	7009	" Screw
$1099_{\rm F}$	7009	" Screw Stud
39496	7008	" Sleeve
448c	7009	" " Set Screw
39497	7009	" Spring
15261	7009	" " Collar with 237F
237г	7009	" " Set Screw
63753		Protector (front of needle) Nos. 1099r,
		39489, 39491 to 39494, 39496, 39497,
		52598 and two 15261
39498		Protector (front of needle) complete, Nos.
•		39495, 63753 and two each 176p and
		50351b

## STAND FOR ELECTRIC MOTOR

NO.	PLATE			NAME			
46667	7219	Brace.		<i></i>			
748E	5042	44	Screw.				
46522	7219	Leg		. <i></i> .			
4881	7219	Motor	Treadle	e <i>.</i>			
46614	7219	44	44	Bracket	(left).		
1177E	3710	"	. "			Screw	
46615	7219	"	"	"	(right)		
1177E	3710	44	"	"	"	Screw.	
4879	5023	"	46	Chain C	onnecti	ng Link	· · .
4882	5023	"	"	Shaft			
4883	5023	"	"	Spring.			

NO.	PLATE			NAME	3
46616	7219	Motor T	readle	complete	e, Nos. 4879, 4881
					615
4881	7219	Starting	Tread	le	
	7219	"	"	Bracke	t (left)
11771	E 3710	"	"	. "	" Screw
46615		"	. "	` "	(right)
	£ 3710	44	46	"	" Screw
	5023	46	"	Chain C	Connecting Link
	5023	" "	"		
4883	5023	"	"	Spring	
	7219	Starting	Tread	dle com	olete, Nos. 4879,
		4881 t	o 4883	, 46614 a	nd 46615
46617	7219	Treadle	Suppor	rt	
46618		46	- 66	46617 w	ith two 46616 and
		four 1	177E.		
7801	E 5042	Treadle	Suppo	rt Bolt w	ith 1600E
1600	E 5042	"	".	"N	ut
25086	5023	Wrench.			
25 <b>2</b> 85		Stand (i	ron we	ork) com	plete, Nos. 25086,
		46618,	<b>4666</b>	7, two	each 780E, 46522
		and fo	ur 748	E	

### STARTING LEVER AND FOOT LIFTER PARTS

NO.	PLATE	NAME
17876	5022	Treadle with 443c, for 17884
4881	5040	" for 4885
39569		" Chain, 45 in. long, with 39575 and
		39576, for foot lifter, for 69-25 Machine
13351		Treadle Chain, 46 in. to 55 in. long, with
		56864 and 56865, for starting lever, for
		69-25 Machine
	NT.	OTE: When ordering No. 13351, give
	14	length required.
		iength required.
4879	5023	Treadle Chain Connecting Link for 4885
55266	5040	" Guide Bracket with two
		457c, for 55268
55262	5040	Treadle Chain Guide Bracket for 55265
55267	5040	" " Pulley for 55268
39571	5040	" " " " 55265
55263	5005	" " " Pin for 55268
457	c 5038	", " " Set Screw
		4 FE000

NO.	PLATE	NAME
1064n	5038	Treadle Chain Guide Pulley Screw for
		55265
39575	5037	Treadle Chain Hook (lower) for 39569
39576	5037	" " (upper) for 39569
56864	5042	" " (large) for 13351
56865	5042	" " (small) for 13351
55268	5040	Treadle Chain Guide complete, for foot
		lifter, for 69-25 Machine, Nos. 55266.
		two each 55263, 55267 and three wood
		screws 1¼ in. No. 14
55265	5040	Treadle Chain Guide complete, for start-
		ing lever, for 69-25 Machine, Nos. 55262
		and two each 1064p, 39571 and wood
		screws 1¼ in. No. 12 R. H. B.
17877	5000	Treadle Pitman Rod (lower)
17878	5000	" " (upper)
17879	5000	" " Clamp with two 161p
	3724	" " " Screw
17880	5000	Treadle Pitman complete for 17885, Nos.
•		17877 to 17879
17881	5005	Treadle Shaft for 17884
4882	5023	" " 4885
	5042	" Set Screw for 17876
17882	5005	" Spring for 17884
4883	5023	" " 4885
17883	5022	" Stand for 17884
4884	5040	" " 4885
17884	—	Treadle complete for 17885, Nos. 17876.
		17881 to 17883 and two wood screws
•		1 in. No. 10
4885	5040	Treadle complete for 69-25 Machine, Nos.
		4879, 4881 to 4884 and two wood screws
		1 in. No. 16
17885		Treadle and Pitman complete for all ma-
		chines except 69-25, Nos. 17880 and
		17884

### **TABLE BELT GUIDES**

### TABLE BELT GUIDE

FOR ALL MACHINES EXCEPT 69-25

NO. PLATE	NAME
39218  5022	Belt Guide with two 168E
168E 5021	" Set Screw
17892 5022	Bracket with two 153E

NO.	PLATE		4	NAME
17893	5022	Pulley		
39219	5022	. 44	Shaf	t (long) with 17896
39220	5022	ee .	"	(short) with 17896
17896	5005	- 46	"	Plug
1531	E 5021	"	"	Set Screw
39221				Guide complete, Nos. 17892, 220, two each 17893, 39218 and
				od screws $1\frac{1}{4}$ in. No. $12$

#### TABLE BELT GUIDE

FOR 69-25 MACHINE

NO. PLATE	NAME
23536 5039	NAME Belt Guide with two 168E
168E 5021	" " Set Screw
14229 5039	Bracket with 448c
23538 5039	Pulley
39708 5039	" Shaft with 858c
858c 5038	" Oil Hole Plug Screw
448c 5038	" Set Screw
39716 5039	Table Belt Guide (single, left) complete,
	Nos. 14229, 23536, 23538, 39708 and
	four wood screws 1¼ in. No. 12 R. H. B.
39709 5039	Table Belt Guide (single, right) complete,
**	Nos. 14229, 23536, 23538, 39708 and
	four wood screws 11/4 in. No. 12 R. H. B.

### THREAD UNWINDER

FOR TWO LARGE SPOOLS OR TWO LARGE CONES OF THREAD

NO.	PLATE		NAME
27623	2837	Spool	Pin
155c	5038	**	" Set Screw
41530	2837	. "	Rest
60455		"	" 41530 with 1149c and two 155c
41531	,——	46	" 60455 with two 27623
11490	5038	"	" Set Screw
27940	2837	46	Stand with 453c
41514	2837	44	Weight, 4 in. diam., with 41515
41515	5037	. "	" Centre Pin
27739	2837	Three	ad Cone (wood)
41631	2837	. 44	Guard with 208E and two 41569
41569	5037	- 44	" Eyelet

8797-3

NO.	PLATE				NAME		
41637	2837	Thread	Guard	Rod	(lower)		
41638	2837	` "	44	64	(upper)		
41639	2837	"	**	ü,	Coupling	with to	vo 456c
<b>456</b> c	5038	"	. "		ii `		rew
41640	· ——	Thread	Guard	Rod	comple	te, 30 iı	n. long,
		Nos.	41637 t	o 41	639		
<b>453</b> c	5038	Thread	Guard	Rod	Set Scr	ew	
208r	.5038	"	"	Scre	w		
41533	2837	Thread	Unwin	ider	complet	e, Nos.	27940,
-					1640, tw		
	•			•	$\mathbf{vood} \cdot \mathbf{scre}$		,

### **OBSOLETE PARTS**

NO.	PLATE	NAME
18460	5027	Arch Clamp Foot (left) with 17959, for 18462
18461	5027	Arch Clamp Foot (right) with 17959, for 18462
18462		Arch Clamp complete for 69-14 Machine, Nos. 1654c, 18367, 18433 to 18435, 18438, 18460, 18461, 18463, 39302, two each 1810, 1175j, 14079 and five 217j
*18351		Arm with 4449, 17844 and two 164E, for 69-5 Machine
2002	3722	Arm Dowel Pin
435c	3724	" Shaft Bushing (back) Adjusting Screw
23373	3741	Belt Cover
17940	5019	" Shifter
17705	5019	" for 17847 and 17849
39201	5019	« « · · · · · · · · · · · · · · · · · ·
117 <b>4</b> D	3724	" Screw for 17705 and 17940
$1255 {\rm p}$	5021	" " " 39201
39240	3747	Button Clamp Arm with 17714 and 63788, for 18467 and 39249
39249	3751	Button Clamp (universal) for 10 to 50 line thin buttons, for 69-5, 69-6, 69-17 and 69-18 Machines, Nos. 207 <sub>J</sub> , 1180 <sub>J</sub> , 1182 <sub>J</sub> , 7071, 17717, 17718, 39238 to 39240, 39242, 39243, 39244 or 39246, 39245 or 39247, 39248, 50237k and two each 229 <sub>J</sub> , 1175 <sub>J</sub> and 1183 <sub>J</sub> , use 63928
	12.1	e transfer and a second of the

	NO.	PLATE	NAME
	18467		Button Clamp (universal) complete, for
	· .	1	26 to 55 line buttons, for 69-15 Machine,
			Nos. 207 <sub>J</sub> , 1180 <sub>J</sub> , 1182 <sub>J</sub> , 7071, 17717,
			17718, 18464 to 18466, 39240, 39242,
			39243, 39244 or 39246, 39245 or 39247,
			50237κ and two each 2291, 11751 and
			1183 <sub>J</sub> , use 63929
	55205	5033	Button Clamp Lifting Lever with 910c, for
	00200	0000	69-25 Machine
	55208	5035	Button Clamp Lifting Lever Spring for
	00200	0000	69-25 Machine
	207.	5008	Button Clamp Spreader Spring Screw for
	4011	3000	18467 and 39249
	7071	2000	
	7071	5008	Button Clamp Spreader Spring Screw
	18001	F010	Washer for 18467 and 39249
	17991	5019	Clamp Arm (lower) with two 17992, for
		****	18446 and 18490
	17993		Clamp Arm (upper) for 18446 and 18490
	17994	3740	" "Bracket for 18446 and 18455,
	حججا		use 39336
/	∕1267¤	3740	Clamp Arm Bracket Screw for 18446 and
			18455
	18446		Clamp complete for 69-7 and 69-12 Ma-
			chines, Nos. 1267 D, 1654C, 9330, 17994,
			18365, 18367, 39304, 63811 and 63812,
			use 18490
	18455		Clamp complete for 69-13 Machine, Nos.
•			1267p, 1654c, 17994, 17999, 18365,
			18367 and 39258, use 18491
	18378	5024	Cylinder End Cover with 7569
	7569	5005	" " Hinge Pin
	1652p	5021	Feed Across Regulator Adjusting Stud
			Thumb Nut
	17796	5005	Feed Cam Driving Worm with 453c, for
			69-5, 69-6 and 69-8 to 69-11 Machines
	2117	3722	Feed Cam Driving Worm Pin
	1299c	5007	" " Position Screw.
	453c	5007	" " Set Screw
	17798	5024	" " Shaft
	17799	5024	" " " Bracket
	17975	5013	" Plate for 18436
	17998		" " " 18446
	18463		" " 18462
	17918		Knife Bar Driving Lever with 190p, 17817,
		5526	17919 and 17920, use 39297
	1201c	5021	Knife Bar Driving Lever Hinge Screw
	17817	5025	" " Lock Stud
	*1011	JU2J	Lock Stud

NO.	PLATE	NAME
17920	5025	Knife Bar Driving Lever Lock Stud Stop
		Pin
39237	5006	Knife Cam Lever complete, Nos. 1174D,
•		19793, 39235 and 39236, use 39329
18375	5006	Knife Cam Lever Bracket for 1197p
11971	3724	" " Hinge Screw
1964	5015	" " Roller and Stud
39236	5015	" " Slide with 1964, for
		39237, use 39460
11741	3724	Knife Cam Lever Slide Screw
5944	5015	" " " Steady Pin
17832	5001	Needle Bar Thread Nipper Driving Lever
17833	5001	u u u u u u
2.000	0002	Spring
17836	3718	Needle Bar Thread Nipper Lever Spring
1,000	0.10	for 337
3371	3718	Needle Bar Thread Nipper Lever Spring
0011	, 0110	Screw
17847	5024	Pulley (loose) 2½ in. diam
17849	5024	" (tight) 2½ in. diam., with 2269
15142	5024	Shuttle Bobbin Case complete for 21561,
10142	3021	Nos. 591E, 592E, 2523, 2975, 15027,
		15098 and 15141, use 15277
17850		Shuttle Driver with two 457c, for 69-16
		Machine, use 39487
15098	5027	Shuttle Tension Spring for 15142
18377	5025	" Race Ring
18412	5026	" " for 18414
18414	5026	Shuttle Race (flexible) complete for 18378,
·	•	Nos. 662D, 2523, 18411, 18412, 21623
		and two each 1289p and 18413
1203	c 3724	Starting Lever Hinge Screw
17887	5022	" " Treadle for 17890
17943	3741	" " with 196r and 443c,
		for 17945
17944	3741	Starting Lever Treadle Extension for
		17945
17888	5022	Starting Lever Treadle Extension with
		17889, for 17890
17889	3718	Starting Lever Treadle Extension Hook
		for 17888
160	Е 5008	Starting Lever Treadle Extension Screw
	F 3718	
17890		Starting Lever Treadle complete for 17891,
		Nos. 17881 to 17883, 17887, 17888 and
		two each 160E and wood screws 1 in.
		No. 10, use 17945
· .		110. 10) and 11010

		•
NO.	PLATE	NAME
17945		Starting Lever Treadle complete for 17891,
		Nos. 17881 to 17883, 17943, 17944 and
		two wood screws 1 in. No. 10
17891		Starting Lever Treadle and Pitman com-
	****	plete, Nos. 17880 and 17945
39202		Stop Cam Interlocking Rod Case
39224	5024	. 101 10120
18440	5003	WIUI
17857	5024	18443 and two 193r, for 18442 and 18458 Stop Cam Interlocking Rod Case Bracket
11001	JU24	for 18425
18441	5003	Stop Cam Interlocking Rod Case Bracket
		for 18442
39288	5003	Stop Cam Interlocking Rod Case Bracket for 18458
18425		Stop Cam Interlocking Rod Case Bracket
		complete for all machines except 69-8
		and 69-25, Nos. 1182E, 1196c, 1204E,
		1254c, 1262c, 1318p, 1508E, 1662c,
		17853, 17855, 17857, 17859 to 17864,
		17872, 17873, 18418, 39222 to 39224
		and two each 898D, 1255D and 1300D,
		use 18442
18442		Stop Cam Interlocking Rod Case Bracket
		complete for all machines except 69-8
		and 69-25, Nos. 1182E, 1196c, 1204E,
.*		1254c, 1262c, 1318p, 1508E, 1662c,
		17853, 17855, 17859 to 17864, 17872,
		17873, 18440, 18441, 39222, 39223 and
		two each 898p and 1255p
18458		Stop Cam Interlocking Rod Case Bracket
10100		complete for 69-8 Machine, Nos. 1182E,
•		1196c, 1204E, 1254c, 1262c, 1318b,
		1508E, 1662c, 17853, 17855, 17859 to
		17864, 17872, 17873, 18440, 39222,
		39223, 39288 and two each 898p and 1255p
18380	5019	Stop Cam Interlocking Rod Case Exten-
		sion for 1255
18418	5019	Stop Cam Interlocking Rod Case Exten-
		sion for 1300, for 18425
12551	b 5021	Stop Cam Interlocking Rod Case Exten-
1000	. 0640	sion Screw for 18380
1300	o 3748	Stop Cam Interlocking Rod Case Extension Serew for 18418
17860	3721	Stop Cam Interlocking Rod Case Spring

70	OBSOLETE	PARTS
----	----------	-------

NO.	PLATE	NAME
25350	3722	Table Belt Guide Pulley Cotter Pin for
		17897
17894	5022	Table Belt Guide Pulley Shaft (long) with
		two 17896, for 17897
17895	5022	Table Belt Guide Pulley Shaft (short) with
		two 17896, for 17897
11742	3710	Table Belt Guide Pulley Washer for 17897
17897		Table Belt Guide complete, Nos. 17892,
		17894, 17895, two each 11742, 17893,
		25350 and three wood screws 11/4 in.
		No. 12, use 39221
17748	3722	Thread Eyelet (top of arm)
55261	·	Treadle Chain Guide Bracket with two
	100	457c, for 55264
55264		Treadle Chain Guide complete, for foot
		lifter, for 69-25 Machine, Nos. 55261,
- AX		two each 39571, 55263 and three wood
		screws 1¼ in. No. 14, use 55268

# FOR MACHINES Nos. 69-5 to 69-19 and 69-25

## NUMERICAL LIST OF PARTS

	A Company of the Comp
NO. PLATE	NAME
35р 3724	Bobbin Winder Stop Latch Hinge Screw
	for 41604 and 41713
76c 5038	Thread Take-up Lever Hinge Screw for
	69-16 and 69-19 Machines
79c 5021	Thread Take-up Lever Hinge Screw for
, )	all machines except 69-16 and 69-19
86p 5009	Hand Stop Lever Hinge Screw for 69-8
	Machine
90л 3738	Clamp Arm (lower) Hinge Screw for 18452
90л 3738	" (upper) Hinge Screw for 18452
93r 5009	Hand Stop Lever Rod Connection Screw for 69-8 Machine
102р 5036	Tension Releasing Lever Connecting Screw
	for 69-25 Machine
112ъ 3702	Shuttle Tension Spring Screw for 44001
129E 3761	Bobbin Winder Bracket Screw for 41714
	and 41716
129ј 3761	Clamp Arm Bracket Adjusting Screw for
	39336
134р 5005	Cylinder Base Plate Screw for 18424 and
	55260
145E 5038	Field Regulator Bracket Screw for 69-25
	Machine
146p 5021	Button Clamp Lifting Lever Bracket
	Screw for 69-25 Machine
$153E\ 5021$	Table Belt Guide Pulley Shaft Set Screw
	for 17892
155c 5038	Bobbin Winder Pulley Set Screw for 41600
155c 3718	Needle Bar Connecting Stud Set Screw for 21629.
155c 5038	Thread Unwinder Spool Pin Set Screw for
	60455
158E 3724	Crank Connecting Rod Cap Screw for 4292
$160e\ 5008$	Feed Across Shaft Crank (back) Clamping
	Screw for 18360 and 18421
160 E 5008	Feed Across Shaft Crank (front) Clamping
	Screw for 18362
160ъ 5008	Feed Regulator Bracket Cap Screw for
	18369, 18469 and 55238
160c 7009	Protector Arm Clamping Screw for 39492
$160E\ 5008$	Starting Lever Treadle Extension Screw
101- 0-0:	for 17890, obsolete
161 в 3724	Bobbin Winder Tension Bracket Screw for
	41714 and 41716

NO. PLATE	NAM E
161 д 3724	Treadle Pitman Rod Clamp Screw for 17879
164р 3724	Face Plate Screw
164E 3724	Presser Bar Lifting Lever Bracket Screw
	for 18351, 18439 and 18457
168E 5021	Table Belt Guide Belt Guide Set Screw for 23536 and 39218
171р 5018	Shuttle Race Screw for all machines except 69-16 and 69-19
175E 5021	Feed Across Connection Cap Serew for 18353
175 д 5021	Needle Bar Connecting Stud Clamping Screw for 55275
176р 7009	Protector Rod Connection Screw for 39498
181p 3738	Arch Clamp Frame Screw for 18436,
	18453, 18462 and 18483
181p 5021	Button Clamp Shaft Bracket Screw for 69-25 Machine
181E 5021	Stop Cam Interlocking Rod Case Spring Screw for 55247
181л 3738	Clamp Arm (lower) Bracket Screw for 18452
184E 5021	Belt Cover Bracket Screw Stud for 39290
190p 3710	Arch Clamp Foot Lifter Screw for 69-8,
	69-9, 69-11, 69-14 and 69-16 Machines
190л 3710	Arch Clamp Foot Plate Screw for 18483
190 <sub>D</sub> 3710	Button Clamp Lifter Screw for 69-5, 69-6, 69-15, 69-17 and 69-18 Machines
190р 3710	Clamp Arm Lifter Screw for 69-7, 69-12, 69-13 and 69-19 Machines
190 <sub>D</sub> 3710	Clamp Arm (upper) Lifter Screw for 69-10
	Machine
190ъ 3710	Knife Bar Connection Screw
190р 3710	" " Driving Lever Lock Stud Spring Screw for 17918 and 39297
190ъ 3710	Needle Bar Thread Nipper Rod Support Screw
190р 3710	Tripping Point Screw for 17766, 18395 to 18399, 18401 to 18406, 55225, 55308 and 55309.
100- 50-5	
193г 5015	Stop Cam Interlocking Rod Case Wearing Block Screw for 18440 and 18492
196г 3718	Needle Bar Thread Nipper Rod Arm Set Screw for 17839
196 <sub>F</sub> 3718	Presser Bar Collar Set Screw for 17841
196r 3718	Starting Lever Treadle Extension Set
2002 0110	Screw for 17943, obsolete

•	
NO. PLATE	NAME
198 <sub>D</sub> 5021	Shuttle Race Screw for 69-16 and 69-19
	Machines
200c 5008	Feed Across Shaft Crank (back) Ball Stud
	Set Screw for 18360 and 18421
200r 5008	Feed Across Shaft Collar Set Screw for
	18359
217 <sub>J</sub> 3731	Arch Clamp Foot Plate Screw for 18436,
	18449, 18453 and 18462
217 <sub>J</sub> 3731	Arch Clamp Foot Spring Screw for 18436,
	18449 and 18462
217ј 3731	Arch Clamp Foot Spring Screw (lower) for
	18453
217р 3731	Belt Cover Screw
217р 3731	Button Clamp Head Plate Screw for 69-25 Machine
217р 3731	Button Clamp Head Support Screw for
	69-25 Machine
217к 3731	Button Clamp Spreader Spring Screw for
	55213
217D 3731	Cylinder End Cover Spring Screw
217 <sub>D</sub> 3731	Knife Bar Cap Screw
207 <sub>J</sub> 5008	Button Clamp Spreader Spring Screw for
	18467 and 39249, obsolete
208E 5038	Thread Unwinder Thread Guard Screw for 41631
219x 5030	Arch Clamp Foot Screw for 18474 and
	18476
220л 3729	Clamp Leveling Thumb Screw Stop
	Bracket Screw for 17953
220л 3729	Clamp Stretching Ring Spring Adjusting
*	Screw for 17953
229ј 5017	Button Clamp Spring Screw for 18467,
	39249, 63928 and 63929
$229_{D} 5017$	Oscillating Shaft Crank Slide Block Cap
	Screw for 15171
229р 5037	Thread Wiper Body Wire Screw for 69-25
	Machine
233р 3722	Face Plate Thread Guard Screw for 17725
	and 55274
233ъ 3722	Thread Take-up Spring Reglator Plate
*.	Adjusting Screw for 17725 and 55274
236л 3705	Button Clamp Spring Screw for 17898 and
* .	17904
236к 5038	Button Clamp Shank Screw for 55213
237г 3724	Needle Set Screw for 17831 and 55241
237г 5017	Oscillating Shaft Crank Set Screw for
	18387

NO. PLATE	NAME
237г 7009	Protector Rod Collar Set Screw for 15261
237F 7009	" Spring Collar Set Screw for
	15261
335p 3759	Needle Bar Thread Nipper Driving Lever
0002 0100	Extension Screw for 39350.
337р 3718	Needle Bar Thread Nipper Lever Spring
994D 94TO	Screw, obsolete
337р 3718	Thread Wiper Body Wire Screw for all
	machines except 69-25
357c 5038	Stop.Cam Interlocking Rod.Case Spring
	Adjusting Screw for 55247
375c 3724	Crank Connecting Rod Hinge Screw
377c 3718	Needle Bar Connecting Link Hinge Screw
398E 3702	Shuttle Main Spring Screw for 39295
401p 5038	Cylinder Lower Cover Screw for 69-25
1011 0000	Machine
418E 3722	Bobbin Winder Tension Screw Stud for
415E 3722	5989
419E 5042	Bobbin Winder Tension Screw Stud for
1101 0012	60770
426c 7009	Protector Bracket Adjusting Screw for 39491
430c 3759	Stop Cam Interlocking Rod Case Spring
1000 0.00	Adjusting Screw for 39344
435c 3724	Arm Shaft Bushing (back) Adjusting
4500 3124	Screw, obsolete
440 5040	Treadle Shaft Set Screw for 17876 and
443c 5042	17943
446c 3724	Thread Take-up Cam Set Screw for 18392
	and 39204
448c 3722	Tension Screw Stud Set Screw for 17725
1100 0	and 55274
448c 7009	Protector Rod Sleeve Set Screw for 39491
448c 5038	Table Belt Guide Pulley Shaft Set Screw
1100 0000	for 14229
453c 5007	Feed Cam Driving Worm Wheel Set Screw
1000 0001	for 17797, 17997 and 39212
453c 5007	Presser Bar Guide Bracket Set Screw for
400C 0001	17842
453c 5005	Cylinder Base Plate Hinge Connection
	Hinge Pin Set Screw for 18419 and 55259
453c 5007	Feed Cam Driving Worm Set Screw for
	17796, obsolete
453c 5038	Thread Unwinder Thread Guard Rod Set
	Screw for 27940
454c 7009	Protector Crank Bracket Set Screw for
	20403

NO. PLATE	NAME
456c 5038	Thread Unwinder Thread Guard Rod
	Coupling Set Screw for 41639
457c 5038	Treadle Chain Guide Pulley Pin Set Screw
	for 55261 and 55266
457c 3702	Shuttle Driver Set Screw for 17850 and
v 2	39487
460c 5021	Guide Set Screw for 39205
462c 5017	Shuttle Driver Set Screw for 2441
466н 3702	" Tension Regulating Screw for
	44001
578ĸ 3729	Clamp Stretching Ring Spring Screw for
*** ***	17953
591r 5017	Shuttle Tension Regulating Screw for
F00:- F017	15142 and 15277
592 E 5017	Shuttle Bobbin Case Latch Stop Screw for 15142 and 15277
600c 3722	Tension Screw Stud for 17725 and 55274
624c 5038	Bobbin Winder Thread Eyelet Rod Set
0240 0000	Screw for 41601
641c 5034	Button Clamp Head Set Screw for 18500
641c 5034	" Shaft Set Screw for 55210
	Thread Wiper Body Support Set Screw
0110 0001	for all machines except 69-25
662p 5036	Needle Bar Thread Nipper Lever Spring
	Screw for 69-25 Machine
662p 5018	Shuttle Race Cap Screw for 18414 and
	18430
$670E\ 5021$	Knife Cam Lever Bracket Screw
690р 3748	Feed Across Regulator Hinge Stud Clamp-
	ing Screw for 18369 and 18469
691F 5015	Throat Plate Screw
748E 5042	Brace Screw for 25285
757D 5036	Feed Plate Bushing Screw for 55218
780E 5042	Treadle Support Bolt with 1600E, for 25285
810р 3759	Feed Regulator Post Guide Cap Screw for 18486
858c 5038	Table Belt Guide Pulley Shaft-Oil Hole
	Plug Screw for 39708
880E 3724	Arm Screw for all machines except 69-25
898р 3721	Stop Cam Interlocking Rod Case Socket
17.	Joint Cap Screw for 18425, 18442,
	( 18458, 55247, 55304 and 55305
910c 5021	Button Clamp Lifting Lever Hinge Pin
	Set Screw for 55205 and 55276
914г 5036	
	55236

NO. PLATE	NAME
914F 5036	Thread Wiper Body Support Bracket Screw for 69-25 Machine
934р 5007	Feed Plate Carrier Bar Plate Screw for
394D 0001	18365, 18438, 18448, 18451 and 18486
957 <b>x</b> 3738	Clamp Spreader Lever Cap Screw for 18452
1019c 5009	Hand Stop Lever Rod Collar Set Screw for 21678
1035c 5017	Oscillating Shaft Crank Slide Block Screw Stud for 15171
1064р 5038	Treadle Chain Guide Pulley Screw for 55265
1099F 7009	Protector Rod Screw Stud for 63753
1120c 7009	" Crank Hinge Stud Set Screw for 39493
1143c 5021	Button Clamp Lifting Lever Spring Set
11450 5021	Screw for 55206
1149c 5038	Thread Unwinder Spool Rest Set Screw for 60455
1174ъ 3724	Belt Shifter Screw for 17705 and 17940, obsolete
1174ъ 3724	Knife Cam Lever Slide Screw for 39237, obsolete
1175ј 3704	Arch Clamp Foot Spring Connection Hinge Screw for 18436, 18449 and 18462
1175л 3704	Arch Clamp Foot Spring Screw (upper) for 18453
1175л 3704	Button Clamp Hinge Screw for 17898, 17904, 18467, 39249, 55213, 63928 and 63929
1175л 3704	Clamp Hinge Screw for 17912
1175 o 5037	Thread Wiper Body Hinge Screw for 69-25 Machine
1176ј 3704	Button Clamp Arm Hinge Plate Screw for 69-5, 69-6, 69-15, 69-17 and 69-18
	Machines
1177р 3710	Arch Clamp Frame Screw for 18449
1177р 5038	Bobbin Winder Bracket Screw for 41605
1177р 3710	Button Clamp Pressure Spring Bracket Screw for 69-5, 69-6, 69-15, 69-17 and 69-18 Machines
1177ъ 3710	Clamp Pressure Spring Bracket Screw for 18452
1177р 3710	Cylinder Block Screw for 69-25 Machine
1177р 3710	Feed Cam Shaft Bracket Screw (back) for all machines except 69-25
	. Tot an machines except 05-20

NO. PLATE	NAME
1177р 3710	Feed Cam Shaft Flanged Bushing Screw for 18495
1177E 3710	Feed Regulator Bracket Screw for all machines except 69-25
1177р 3710	Knife Cam Lever Hinge Screw Bushing Clamping Screw for 18470
1177E 3710	Motor Treadle Bracket (left) Screw for
1177E 3710	Motor Treadle Bracket (right) Screw for 46618
1177E 3710	Starting Treadle Bracket (left) Screw for 46618
1177E 3710	Starting Treadle Bracket (right) Screw for 46618
11781_3710	Button Clamp Pressure Spring Screw for 69-5, 69-6, 69-15, 69-17 and 69-18 Ma-
	chines
1178ј 3761	Clamp Arm Screw for 39336
1178ј 3710.	" Pressure Spring Screw for 18452 .
1180л 3705	Button Clamp Spreader Lever Locking Thumb Screw for 17898, 17904, 18467,
	39249, 55213, 63928 and 63929
1181J 3705	Button Clamp Spreader Spring Screw for 17898, 17904, 63928 and 63929
1182л 3705	Button Clamp Spreader Screw for 17898, 17904, 18467, 39249, 55213, 63928 and 63929
1182л 3705	Clamp Spreader Spring Screw for 17912
1182E 3705	Trip Lever Spring Screw for 18425, 18442, 18458, 55247, 55304 and 55305
1183л 3705	Button Clamp Stop Screw for 17898, 17904, 18467, 39249, 55213, 63928 and 63929
1184c 5008	Feed Across Knuckle Joint Hinge Screw for all machines except 69-25
1186c 3781	Bobbin Winder Base Screw for 41605, 41714 and 41716
1186c 5021	Bobbin Winder Tension Bracket Screw for 41605
1186ъ 5021	Stop Cam Interlocking Rod Case Spring- Bracket Screw for 18493 and 18494
1187 <b>E</b> 5008	Feed Across Regulator Adjusting Stud for all machines except 69-25
1190с 5009 1191р 5009	Feed Regulator Stop Screw " Thumb Screw

NO. PLATE 1192c 3724	NAME
1192C 5724	Feed Cam Set Screw for 17766, 18395 to 18399, 18401 to 18406, 55225, 55308 and
	55309
1193р 3724	Feed Cam Shaft Bracket Screw (front) for all machines except 69-25
1194p 5007	Feed Plate Carrier Bar Pivot Block Screw
1195E 5013	" Serew Stud for 18365, 18438,
11002 0010	18448, 18486 and 55236
1196c 3721	Needle Bar Thread Nipper Driving Lever Hinge Screw
1196c 3721	Trip Lever Hinge Screw for 18425, 18442, 18458, 55247, 55304 and 55305
1197р 3724	Knife Cam Lever Hinge Screw, obsolete
1198c 5015	" Serew for 55296 and 55317
1200д 3718	Needle Bar Thread Nipper Lever Hinge Screw
1200р 5036	Tension Releasing Lever Hinge Screw for 69-25 Machine
1201c. 5021	Presser Bar Lifting Lever Hinge Screw
	for all machines except 69-25
1201c 5021	Knife Bar Driving Lever Hinge Screw, obsolete
1202р 3724	Pulley (loose) Cap Screw for 17955
1203c 3724	Starting Lever Hinge Screw, obsolete
1204E 3721	Stop Cam Interlocking Rod Case Hinge Screw for 18425, 18442, 18458, 55247, 55304 and 55305
1206c 3721	Stop Cam Screw for 17955
1207р 3710	Thread Wiper Body Hinge Screw for all
•	machines except 69-25
1208л 5020	Button Clamp Spring Screw for 17931, 17936 and 55257
1208J 5020	Clamp Hook Stop Screw for 17912
1208j 5020	" Spring Screw for 17912
1208р 5020	Throat Plate Needle Hole Bushing Screw for 18381, 18382, 18454 and 55314
1219л 3709	Clamp Spreader Stud for 17912
1220E 3706	Button Clamp Screw Stud for 17926 and
	17933
1221c 5007	Feed Plate Carrier Bar Block Screw for 18365, 18438, 18448, 18451 and 18486
1229r 5021	Arch Clamp Foot Spring Adjusting Screw
-SMUT GUMI	for 18483
1253c 5038	Oscillating Shaft Crank Set Screw for 55246

NO.	PLATE	NAME
1254c	5021	Stop Cam Interlocking Rod Case Stop
		Stud Screw Bushing for 18425, 18442,
		18458, 55247, 55304 and 55305
1255D	5021	Belt Shifter Clamp Screw for 18425, 18442,
		18458 and 55285
1255 d		Knife Cam Lever Slide Screw for 39460
1255p		Belt Shifter Screw for 39201, obsolete
1255 D	5021	Stop Cam Interlocking Rod Case Extention Screw for 18380, obsolete
. <b>1262</b> c	5021	Starting Lever Hinge Screw for 18425, 18442, 18458, 55247, 55304 and 55305
1263ј	3729	Clamp Leveling Thumb Screw for 17953
1264л	3729	" Stretching Ring Hinge Screw for
		17953
1267 p	3740	Clamp Arm Bracket Screw for 18446 and
		18455, obsolete
1289p	5018	Shuttle Race Ring Spring Screw for 18414, 18430 and 55272
1299c	5007	Feed Cam Driving Worm Position Screw,
	*	obsolete
1300r	3761	Clamp Arm Bracket Hinge Block Screw for 39336
1300n	3748	Cylinder Block Screw for all machines
		except 69-25
1300r	3748	Stop Cam Interlocking Rod Case Exten-
		sion Screw for 18418 for 18425, obsolete
13181	3748	Stop Cam Interlocking Rod Stop Screw for 18425, 18442, 18458 and 55285
13291	5009	Needle Bar Thread Nipper Lever Spring
	v	Screw for all machines except 69-25
1343 E	5021	Stop Cam Interlocking Rod Case Bracket
		Screw
		Knife Bar Driving Lever Hinge Screw
14201	5016	" " Lock Stud Stop
		Screw for 39297
14410	5021	Feed Cam Driving Worm Set Screw for 18415, 39211 and 39231
14420	5021	Feed Cam Driving Worm Position Screw for 18415, 39211 and 39231
1404-	5037	Thread Wiper Body Arm Screw for 69-25
14041	9091	Machine
15081	5021	Stop Cam Interlocking Rod Case Stop
	100	Stud Screw Bushing Lock Nut for 18425,
,		18442, 18458, 55247, 55304 and 55305
1513л	3724	Oscillating Rock Shaft Hinge Pin Nut for 55278 and 56812
1510.	3718	Crank Connecting Rod Hinge Screw Nut
19191	9119	Orang Connecting food times octem for

NO. PLATE	NAME
1518E 3718	Needle Bar Connecting Link Hinge Screw Nut
1519E 5017	Oscillating Shaft Crank Slide Block Screw Stud Nut for 18387 and 55246
1520£ 3724	Arm Shaft Bushing (back) Adjusting Screw Nut
1520E 3759	Stop Cam Interlocking Rod Case Spring Adjusting Screw Nut for 39344
1547 J 5021	Arch Clamp Foot Spring Adjusting Screw Lock Nut for 18483
1560c 3722	Tension Regulating Thumb Nut for 17725 and 55274
1562ј 3722	BobbinWinderTension Regulating Thumb Nut for 5989 and 60770
1565 р 5009	Hand Stop Lever Rod Head for 69-8  Machine
1600E 5042 .	Treadle Support Bolt Nut for 780E
1620л 5042	Bobbin Winder Frame Hinge Screw Nut- for 41604 and 41713
1650c 5038	Stop Cam Interlocking Rod Case Spring Adjusting Screw Nut for 55247
1651E 5021	Needle Bar Thread Nipper Rod Adjusting Stud Lock Nut
1652ъ 5021	Feed Across Regulator Adjusting Stud Thumb Nut, obsolete
1653c 3724	Feed Cam Shaft Nut
1654c 5013	Clamp Arm Bracket Hinge Screw Nut for 39336
1654c 5013	Feed Plate Nut
1654c 5013	Knife Cam Lever Roller and Screw Stud Nut for 1980
1655c 5021	Feed Regulator Roller and Screw Stud Nut for 1953
1656л 3706	Button Clamp Thumb Nut for 17932, 17937 and 55257
16571 3709	Clamp Spreader Stud Thumb Nut for 17912
1662c 5021	Starting Lever Hinge Screw Nut for 18425, 18442, 18458, 55247, 55304 and 55305
1676c 5008	Feed Across Regulator Adjusting Stud Nut for all machines except 69-25
1681c 5016	Knife Bar Driving Lever Hinge Screw Nut
1698c 5021	" Holder Pinion Stud Bracket Screw
	Nut for 55301, 55306, 55310, 55315 and 55318
1819 5038	Thread Take-up Lever Roller and Stud-

NO.	PLATE	NAME
1822	5021	Thread Take-up Lever Roller and Stud
		for 18393
1952	5008	Feed Across Regulator Roller and Stud
*		for 18356
1953	5021	Feed Regulator Roller and Screw Stud
		with 1655c and 14017, for 17742, 18487
		and 39312
1964	5015	Knife Cam Lever Roller and Stud for
4.5		39236, obsolete
1980	3759	Knife Cam Lever Roller and Screw Stud
		with 1654c, for 39330
1993	5038	Button Clamp Shank Roller and Stud for
		55211 and 55255
2002	3722	Arm Dowel Pin, obsolete
	3722	Pulley (tight) Pin
<b>204</b> 9	,5017	Feed Plate Carrier Bar Block Steady Pin
•		for 55236
2049	5017	Oscillating Shaft Crank Pin for all ma-
		chines except 69-25
2049	5017	Shuttle Driver Pin
2058	5002	Presser Bar for all machines except 69-25
2073	3702	Shuttle Bobbin for 39296
*2075	. — .	" Cover for 44001
2076	3702	" " Hinge Pin for 39296
2078	3702	" Delivery Eye Thread Guard for
		44001
2080	3702	Shuttle Delivery Eye Thread Guard Rivet
		for 44001
2082	3702	Shuttle Main Spring for 39295
2084	3702	" " Steady Pin for 39295
2086	3702	" Tension Spring for 44001
2090	3702	" " Plate for 44001
2102	3722	Tension Disc for 17725 and 55274
2103	3722	" Spring for 17725 and 55274
2105	3722	" Thread Guard for 55274 and 63736
2107	3722	Face Plate Thread Guard for 17725 and
	. •	55274
2117	3722	Feed Cam Driving Worm Pin, obsolete
2124	3722	Thread Take-up Spring for 17725 and
		55274
2127	3722	Thread Take-up Spring Regulator Plate
		for 17725 and 55274
2211	3702	Shuttle Bobbin Retaining Spring for 39295
2212	3702	" " Rivet for
		39295
2269	3722	Pulley (loose) Bushing Position Pin for
		17849 and 17942

NO.	PLATE	NAME
2441	5017	Shuttle Driver 2542 with two 462c, for
2441	0011	all machines except 69-16 and 69-19
2455	3781	Bobbin Winder Tension Disc for 5989 and
2450	9101	60770
0.00	F01#	Shuttle Bobbin Case Position Finger Rivet
<b>2523</b> .	5017	for 15142 and 15277
		10f 10142 and 10277
2523	5018	Shuttle Race Cap Steady Pin for 18414
		and 18430
*2542		Shuttle Driver for 2441
2973	5017	" Bobbin Case Latch Lever for 15141
2974	5017	1 dictum
		Pin for 15141
2975	5017.	Shuttle Bobbin Case Latch Spring for
		15142 and 15277
2996	5017	Shuttle Bobbin for 21561
3012	3722	Feed Cam Driving Worm Wheel Pin
3012	. 3722	Stop Cam Pin
3012	3722	Thread Take-up Cam Pin
3052	. 3711	Oscillating Rock Shaft Hinge Pin for 56812
3072	5028	Thread Take-up Lever with 1819, for 69-16
		and 69-19 Machines
4292	5002	Crank Connecting Rod with 4349 and two
~		158E
*4349		Crank Connecting Rod Cap for 4292
4389	5042	Arm Dowel Pin for all machines except
		69-25
<b>#1448</b>	3722	Arm Oil Tube, for intermediate bearing,
<b>V</b>		for all machines except 69-25
*4449		Arm Shaft Bushing (front) for 18351,
		18439, 18457 and 18495
4604	5008	Cylinder End Cover Bracket Rivet for
1001	0000	18427
4784	5009	Oscillating Rock Shaft Oil Pad for 6022
4879		Motor Treadle Chain Connecting Link
1010	0020	for 46616
4879	5023	Starting Treadle Chain Connecting Link
4879	3023	for 46616
		Treadle Chain Connecting Link for 4885
4879		Treadle Cham Connecting Link for 4000
4881	7219	Motor Treadle for 46616
4881		Starting Treadle for 46616
<b>4881</b>		Treadle for 4885
4882		Motor Treadle Shaft for 46616
4882		Starting Treadle Shaft for 46616
4882		Treadle Shaft for 4885
4883		Motor Treadle Spring for 46616
4883		Starting Treadle Spring for 46616
4883	5023	Treadle Spring for 4885

NO.	PLATE	
4884	5040	Treadle Stand for 4885
4885	· 5040	Treadle complete for 69-25 Machine, Nos.
	1	4879, 4881 to 4884 and two wood screws
		1 in. No. 16
<b>5944</b>	5015	Knife Cam Lever Slide Steady Pin, obso-
		lete
5989	<del></del>	Bobbin Winder Tension complete for
		41602, Nos. 418E, 1562J, 10141 and two
		2455
6022	5001	Oscillating Rock Shaft (steel) with 4784.
		for 16806 and 55278
6023	5028	Oscillating Shaft for 69-16 and 69-19 Ma-
•		chines
6489	5001	Oscillating Rock Shaft Hinge Pin for 55278
7071	5008	Knife Bar Connection Screw Washer
7071	5008	Button Clamp Spreader Spring Screw
•		Washer for 18467 and 39249, obsolete
7298	5015	Knife Holder Pinion Dowel Pin for 17825
7401	3738	Clamp Arm (lower) Bracket Steady Pin
		for 18452
7569	5005	Cylinder End Cover Hinge Pin for 18378,
0414		obsolete
8414	5001	Presser Bar Spring for all machines ex-
8422	oroa :	cept 69-25 Bobbin Winder Tension Thread Guide
8422	3781	Bobbin Winder Tension Thread Guide
8575	5036	for 60770
0010	9090	Feed Regulator Bracket Dowel Pin for
8589	3722	69-25 Machine
0000	0122	Feed Regulator Bracket Dowel Pin for all machines except 69-25
8589	3722	Knife Cam Lever Bracket Dowel Pin
9311	3747	Button Clamp Spring Steady Pin for
	0111	18464, 18465, 39238 and 39239
9330	3740	Clamp Arm Pin for 18446 and 18490
9780	3781	Bobbin Winder Tension Bracket Position
	0.02	Stud for 60770
10141	3722	Bobbin Winder Tension Spring for 5989
10145	5016	" " Thread Guide for
		41602
10875	5023	Wrench for 1518, 1520 and 1650 (Attach-
		ments and Accessories)
11742	3710	Table Belt Guide Pulley Washer for 17897,
	v <sub>2</sub>	obsolete
11831	5023	Screw Driver, large (Attachments and
		Accessories)
12424	5017	Oscillating Shaft Crank Slide Block Can
		Screw Washer for 15171

NO.		PLATE	NAME
1335	1		Treadle Chain, 46 in. to 55 in. long, with
1000	ı		56864 and 56865, for starting lever, for
			69-25 Machine
1400	8	3737	Clamp Arm (upper) Bracket Hinge Pin
			for 18452
1401	7	5015	Feed Regulator Roller and Screw Stud
1101	•		Nut Washer for 1953
1407	'n	3731	Arch Clamp Frame Dowel Pin for 18436,
1407	y	9191	18449, 18453, 18462 and 18483
`	_	****	Table Belt Guide Bracket with 448c, for
1422	9	5039	
			39709 and 39716
1502	7	5017	Shuttle Bobbin Case Position Finger for
			15142 and 15277
1507	2	5009	Bobbin Winder Bobbin Position Pin for
200.	-		27538
1500		5027	Shuttle Tension Spring for 15142, obsolete
1509			" Bobbin Case Latch for 15141
1514	-	5017	
1514	1		Tinge to 101112
			and 15277, Nos. 2973, 2974 and 15140
1514	2	5027	Shuttle Bobbin Case complete for 21561,
· ·			Nos. 591F, 592E, 2523, 2975, 15027,
			15098 and 15141, obsolete, use 15277
1215	•^	5017	Oscillating Shaft Crank Slide Block for
1517	v	9014	15171
1517	71	5017	Oscillating Shaft Crank Slide Block com-
			plete for 18387 and 55246, Nos. 229D,
			1035c, 12424 and 15170
. 1526	11	7009	Protector Rod Collar with 237r, for 63753
1526		.7009	" " Spring Collar with 237F,
. 1920	)1	.1000	for 63753
1527	77	5017	Shuttle Bobbin Case complete for 21561,
			Nos. 591r, 592r, 2523, 2975, 15027,
			15141 and 15278
1527	78	5017	Shuttle Tension Spring for 15277
1653		3722	Stop Cam Interlocking Rod Case Bracket
1000	2	0.22	Dowel Pin
100			Oscillating Rock Shaft complete for 69-19
1680	UO		
			Machine, Nos. 6022 and 56812
1770		5000	Arm Shaft for all machines except 69-25
1770	03	5001	" Bushing (back) for all machines
			except 69-25
177	ሰዳ	5019	Belt Shifter for 17847 and 17849, obsolete
177			Button Clamp (left) with 17723, for 17898
177	w	3/04	and 55213
177	07	3704	
			17898 and 55213

NO. P	LATE	NAME
17708	3710	Button Clamp Lifter with 17866, for 69-5,
• "		69-6, 69-15, 69-17 and 69-18 Machines
17710	3704	Button Clamp Arm Hinge Plate for 69-5,
11.10		69-6, 69-15, 69-17 and 69-18 Machines
17711	3704	Button Clamp Arm Hook for 17901
	3710±	" " Pressure Spring for 17898,
1//12	9110	r resoure opring for 17000,
		17904, 17932 and 17937
17712	3710	Clamp Pressure Spring for 17912 and 17953
17713	3710.	Button Clamp Pressure Spring Bracket
		for 69-5, 69-6, 69-15, 69-17 and 69-18
		Machines
17713	3710	Clamp Pressure Spring Bracket for 18452
17714	3704	Button Clamp Pressure Spring Guide
		Block for 17901, 17927, 39240 and 63927
17714	3704	Clamp Pressure Spring Guide Block for
11114	0104	17908 and 17947
17710	0705	
17716	0700	Button Clamp Spreader for 17898, 17904
		and 55213
17717	3705	Button Clamp Spreader Lever for 17898,
		17904, 18467, 39249, 55213, 63928 and
. •		63929
17718	3705	Clamp Spreader Stud Thumb Nut Washer
		for 17912
17718	3705	Button Clamp Spreader Lever Locking
		Thumb Screw Washer for 17898, 17904,
		18467, 39249, 55213, 63928 and 63929
17719	9705	Button Clamp Spreader Spring for 17898,
11119	57 UO	17004 camp opreader opring for 17898,
18800	000 F	17904, 63928 and 63929
17720		Button Clamp Spring Steady Pin for 18499
17720	3705	" Spreader Steady Pin for
		17722, 17903, 18466 and 39248
17721	3705	Button Clamp Spring, for flat buttons, for
	٠.	17898
17722	3705	Button Clamp Stop with two 17720, for
- 1 · 1 · 1 · 1		17898 and 55213
17723	2704	Button Clamp Stud for 17706, 17707,
11120		17899, 17900, 18464, 18465, 39238 and
	. 3	
		39239
	5001	Face Plate for 63736
17725 -	<del></del> .	Face Plate complete for all machines ex-
	:	cept 69-25, Nos. 448c, 600c, 1560c,
		2103, 2107, 2124, 2127, 63736 and two
		each 233p and 2102
*17732		Feed Regulator Bracket Cap for 18369
-1.02		Took regulator practice cab in, 1090a

270	PLATE	NAME
NO.		Feed Across Regulator Adjusting Stud Nut
17738	5008	Washer for all machines except 69-25
15500	F000	
17739	5008	Feed Across Regulator Adjusting Stud
	****	Sleeve for all machines except 69-25
17741	5008	Belt Cover Bracket Stud for 39290
17742	5006	Feed Regulator with 1953, for 69-5 to
		69-13, 69-17 to 69-19 and 69-25 Machines
17743	5009	Feed Regulator Post for 18365, 18438,
		18448, 18451 and 55236
17744	5009	Feed Regulator Hinge Stud
17745	5009	" Swivel for all machines
211.20	0000	except 69-15
17748	3722	Thread Eyelet (top of arm) obsolete
17766		Feed Cam with two each 1192c, 17874 and
17700	. :	four 1900, for 69-19 Machine
17796	5005	Feed Cam Driving Worm with 453c, for
17790	5005	69-5, 69-6 and 69-8 to 69-11 Machines,
		obsolete
17797	5004	Feed Cam Driving Worm Wheel with
17797	3004	
		453c, for 69-5, 69-6, 69-8 to 69-11, 69-13,
	<b>T</b> 00.	69-14, 69-16 and 69-25 Machines
17798	5024	Feed Cam Shaft, obsolete
17799	5024	Bracket, Obsolete
17800	5013	Feed Plate (thin) for flat buttons, for 69-5,
		69-6, 69-17 and 69-18 Machines
17805	5007	Feed Plate Carrier Bar Pivot Block
17806	5013	" Position Stud for 18365, 18438,
		18448, 18486 and 55236
17806	5013	Feed Plate Rivet for 18452
17807	5042	Knife (needle thread) for 55317
17808	5015	" (shuttle thread) for 55296 and 55317.
17817	5025	" Bar Driving Lever Lock Stud for
	•	17918, obsolete
17822	5015	Knife Bar Rack Rivet for 18370, 18426
•		and 55240
17825	5015	Knife Holder with 17826, 17830 and two
		7298, for 55296 and 55317
17826	5015	Knife Holder Pinion for 17825
17827	5015	" " Stud for 17828
17828	5015	" " " Bracket with
41,		17827, for 55301, 55306, 55310, 55315
•		and 55318
17829	5015	Knife Thread Holder for 55296 and 55317
17830	5015	" " Position Pin for 17825
17831	5002	Needle Bar with 237F, for all machines
-1001	5002	except 69-25
1.0		CACCED CO-MUNICIPALITY CACCED CACCED

			•
	NO.	PLATE	NAME
	17832	5001	Needle Bar Thread Nipper Driving Lever,
			obsolete
	17833	5001	Needle Bar Thread Nipper Driving Lever
			Spring, obsolete
	17834	3718	Needle Bar Thread Nipper Lever with
			17835
	17835	3718	Needle Bar Thread Nipper Lever Bushing
	1.000		for 17834
	17835	5036	Tension Releasing Lever Bushing for
-	1 F000	0710	55249  Needle Bar Thread Nipper Lever Spring
	17836	3718	
			for 337, obsolete
	17837	5019	Needle Bar Thread Nipper Rod for all machines except 69-25
	17838	3718	Needle Bar Thread Nipper Rod Adjusting
٠			Stud
	17839	. 3718	Needle Bar Thread Nipper Rod Arm with
		0,,10	196г
	17840	5001	Needle Bar Thread Nipper Rod Support
	11010	7.7.	
		No	s. 17841 to 17846 for all Machines
		•	EXCEPT 69-25
	17841	3718	Presser Bar Collar with two 196r
	17842	3718	" " Guide Bracket with 453c
	17843	5006	" " Lifting Lever
	17844	5006	" " Bracket for 18351,
	11011	0000	18439 and 18457
	17845	5019	Presser Bar Lifting Lever Rod
	17846	5010	" " " Chain
	17847	5024	Pulley (loose) 2½ in. diam., obsolete
	17848	5003	" "Bushing for 17955
	17849	5024	" (tight) 2½ in. diam., with 2269,
	11049	3024	obsolete
	17050		Shuttle Driver with two 457c, for 69-16
	17850	. —	Machine, obsolete, use 39487
	18050	5003	Starting Lever for 18425, 18442, 18458,
	17853	9003	55247, 55304 and 55305
į		0201	55247, 55304 and 55305
	17854	3721	Stop Cam for 17955
	17855	3721	" " Interlocking Rod for 18425, 18442, 18458 and 55285
	17857	5024	Stop Cam Interlocking Rod Case Bracket
	1.00.	0021	for 18425, obsolete
	17859	5003	Stop Cam Interlocking Rod Case Socket
	11000	0000	Joint for 18425, 18442, 18458, 55247,
			55304 and 55305
	35000	0 <b>2</b> 04	
	17860	3721	Stop Cam Interlocking Rod Case Spring
			for 18425, 18442 and 18458, obsolete

	•		*****
	NO.	PLATE	NAME .
	17861	3721	Stop Cam Interlocking Rod Case Stop
			Stud for 18425, 18442, 18458, 55247,
		100	EEO04 J EEOOE
			55304 and 55305
	17862	3721	Stop Cam Interlocking Rod Case Stop
			Stud Spring for 18425, 18442, 18458,
			55247, 55304 and 55305
	17863	3721	Stop Cam Interlocking Rod Spring for
			18425, 18442, 18458 and 55285
_	17864	3721	Stop Cam Interlocking Rod Stop for
	11001	0121	
			18425, 18442, 18458 and 55285
	17865	3710	Thread Wiper Body for all machines
			except 69-25
	17866	3710	Thread Wiper Body Arm Pin for 55251
	17866	3710	" " Hook for 17708, 17958
	11000	3/10	1100K10F17708,17958
			and 39206
	17867	3710	Thread Wiper Body Support for all ma-
			chines except 69-25
	17868	3710	Thread Wiper Body Wire for all machines
	11000	0110	
			except 69-25
	17869	3710	Thread Wiper Body Wire Screw Washer
	17871	5020	Throat Plate Needle Hole Bushing for
			18381
	17872	3721	Trip Lever for 18425, 18442, 18458, 55247,
	1/0/2	3/21	
			55304 and 55305
	17873	3721	Trip Lever Spring for 18425, 18442, 18458,
			55247, 55304 and 55305
	17874	5009	Tripping Point for 17766, 18395 to 18399,
			18401 to 18406, 55225, 55308 and 55309
	17876	5022	Treadle with 443c, for 17884
			" Pitman Rod (lower) for 17890
	17877	5000	1 1011an 1000 (10wor) 101 17880
	17878	5000	" " (upper) for 17880
	17879	5000	" " Clamp with two 1610"
			for 17880
	18000	***	
	17880	5000	Treadle Pitman complete for 17885 and
			17891, Nos. 17877 to 17879
	-		
		Nos. 17	881 to 17883 for 17884, 17890 and 17945
	17881	5005	There alle Charts
	-		Treadle Shaft
	17882	5005	" Spring
	17883	5022	" Stand
	17884		Treadle complete for 17885, Nos. 17876,
			17881 to 17883 and two wood screws
			11 OO 11 OO AND UWU WOOD SCIEWS
			1 in. No. 10
	17885		Treadle and Pitman complete for all ma-
			chines except 69-25, Nos. 17880 and
			17884

		•
NO.	PLATE	NAME
17886	5019	Starting Lever Pitman for all machines
	~,	except 69-25
17887	5022	Starting Lever Treadle for 17890, obsolete
17888	5022	" " Extension with
11000	0022	17889, for 17890, obsolete
17889	3718	Starting Lever Treadle Extension Hook
11009	91,10	
*****		for 17888, obsolete
17890		Starting Lever Treadle complete for 17891,
		Nos. 17881 to 17883, 17887, 17888 and
		two each 160z and wood screws 1 in.
2		No. 10, obsolete, use 17945
17891		Starting Lever Treadle and Pitman com-
•	,	plete, Nos. 17880 and 17945, obsolete
17892	5022	Table Belt Guide Bracket with two 153E,
		for 17897 and 39221
17893	5022	Table Belt Guide Pulley for 17897 and
11000	0022	39221
17894	5022	Table Belt Guide Pulley Shaft (long) with
11094	9022	
15005	F000	two 17896, for 17897, obsolete
17895	5022	Table Belt Guide Pulley Shaft (short) with
• .		two 17896, for 17897, obsolete
17896	5005	Table Belt Guide Pulley Shaft Plug for
		17894, 17895, 39219 and 39220
17897	· — ·	Table Belt Guide complete, Nos. 17892,
		17894, 17895, two each 11742, 17893,
		25350 and three wood screws 11/4 in.
		No. 12, obsolete, use 39221
17898	3703	Button Clamp (universal) complete, for
_		14 to 36 line buttons, for 69-5, 69-6,
		69-17 and 69-18 Machines, Nos. 236J
		1180 <i>J</i> , 1181 <i>J</i> , 1182 <i>J</i> , 1183 <i>J</i> , 17706, 17707,
41.1	100	17716 to 17719, 17721 or 17938, 17722,
		17716 to 17719, 17721 of 17936, 17722, 17901, 50237k and two 11751
15000	9500	
17899	3708	Button Clamp (left) with 17723, for 17904
17900		
17901	3704	" " Arm with 17711, 17714 and
	_ 4-	23227, for 17898 and 17904
17902	3708	Button Clamp Spring, for flat buttons, for
_ 1 1 1 1 1 1 1 1 1 1 1 1 1 1 1 1 1 1 1	3 1	17904
17903	3708	Button Clamp Stop with two 17720, for
		17904
17904		Button Clamp (universal) complete, for 26
		to 46 line buttons, for 69-5, 69-6, 69-17
.4		and 69-18 Machines, Nos. 2361, 11801
	•	1181 <sub>J</sub> , 1182 <sub>J</sub> , 1183 <sub>J</sub> , 17716 to 17719
		17899 to 17901, 17902 or 17939, 17903
	. `	50237к and two 1175j
		OUZOTE ALIU IWO 1110J

NO.	PLATE	NAME
17905	5023	Wrench for 1178, 1654 and 1676 (Attach-
		ments and Accessories)
		Nos. 17906 to 17911 for 17912
17906		Clamp (left) with 23219
17907	3709	" (right)
17908	3709	" Arm with 17714 and 63788
17909	3709	" Spreader Spring
17910	3709	" Spring
17911	3709	" Hook Stop
17912		Clamp complete, for hooks and eyes, for
		69-5 and 69-6 Machines, Nos. 1182,
		1219 <sub>J</sub> , 1657 <sub>J</sub> , 17718, 17906 to 17911 and
		two each 11751 and 12081
17915	5016	Knife Bar Connection Slide Block for 17917
17916	5016	Knife Bar Connection Slide Block Stud
		for 17917
17917		Knife Bar Connection Slide Block 17915
		with 17916, for 18372
17918	5025	Knife Bar Driving Lever with 1900, 17817,
		17919 and 17920, obsolete, use 39297
17919	5016	Knife Bar Driving Lever Lock Stud Spring
		for 17918 and 39297
17920	5025	Knife Bar Driving Lever Lock Stud Stop
		Pin for 17918, obsolete
17923	5013	Feed Plate (thick) for round bottom but-
		tons, for 69-5, 69-6, 69-17 and 69-18
		Machines.
17924	5020	Throat Plate Needle Hole Bushing for
,		18382
17926	3706	Button Clamp with 1220£ and 17928, for
		17931 and 55257
17927	3706	Button Clamp Arm with 17714 and 63788,
		for 17932 and 17937
17928	3706	Button Clamp Position Stud for 17926
		and 17933
17929	3706	Button Clamp Spring, for flat buttons, for
		17931
17930	3706	Button Clamp Spring, for stud back but-
		tons, for 17931
17931		Button Clamp (end opening) complete for
		17932, Nos. 17926, 17929 or 17930 and
		two 1208j
17932		Button Clamp (end opening) with Arm
_		complete for 69-5 and 69-6 Machines.
		Nos. 1656j, 17927 and 17931
200		, , , , , , , , , , , , , , , , , , ,

NO.	PLATE	NAME
		Button Clamp with 1220E and 17928, for
17933	3707	17936
17934	3707	Button Clamp Spring, for flat buttons, for 17936
17935	3707	Button Clamp Spring, for stud back but-
		tons, for 17936
17936		Button Clamp (side opening) complete for 17937, Nos. 17933, 17934 or 17935 and two 12081
17937	<del></del>	Button Clamp (side opening) with Arm complete for 69-5 and 69-6 Machines, Nos. 1656j, 17927 and 17936
17938	3705	Button Clamp Spring, for stud back buttons, for 17898
17000	2700	
17939	3708	Button Clamp Spring, for stud back buttons, for 17904
17940	5019	Belt Shifter, obsolete
17941	5003	Pulley (loose) 21/8 in. diam., for 17955
17942	5003	" (tight) 21/8 in. diam., with 2269, for
,		17955
17943	3741	Starting Lever Treadle with 196r and
		443c, for 17945, obsolete
17944	3741	Starting Lever Treadle Extension for
		17945, obsolete
17945		Starting Lever Treadle complete for 17891, Nos. 17881 to 17883, 17943, 17944 and
		two wood screws 1 in. No. 10, obsolete
17946	3729	Clamp with 17948, for 17953
17947	3729	" Arm with 17714 and 63788, for
	•	17953
17948	3729	Clamp Hinge Stud for 17946
		Nos. 17949 to 17952 for 17953
17949	3729	Clamp Hinge Stud Pin
17950	3729	" Leveling Thumb Screw Stop Bracket
17951	3729	Clamp Stretching Ring.
17952	3729	" " Spring
17953		Clamp complete, for tying French knots,
		for 69-5 Machine, Nos. 578K, 1263J, 17946, 17947, 17949 to 17952, two 1264J and three 220J
17954	5014	Feed Plate for 17953
17955	—	Pulleys complete, Nos. 1202p, 1206c, 17848, 17854, 17941 and 17942
17957	3731	Arch Clamp Foot with 17959, for 18453

		· · · · · · · · · · · · · · · · · · ·
NO.	PLATE	NAME
17958	3733	Arch Clamp Foot Lifter with 17866, for
		69-8, 69-9, 69-14 and 69-16 Machines
17958	3733	Clamp Arm Lifter with 17866, for 69-7,
		69-12, 69-13 and 69-19 Machines
17958	3733	Clamp Arm (upper) Lifter with 17866, for
		69-10 Machine
17959	3731	Arch Clamp Foot Lifting Stud for 17957,
•		17964, 17965, 18431, 18432, 18460 and
٠.		18461
17960	3731	Arch Clamp Foot Plate for 18453
17963	3731	Feed Plate for 18453
11000	0.01	,
		Nos. 17964 to 17968 for 18449
17964	3733	Arch Clamp Foot (left) with 17959
17965	3733	" " (right) with 17959
17966	3733	" " Plate
17967	3733	" " Spring Connection
17968	3732	" " Frame
17970	3740	Feed Plate for 18449
17975	5013	" " 18436, obsolete
		N 10000 10004 10450
		Nos. 17976 то 17984 гов 18452
17976	3737	Clamp Arm (lower) left
17977	3737	(118110)
17978	3737	Diacket
17979	3738	" (upper) left, with 17986 and 39257
17980	3738	Clamp Arm (upper) right, with 17986 and
		39257
17981	3737	Clamp Arm (upper) Bracket
17982	3738	" Pressure Spring
17983	3737	" Spreader Lever
17984	3738	" " Friction Washer
17985	3738	" " " Hinge Stud for
	0100	18451
17986	3738	Clamp Spreader Stud for 17979 and 17980
17988	3737	Feed Plate (left) for 18452
17989	3737	" " (right) for 18452
17991	5019	Clamp Arm (lower) with two 17992, for
		18446 and 18490, obsolete
17992	3740	Clamp Arm (lower) Hook for 17991 and
2.002	0.10	63811
17993	5019	
. 11999	SOTA.	obsolete
48001	08.40	
17994	37 <b>4</b> 0 ·	Clamp Arm Bracket for 18446 and 18455,
		obsolete, use 39336

		the state of the s
NO.	PLATE	NAME
17997	5004	Feed Cam Driving Worm Wheel with 453c, for 69-7 and 69-15 Machines
17000	3740	Feed Plate for 18446, obsolete
17998		Clamp Arm with two 39257, for 18455 and
17999	3739	18491
*18351		Arm with 4449, 17844 and two 164E, for 69-5 Machine, obsolete
*18352	·	Cylinder for 69-5 to 69-15, 69-17 and
10002		69-18 Machines
	Nos	. 18353 to 18359 for all Machines except 69-25
18353	5006	Feed Across Connection with 18354 and two 175E
*18354		Feed Across Connection Cap for 18353
18355	5008	" " Knuckle Joint
18356	5006	" Regulator with 1952
18357	5008	" " Hinge Stud
18358		" " Shaft
18359	5008	" " Collar with two 200F.
18360		". " Crank (back) with 160E
	. 0000	and 200c, for 69-5 to 69-7, 69-10 and
No. of the contract of the con	. 1	69-13 to 69-18 Machines
18361	5007	Feed Across Shaft Crank (back) Ball Stud
	.• •	for 69-5 to 69-7, 69-10 and 69-13 to 69-18 Machines
18362	5007	
10002		160E and 18363, for all machines except
		69-25
18363	5007	Feed Across Shaft Crank (front) Stud for
20000	` : <sup>-</sup>	18362
18364	5007	Feed Across Shaft Crank (front) Stud
		Slide Block for all machines except
18365		Feed Plate Carrier Bar 18445 with 9340,
10000	,	1195E, 1221c, 17743, 18366, 18390, two
		55300 and four 17806, for 18446, 18455,
•		18490, 18491 and 69-5, 69-6, 69-15,
	*	69-17 and 69-18 Machines
18366	5007	Feed Plate Carrier Bar Block for 18365 and 18451
18367	5007	Feed Plate Carrier Bar Block Cover for
		18436, 18446, 18449, 18452, 18453,
		18455, 18462, 18483, 18490, 18491 and
	•	69-5, 69-6, 69-15, 69-17 and 69-18 Ma-
		chines

	NO.	PLATE	NAME
	18369	5006	Feed Regulator Bracket with 690p, 17732
			and two 160p, for all machines except
			69-25
	18370	5000	Knife Bar with 18373 and two 17822, for
	10010		all machines except 69-11 and 69-25
	10071		With D. C
	18371	5015	Knife Bar Cap
•	18372	5016	Connection with 17917
	18373	5015	nack for 18370, 18420 and
			55240
	18374		No. cancelled, order 17823
	18375	5006	Knife Cam Lever Bracket for 1197, obso-
			lete
	18376	. —	No. cancelled, order 17828
	18377	5025	Shuttle Race Ring, obsolete
	18378	5024	Cylinder End Cover with 7569, obsolete
	18379	5008	" " " Spring
	18380	5019	Stop Cam Interlocking Rod Case Exten-
			sion for 1255, obsolete
	18381	5020	Throat Plate with 17871 and two 1208p,
	• .	,	for flat buttons, for 55301 and 55318
	18382		Throat Plate with 17924 and two 1208p,
			for round bottom buttons, for 55306
	18383		No. cancelled.
	18384	5007	Feed Cam Pin
	18385	5002	Oscillating Shaft for all machines except
			69-19 and 69-25
	18386		Oscillating Shaft Crank for 18387
	18387	5017	Oscillating Shaft Crank complete for all
			machines except 69-25, Nos. 237F,
			1519E, 15171 and 18386
	18388	5008	Cylinder Block for all machines except
	10000	0000	69-25
	18389	5015	Knife (needle thread) for 55296
	18390	5007	Feed Plate Carrier Bar Plate for 18365,
	-0000	000.	18438, 18448, 18451 and 18486
	18391		No. cancelled, order 18395
	18392	5003	Thread Take-up Cam 55302 with 446c,
			for all machines except 69-16 and 69-19
	18393	5002	Thread Take-up Lever with 1822, for all
			machines except 69-16 and 69-19
	18395	5004	Feed Cam with two each 1192c, 17874
			and four 190p, for 69-5 Machine
	18396		Feed Cam with two 1192c, three 17874
			and six 190p, for 69-6 Machine
	18397		Feed Cam with 17874 and two each 190p
		**	and 1192c, for 69-7 Machine

NO.	PLATE	NAME
18398		Feed Cam with 17874 and two each 190p
		and 1192c, for 69-8 Machine
18399		Feed Cam with two each 1192c, 17874 and four 190n, for 69-9 and 69-10 Machines
18401		Feed Cam with 17874 and two each 190p
		and 1192c, for 69-11 Machine
18402		Feed Cam with two each 1192c, 17874 and four 190p, for 69-12 Machine
18403		Feed Cam with two 1192c, three 17874 and six 190p, for 69-13 Machine
18404		Feed Cam with two each 1192c, 17874 and four 190p, for 69-14 Machine
18405		Feed Cam with 17874 and two each 1900 and 1192c, for 69-15 Machine
18406	· · ·	Feed Cam with two each 1192c, 17874 and four 190p, for 69-16 Machine
18411		Shuttle Race Body for 18414 and 18430
18412	5026	" " Ring for 18414, obsolete
18413	5018	" " Spring for 18414, 18430
		and 55272
18414	5026	Shuttle Race (flexible) complete for 18378, Nos. 662D, 2523, 18411, 18412, 21623 and two each 1289D and 18413, obsolete
18415	5007	Feed Cam Driving Worm with 1441c and
19419	5007	1442c, for 69-5, 69-6, 69-8 to 69-11, 69-13, 69-14, 69-16 and 69-25 Machines
18416	5004	Feed Cam Shaft for all machines except 69-25
18417	5004	Feed Cam Shaft Bracket for all machines except 69-25
18418	5019	Stop Cam Interlocking Rod Case Extension for 1300 for 18425, obsolete
18419		Cylinder Base Plate with two 453c, for 18424
18420	5005	Cylinder Base Plate Hinge Connection for 18424 and 55260
18421	5009	Feed Across Shaft Crank (back) with 160e and 200c, for 69-8, 69-9, 69-11, 69-12 and 69-19 Machines.
1842	5009	Feed Across Shaft Crank (back) Ball Stud for 69-8, 69-9 and 69-11 Machines
18423	5005	Cylinder Base Plate Hinge Connection Hinge Pin for 18424 and 55260

	NO.	PLATE	NAME
	18424	5022	Cylinder Base Plate (hinged) complete
			for all machines except 69-25. Nos.
			18419, two each 18420, 18423, three
			wood screws 11/4 in. No. 12 and four
			134D (Attachments and Accessories)
•	18425	·	Stop Cam Interlecking Rod Case Bracket
		ar ar	complete for all machines except 69-8
	7		and 69-25, Nos. 1182E, 1196c, 1204E.
			1254c, 1262c, 1318p, 1508r, 1662c
			17853, 17855, 17857, 17859 to 17864, 17872, 17873, 18418, 39222 to 39224
			17872, 17873, 18418, 39222 to 39224
			and two each 898p, 1255p and 1300p,
	18426	. 2000	obsolete, use 18442.
	10420	3000	Knife Bar with 18373 and two 17822, for
	18427	5001	69-11 Machine. Cylinder End Cover with 18428, 18444 and
		0001	three 4604
	18428	5008	Cylinder End Cover Bracket for 18427
	18429	5018.	Shuttle Race Ring for 18430
	18430	5018	Shuttle Race (flexible) complete for all
		٠.	machines except 69-16 and 69-19.
			Nos. 662d, 2523, 18411, 18429, 21623
			and_two each 1289p and 18413
	18431	5011	Arch Clamp Foot (left) with 17959, for 18436
	18432	5011	Arch Clamp Foot (right) with 17959, for
			18436
		37	
		Nos.	18433 то 18435 гог 18436 анд 18462
	18433	5011	Arch Clamp Foot Plate
	18434	5011	" " Spring Connection
	18435	5010	" " Frame
	18436		Arch Clamp complete for 69-9 Machine,
			Nos. 1654c, 18367, 18431 to 18435,
	•		18438, 18459, 39302, two each 181p,
*	18437	F010	1175 <i>j</i> , 14079 and five 217 <i>j</i>
	18438	5012	Feed Plate Carrier Bar for 18438
	10100		18437 with 934D,
		-	1195E, 1221c, 17743, 18390, 55295, two 55300 and four 17806, for 18436, 18453
			and 18462
*	18439	<del></del>	Arm with 4449, 17844 and two 164E, for
			all machines except 69-8 and 69-25
*	18440	5003	Stop Cam Interlocking Rod Case with
			18443 and two 193r, for 18442 and
			18458, obsolete
			·

NO.	PLATE	NAME
18441	5003	Stop Cam Interlocking Rod Case Bracket for 18442, obsolete
18442		Stop Cam Interlocking Rod Case Bracket
<u>.</u> .		complete for all-machines, except 69-8 and 69-25, Nos. 1182E, 1196c, 1204E,
		1254c, 1262c, 1318p, 1508E, 1662c, 17853, 17855, 7859 to 17864, 17872,
	- 4	17853, 17855, 17859 to 17864, 17872, 17873, 18440, 18441, 39222, 39223 and
		two each 898p and 1255p, obsolete
18443	5015	Stop Cam Interlocking Rod Case Wearing Block for 18440 and 18492
18444	5008	Cylinder End Cover Bracket Hinge Pin for 18427
*18445	5002	Feed Plate Carrier Bar for 18365
18446		Clamp complete for 69-7 and 69-12 Machines, Nos. 1267 D, 1654c, 9330, 17994,
		18365, 18367, 39304, 63811 and 63812, obsolete, use 18490
*18447	5012	Feed Plate Carrier Bar for 18448
18448		" " " 18447 with 934D,
	1979	1195E, 1221c, 17743, 18390, 55295, two 55300 and four 17806, for 18449
18449		Arch Clamp complete for 69-8 Machine,
		Nos. 1654c, 17964 to 17968, 17970, 18367, 18448, 39302, two each 1175, 1177p, 14079 and five 217j
*18450	5012	Feed Plate Carrier Bar for 18451
18451	·	" " " 18450 with 934D,
		1221c, 17743, 17985, 18366, 18390 and two 55300, for 18452
18452		Clamp complete for 69-10 Machine, Nos.
		181 <sub>J</sub> , 957 <sub>K</sub> , 1177 <sub>D</sub> , 1178 <sub>J</sub> , 14008, 17713, 17976 to 17984, 17988, 17989, 18367,
		18451, two 7401 and four each 901 and
•		17806
18453	. ——	Arch Clamp complete for 69-11 Machine, Nos. 1175 <i>j</i> , 1654c, 17957, 17960, 17963,
		18367, 18438, 39250, 39303, two each 1810, 14079 and five 2171
18454		Throat Plate with 39213 and two 1208p,
18455		for 55310
		1267 p, 1654c, 17994, 17999, 18365, 18367 and 39258, obsolete, use 18491
18456	5016	Feed Across Shaft Crank (back) Ball Stud
		for 69-12 and 69-19 Machines
		· ·

NUMERICAL LIST OF PARTS

NO.	PLATE	NAME	
*18457		Arm with 4449, 17844 and two 164E, for	
		69-8 Machine	
18458		Stop Cam Interlocking Rod Case Bracket	
		complete for 69-8 Machine, Nos. 1182E,	
		1196с, 1204Е, 1254с, 1262с, 1318р,	
	•	1508E, 1662c, 17853, 17855, 17859 to	- 1
		17864, 17872, 17873, 18440, 39222,	
		39223, 39288 and two each 8980 and	٠.
	• 1.	1255p, obsolete	
18459	5011	Feed Plate for 18436	
	5027	Arch Clamp Foot (left) with 17959, for	
10400	0021	18462, obsolete	
18461	5027	Arch Clamp Foot (right) with 17959, for	
10701	0021	18462, obsolete	
18462		Arch Clamp complete for 69-14 Machine,	
10402			
<del>,-</del>		Nos. 1654c, 18367, 18433 to 18435, 18438,	
		18460, 18461, 18463, 39302, two each	
*		181n, 1175j, 14079 and five 217j, obso-	٠
10,00	F00F	lete	1
18463	5025	Feed Plate for 18462, obsolete	
/	Nos	. 18464 to 18466 for 18467 and 63929	
18464	3764	Button Clamp (left) with 9311 and 17723	
18465	3764	" (right) with 9311 and 17723	
18466	3764	" Stop with two 17720	
18467		Button Clamp (universal) complete, for	
		26 to 55 line buttons, for 69-15 Machine,	
		Nos. 207J, 1180J, 1182J, 7071, 17717,	
-		17718, 18464 to 18466, 39240, 39242,	
		39243, 39244 or 39246, 39245 or 39247,	
		50237k and two each 229j, 1175j and	
		11831, obsolete, use 63929	
18468	3764	Feed Plate for 69-15 Machine	
18469	5029	" Regulator Bracket with 690p, 39310	
10100	Ģ0 <b>2</b> 0	and two 160p, for 69-15 Machine	
18470	5028	Knife Cam Lever Bracket with 1177D	
18471	3759	" " Harge Screw Bushing	
10471	0100	for 18472	
*18472		Knife Cam Lever Hinge Screw Bushing	
104/2	-	18471 with 50029c	
18473	5030	Arch Clamp Foot (left) for 18474	
18474	5030	" " " 18473 with 219k	
19414	9090	and 18478, for 18483	
10475	5030	Arch Clamp Foot (right) for 18476	
18475		" " " 18475 with 219k	
18476	5030	and 18479, for 18483	
10489	. EOOO	Arch Clamp Foot Plate for 18483	
18477	5030	Aren Champ Foot Flate for 10400	

NO.	PLATE	NAME
18478	· <del>· · · ·</del> ·	
		for 18474
18479		Arch Clamp Foot Shank (right) with
		39307, for 18476
18480	3739	Arch Clamp Foot Spring (heavy) for 69-14
		and 69-16 Machines
18481	3739	Arch Clamp Foot Spring (light) for 18483
18482	5031	
18483	<del></del> .	Arch Clamp complete for 69-14 and 69-16
	*	Machines, Nos. 1654c, 18367, 18474,
		18476, 18477, 18482, 18484, 18486, two
		each 181D, 1229F, 1547J, 14071 18481
		and four 1901
18484	5030	Feed Plate for 18483
*18485	5012	" Carrier Bar for 18486
18486		" " 18485 with 810p,
10100		934b, 1195E, 1221c, 18390, 18488,
		18489, 55295, two 55300 and four 17806,
	4.	10409, 30290, two 00000 and four 17800,
1040		for 18483
18487	5029	Feed Regulator with 1953, for 69-14 and
		69-16 Machines
18488		Feed Regulator Post for 18486
18489	3759	" Guide for 18486
18490		Clamp complete for 69-7, 69-12 and 69-19
		Machines, Nos. 1654c, 9330, 18365,
		18367, 39304, 39336, 63811 and 63812
18491	<del></del>	Clamp complete for 69-13 Machine, Nos.
		1654c, 17999, 18365, 18367, 39258 and
		39336
18492	5028	Stop Cam Interlocking Rod Case with
60.		18443 and two 193r, for 55285
U <sub>18493</sub>		Stop Cam Interlocking Rod Case Bracket
		55304 with 39343, 39344 and two 1186D,
		for all machines except 69-8 and 69-25
18494	حسسا.	Stop Cam Interlocking Rod Case Bracket
٠.	· ;	55305 with 39343, 39344 and two 1186D,
		for 69-8 Machine
		grand and the second of the se
	Nos	s. 18495 to 18497 for 69-25 Machine
*18495		Arm and Cylinder (solid) with 4449, 55217
		and three 1177p
18496	5033	Arm Shaft.
18497	5029	" " Bushing (back)
18498	5033	Belt Cover
18499	5034	Button Clamp Arm with 17720, for 55213
18500		" Head with two 641c, for
30000	~00I	69-25 Machine
		OO-MO INTRUITING

NO.	PLATE	NAME
19793	5015	Knife Cam Lever Slide Steady Pin for
		39237 and 39329
21561	5017	Shuttle, 11 in. diam., for all machines
		except 69-16 and 69-19, Nos. 2996,
		15277 and 21562
21562	5017	Shuttle Body for 21561
21623	5018	" Race Cap for 18414 and 18430
21629	3718	Needle Bar Connecting Stud with 155c,
		for all machines except 69-25
21678	5009	Hand Stop Lever Rod Collar with 1019c,
		for 69-8 Machine
22003	5023	·Wrench for 1651 (Attachments and Ac-
		cessories)
23219	3709	Clamp Spring Steady Pin for 17906
23227	3705	Button Clamp Spring Steady Pin for 17901
23373	3741	Belt Cover, obsolete
23536	5039	Table Belt Guide Belt Guide with two
5.5		168E, for 39709 and 39716
23538	5039	Table Belt Guide Pulley for 39709 and
		39716
24122	5009	Hand Stop Lever Rod Spring for 69-8
		Machine
25086	5023	Wrench for 25285
25285	· <del></del>	Stand (iron work) complete, for electric
		motor, Nos. 25086, 46618, 46667, two
		each 780E, 46522 and four 748E
25350	3722	Table Belt Guide Pulley Cotter Pin for
		17897, obsolete
26026	5023	Screw Driver, machine (Attachments and
20020	0020	Accessories)
26485	5023	Screw Driver, shuttle tension (Attachments
_0100		and Accessories)
27305	3781	Bobbin Winder Spindle for 41713
27321	5041	" Frame for 41604 and 41713
27326	3781	" Stop Latch for 41713
27328	5041	" " " 41604
27538	5041	" Spindle with 15072, for
2.000	0011	41604
27623	2837	Thread Unwinder Spool Pin for 41531
27662	5023	Wrench for 1508 (Attachments and Acces-
	3029	sories)
27739	2837	Thread Unwinder Thread Cone (wood) for
	_50.	41533
27916	3781	Bobbin Winder Brake (leather) for 41598
27940	2837	Thread Unwinder Spool Stand with 453c,
210±0	. 4001	for 41533
28084	3781	Bobbin Winder Brake Rivet for 41598
MOOOT	0,01	DODDIE THAT DIAMO INTO TOT TIOO.

NO.	PLATE	NAME
36565	4079	Oiler (copper plated) with 36566 (Attach-
		ments and Accessories)
36566	4079	Oiler Spout, 9 in. long, with 120117, for 36565
39201	5019	Belt Shifter, obsolete
39202	5035	Stop Cam Interlocking Rod Case, obsolete
39203	3718	Needle Bar Connecting Link
39204	5028	Thread Take-up Cam 63749 with 446c, for 69-16 and 69-19 Machines
39205	5023	Guide with 460c, for 17953
39206	3731	Arch Clamp Foot Lifter with 17866, for
39211	5005	69-11 Machine
09211	9009	1442c, for 69-12 and 69-17 to 69-19 Machines.
39212	5002	Feed Cam Driving Worm Wheel with 453c
00212		for 69-12 and 69-17 to 69-19 Machines
39213	3731	Throat Plate Needle Hole Bushing for
		18454
		Nos. 39218 to 38220 for 39221
39218	5022	Table Belt Guide Belt Guide with two . 168 E.
39219	5022	Table Belt Guide Pulley Shaft (long) with 17896.
39220	5022	Table Belt Guide Pulley Shaft (short) with 17896
39221		Table Belt Guide complete for all ma-
		chines except 69-25, Nos. 17892, 39219,
		39220, two each 17893, 39218 and three wood screws 1¼ in. No. 12
39222	5001	Belt Shifter for 18425, 18442, 18458 and 55285
39223	5008	Belt Shifter Clamp for 18425, 18442, 18458 and 55285.
39224	5024	Stop Cam Interlocking Rod Case for 18425, obsolete
39231	5005	Feed Cam Driving Worm with 1441c and, 1442c, for 69-7 and 69-15 Machines
39235	5006	Knife Cam Lever Body for 39237 and 39409
39236	5015	Knife Cam Lever Slide with 1964, for 39237, obsolete, use 39460
39237	5006	Knife Cam Lever complete, Nos. 1174D,
		19793, 39235 and 39236, obsolete, use 39329

		•
NO.	PLATE	NAME
39238	3747	Button Clamp (left) with 9311 and 17723,
		for 39249 and 63928
39239	3747	Button Clamp (right) with 9311 and
		17723, for 39249 and 63928
39240	3747	Button Clamp Arm with 17714 and 63788,
		for 18467 and 39249, obsolete
39241	3748	Button Clamp Pressure Spring for 63928
39242	3748	" Spreader for 18467, 39249,
		63928 and 63929
39243	3748	Button Clamp Spreader Spring for 18467,
:		39249 and 55213
	Nos	s. 39244 то 39247 гол 18467, 39249,
	,210,	63928 AND 63929
39244	3747	Button Clamp Spring (left) for flat buttons
39245	3747	" " (right) for flat buttons .
39246	3748	" " (left) for stud back
		buttons
39247	3748	Button Clamp Spring (right) for stud back
	•	buttons
39248	3748	Button Clamp Stop with two 17720, for
		39249 and 63928
39249	3751	Button Clamp (universal) for 10 to 50
		line thin buttons, for 69-5, 69-6, 69-17
		and 69-18 Machines, Nos. 207 <sub>J</sub> , 1180 <sub>J</sub> ,
		1182J, 7071, 17717, 17718, 39238 to
		39240, 39242, 39243, 39244 or 39246,
		39245 or 39247, 39248, 50237k and two
		each 229J, 1175J and 1183J, obsolete,
000=0	2010	use 63928
39250		Arch Clamp Frame for 18453
39257 39257		Clamp Arm Hook for 17999
59 <b>2</b> 51	5009	(upper) Hook for 11010 and
20050	P014	17980
39258		Feed Plate (thin) for 18455 and 18491
39276	5009	Needle Bar Thread Nipper Lever Spring for all machines except 69-25
		•
		os. 39283 to 39287 for 69-8 Machine
39283		Hand Stop Lever
39284		" " Rod
39285		" " " Connection
39286	0000	· Guide Bud (back)
39287		(Hollt)
39288	5003	Stop Cam Interlocking Rod Case Bracket
9000	. Foc-	for 18458, obsolete
39290	5001	Belt Cover Bracket with 184E and 17741

NO.	PLATE	NAME
*39295		Shuttle Body with 398E, 2082, 2084, 2211
39296	3702	and two 2212, for 39296 Shuttle complete for 69-16 and 69-19
09290	3702	Machines, Nos. 2073, 2076, 39295 and
*	4 TO 18	44001
39297	5016	Knife Bar Driving Lever with 1900, 1420E,
	- 1.5	17919 and 39298
39298	5016	Knife Bar Driving Lever Lock Stud for
		39297
39302	3731	Arch Clamp Foot Spring for 18436, 18449 and 18462
39303	3731	Arch Clamp Foot Spring for 18453
39304	5014	Feed Plate for 18446 and 18490
39307	5030	Arch Clamp. Foot Lifting Stud for 18478
		and 18479
*39310		Feed Regulator Bracket Cap for 18469
39312	5029	" with 1953, for 69-15 Machine
39313	3759	Swiver for 69-15 Machine
39329	5029	Knife Cam Lever complete, Nos. 19793 and 39409
39330	3759	Knife Cam Lever Slide with 1980, for
	,	39460
39331	3759	Knife Cam Lever Slide Screw Washer for
		39460
		Nos. 39333 то 39335 гол 39336
39333	3761	Clamp Arm Bracket
39334	3761	" " Hinge Block
39335	3761	" · " Screw Plate
39336	3761	Clamp Arm Bracket (adjustable) com-
		plete for 18490 and 18491, Nos. 1291,
		1178J, 1300D, 1654c, 39333 to 39335 and 50048J
20240	E007	
39340 39341	5027	Button Clamp Spring for 39341
0.0011		for flat or stud back buttons, for 17904
39342	5027	Button Clamp Spring Plate for 39341
39343	5028	Stop Cam Interlocking Rod Case Spring
5		(flat) for 18493 and 18494
, 39344	3759	Stop Cam Interlocking Rod Case Spring
		Bracket with 430c and 1520E, for 18493
S		and 18494
39346	5028	Stop Cam Interlocking Rod Case Bracket
•		for 55247 and 55304
39348	5028	Stop Cam Interlocking Rod Case Bracket
		for 55305

NO.	PLATE	NAME
39350	5029	Needle Bar Thread Nipper Driving Lever
		(adjustable) with 39351 and two 335D
39351	3759	Needle Bar Thread Nipper Driving Lever Extension for 39350
39352	5029	Needle Bar Thread Nipper Driving Lever
		Spring
39362		Feed Plate (thick) for 69-13 Machine
39409		Knife Cam Lever Body 39235 with 39460, for 39329
39455	5037	Thread Wiper Body Wire for 69-25 Machine.
39460		Knife Cam Lever Slide 39330 with 1255D and 39331, for 39409
39486		Throat Plate Needle Hole Bushing (large
00100		needle hole) for 55314
39487	3702	Shuttle Driver with two 457c, for 69-16
/		and 69-19 Machines
39489	7008	Protector Arm with 39490, for 63753
39490		" Blade for 39489
		Nos. 39491 to 39494 for 63753
39491	7008	Protector Bracket with two each 426c and
		448c
39492	7009	Protector Crank with 160c
39493	7009	" " Bracket with 1120c and
		two 454c
39494	7008	Protector Rod
39495	7009	" Connection for 39498
39496	7008	" Sleeve for 63753
39497	7009	" " Spring for 63753
39498		Protector (front of needle) complete for
		all machines except 69-25, Nos. 39495,
		63753 and two each 176p and 50351p
39569		Treadle Chain, 45 in. long, with 39575 and
		39576, for foot lifter, for 69-25 Machine
39571	5040	Treadle Chain Guide Pulley for 55264
		and 55265
39575	5037	Treadle Chain Hook (lower) for 39569
39576	5037	" " (upper) for 39569.
39708	5039	Table Belt Guide Pulley Shaft with 858c,
		for 39709 and 39716
39709	5039	Table Belt Guide (single, right) complete
		for 69-25 Machine, Nos. 14229, 23536,
-		23538, 39708 and four wood screws 11/4
		in. No. 12 R. H. B

. NO	. PLAT	E NAME
397		
001	10 0,00	for 69-25 Machine, Nos. 14229, 23536,
		23538, 39708 and four wood screws 11/4
•		in. No. 12 R. H. B
414	00 502	Machine Rest Pin, wood (Attachments
		and Accessories)
415	14 <b>2</b> 83	
		diam., with 41515, for 41533
415	15 503	
		Pin for 41514
415	30 283	7 Thread Unwinder Spool Rest for 60455
415	31	- " " - " 60455 with
-,		two 27623, for 41533
415	33 283	
410	00 200	spools or two large cones of thread, Nos.
		27940, 41531, 41631, 41640, two each
		27940, 41931, 41031, 41040, two each
		27739, 41514 and three wood screws 1
		in. No. 12
4150		
415	69 + 503	
	• • •	of for 41631
415	98 504	
		28084, for 41604 and 41713
415	99 504	
416	00 504	1 " " Pulley with 155c, for 41604
		and 41713
416	01 504	1 Bobbin Winder Tension Bracket with
	•	624c, for 41602
416	02 —	- Bobbin Winder Tension Bracket complete
	100	for 41605, Nos. 5989, 10145, 41601 and
	· .	41603
416	03 504	
110	VO 003	41569, for 41602
416	04 504	
110	01 001	35p, 1620j, 27321, 27328, 27538, 41598,
		41600, 41825 and 50356b
4410	05	
416	05 —	- Bobbin Winder (swinging automatic, left
		hand) complete for 2996 for 69-25 Ma-
	-	chine, Nos. 41599, 41602, 41604, two
	,	1177p and three 1186c
416	31 283	7 Thread Unwinder Thread Guard with
		208E and two 41569, for 41533
		N - 41000 - 41000 - 41040
		Nos. 41637 to 41639 for 41640
416	<b>37 283</b>	7 Thread Unwinder Thread Guard Rod
		(lower)

## NUMERICAL LIST OF PART

## NUMERICAL LIST OF PARTS PLATE NAME

NO.	PLATE	NAME
41638	2837	Thread Unwinder Thread Guard Rod
· · ·		(upper)
41639	2837	Thread Unwinder Thread Guard Rod
•		Coupling with two 456c
41640	-	Thread Unwinder Thread Guard Rod com-
		plete, 30 in. long, for 41533, Nos. 41637
		to 41639
41713	3780	Bobbin Winder for 41714, Nos. 35D, 16201,
	• •	27305, 27321, 27326, 41598, 41600,
•		41825 and 50356p
41714		Bobbin Winder (swinging automatic, left
		hand) complete for 2073 for 69-16 and
		69-19 Machines, Nos. 161D, 41713,
		60770 and two 1186c
41715	5023	Bobbin Winder Bracket for 41714 and
		41716
41716		Bobbin Winder (swinging automatic, left
		hand) complete for 2996 for 69-5 to
		69-15, 69-17 and 69-18 Machines, Nos.
		161p, 41604, 60770 and two 1186c
41825	3781	Bobbin Winder Frame Spring for 41604
	** *	and 41713
43808	5042	Bobbin Winder Tension Spring for 60770
44001		Shuttle Cover 2075 with 112D, 466H, 2078,
		2080, 2086 and 2090, for 39296
46522	7219	Leg for 25285
46614	7219	Motor Treadle Bracket (left) for 46616
46614	7219	Starting Treadle Bracket (left) for 46616
46615	7219	Motor Treadle Bracket (right) for 46616
46615	7219	Starting Treadle Bracket (right) for 46616
46616	7219	Motor Treadle complete for 46618, Nos.
		4879, 4881 to 4883, 46614 and 46615
46616	7219	Starting Treadle complete for 46618, Nos.
		4879, 4881 to 4883, 46614 and 46615
46617	7219	Treadle Support for 46618
46618	—	" 46617 with two 46616 and
		four 1177E, for 25285
46667	7219	Brace for 25285
50018f	5021	Knife Holder Pinion Stud Bracket Screw
`		for 55301, 55306, 55310, 55315 and
		55318
50029c		Knife Cam Lever Hinge Screw for 18472
50048ј	3761	Clamp Arm Bracket Hinge Screw (eccentric) for 39336
50237ĸ	3705	Button Clamp Spreader Lever Hinge

Screw for 17898, 17904, 18467, 39249, 55213, 63928 and 63929.....


	50333c	5042	Arm Shaft Bushing (back) Adjusting Screw
	50351p	7009	Protector Bracket Screw for 39498
	50356p		Bobbin Winder Frame Hinge Screw for
		00	41604 and 41713
	52598	7009	Protector Crank Hinge Stud for 63753
	0_000		, 5
			s. 55201 to 55220 for 69-25 Machine
	55201	5034	Button Clamp Head Plate
	55202		Support for 55203
	55203	5034	55202 With
•	55004	<b>~</b> 00.4	55204
	55204	5034	Button Clamp Head Support Stud for 55203
	55205	5033	Button Clamp Lifting Lever with 910c,
	**		obsolete
	55206	5029	Button Clamp Lifting Lever Bracket with
			1143c
	55207	5037	Button Clamp Lifting Lever Hinge Pin.
	55208	5035	" " " Spring, obso-
	٠.		lete
	55209	5033	Button Clamp Shaft
. :	55210	5035	" " Bracket with two
			641c
	55211	5035	Button Clamp Shank with 1993, for 55213
	55212	5034	" " Spring for 55213
	55213		Button Clamp (universal) complete, Nos.
			217к, 1180л, 1182л, 17706, 17707, 17716
			to 17718, 17722, 18499, 39243, 50237κ,
			55211, 55212, two each 1175E, 1183J
			and three 236x
-	55214	5036	Cylinder Block
	55215	5033	" Lower Cover
	55216	5035	Feed Cam Shaft
	*55217		ranged Busning for 18495
	55218	5036	Trace with 50219 and two 757b
	55219	5036	Dusming for 99218
	*55220	5033	Carrier Dar for 55250
	55225		Cam with two 11920, three 17874 and
	٠.		six 1900, for 69-25 Machine
		No	s. 55236 to 55268 for 69-25 Machine
	55236		Feed Plate Carrier Bar 55220 with 914r,
			1195E, 2049, 17743, 55237 and four
			17806
	55237	5036	Feed Plate Carrier Bar Block for 55236
	55238	5029	" Regulator Bracket with 55239 and two

NO.	PLATE	NAME
*55239		Feed Regulator Bracket Cap for 55238
55240	5033	Knife Bar with 18373 and two 17822
55241	5035	Needle Bar with 237F
55242	5036	" " Thread Nipper Lever Spring
55243	5033	" " Rod
55244	5033	Oscillating Shaft
55245		" Crank for 55246
55246	5036	Oscillating Shaft Crank complete, Nos.
	_	1519E, 15171, 55245 and two 1253c
55247		Stop Cam Interlocking Rod Case Bracket
		complete, Nos. 181E, 357c, 1182E,
-		1196c, 1204E, 1254c, 1262c, 1508E,
		1650c, 1662c, 17853, 17859, 17861,
		17862, 17872, 17873, 39346, 55248,
		55285 and two 898D
55248	5035	Stop Cam Interlocking Rod Case Spring
,00210		(flat) for 55247
55249	5036	Tension Releasing Lever with 17835
55250	5037	Thread Wiper Body
55251	5037	" " Arm with 17866
55252	5037	" " Support for 55253
55253	5037	" " " Bracket with
		55252
55254		No. cancelled, order 39455
55255	5035	Button Clamp Shank with 1993, for 55257
55256	5037	" Spring for 55257
55257	-	Button Clamp (end opening) complete,
		Nos. 1208j, 1656j, 17926, 55255 and
	-	55256
55258	5040	Button Tray with two wood screws 1 in.
	0010	No. 10 (Attachments and Accessories)
55259		Cylinder Base Plate with two 453c, for
00200		55260
55260	5039	Cylinder Base Plate (hinged) complete,
50200	0000	Nos. 55259, two each 134D, 18420, 18423
		and four wood screws 11/4 in. No. 12
		(Attachments and Accessories)
55261		Treadle Chain Guide Bracket with two
00201		457c, for 55264, obsolete
55262	5040	Treadle Chain Guide Bracket for 55265
55263	5005	" " Pulley Pin for 55264
		and 55268
55264		Treadle Chain Guide complete, for foot
		lifter, Nos. 55261, two each 39571, 55263
,		and three wood screws 1½ in. No. 14,
		obsolete, use 55268
		5555500 0000000000000000000000000000000

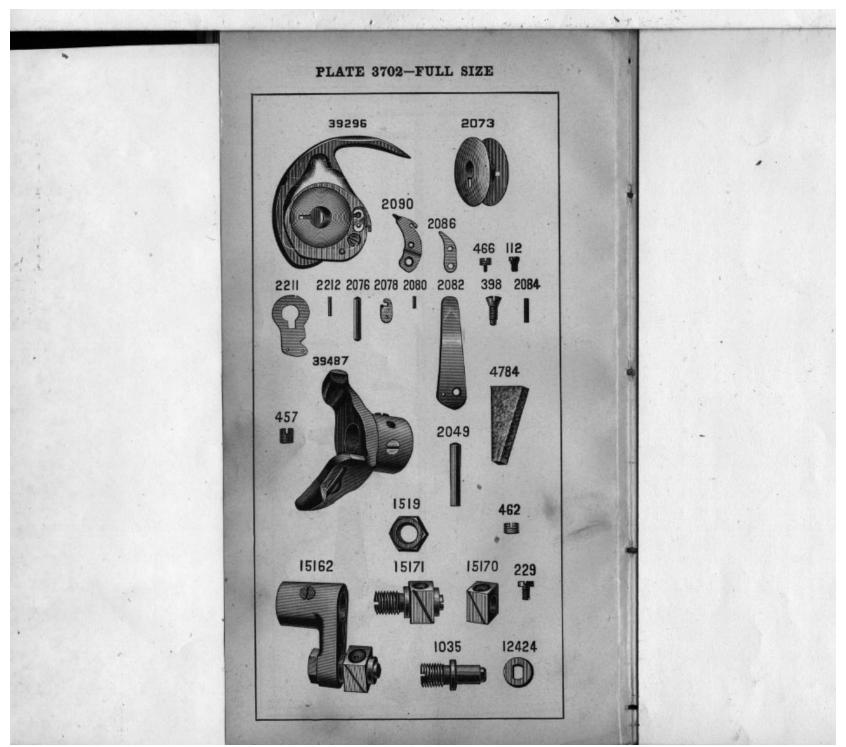
NO.	PLATE	NAME
55265		Treadle Chain Guide complete, for starting
33200	, 5040	lever, Nos. 55262 and two each 1064p,
		39571 and wood screws 1½ in. No. 12
	-	R. H. B
55266	5040	Treadle Chain Guide Bracket with two
		457c, for 55268
55267	5040	Treadle Chain Guide Pulley for 55268
55268	5040	Treadle Chain Guide complete, for foot
•		lifter, Nos. 55266, two each 55263, 55267
, i		and three wood screws 11/4 in. No. 14
*55269		Cylinder for 69-16 and 69-19 Machines
55270		Shuttle Race Body for 55272
55271	5032	" . " Ring for 55272
55272		Shuttle Race complete for 69-16 and 69-19
00212	0002	Machines, Nos. 55270, 55271 and two
		each 1289b and 18413
		each 1209D and 10415
	No	s. 55273 to 55277 for 69-25 Machine
55273	5029	Face Plate for 55274
55274		Face Plate complete, Nos. 448c, 600c,
		1560c, 2103, 2105, 2107, 2124, 2127,
*	• .	55273 and two each 233p and 2102
55275	5036	Needle Bar Connecting Stud with two
		. 175p
55276		Button Clamp Lifting Lever with 910c
55277		" " Spring
*55278		Oscillating Rock Shaft complete for all
		machines except 69-19, Nos. 1513J,
		6022 and 6489
*55285		Stop Cam Interlocking Rod Case 18492
		with 1318p, 17855, 17863, 17864, 39222,
		39223 and two 1255p, for 55247, 55304
		and 55305
55295	5042	Feed Plate Carrier Bar Block for 18438,
00290	0042	18448 and 18486
*55296		7-16 H-11- 17007 1700- 17000
30290		Knife Holder 17825 with 1198c, 17808,
		17829 and 18389, for 55301, 55306
		55310 and 55315
55300	5042	
		for 18365, 18438, 18448, 18451 and
		18486
*55301		Throat Plate 18381 with 1698c, 17828,
	-	50018F and 55296, for 69-5 to 69-10,
		69-12 to 69-15, 69-17, 69-18 and 69-25
		Machines
*55302		Thread Take-up Cam for 18392
00004		Thread Take-up Cam 10f 18592

NO.	PLATE	NAME
*55304		Stop Cam Interlocking Rod Case Bracket
,00001		complete for 19402 Nov. 1100- 1100-
		complete for 18493, Nos. 1182E, 1196c,
		1204E, 1254c, 1262c, 1508E, 1662c, 17853, 17859, 17861, 17862, 17872,
		17853, 17859, 17861, 17862, 17872,
		17873, 39346, 55285 and two 898D
*55305		
00000		Stop Cam Interlocking Rod Case Bracket
		complete for 18494, Nos. 1182E, 1196c,
1		1204 E, 1254 с, 1262 с, 1508 Е, 1662 с,
•		1204E, 1254c, 1262c, 1508E, 1662c, 17853, 17859, 17861, 17862, 17872,
		17873, 39348, 55285 and two 898D
FFOOC		· · · · · · · · · · · · · · · · · · ·
55306	<del></del>	Throat Plate 18382 with 1698c, 17828,
		> 50018F and 55296, for 69-5 to 69-10,
		69-12 to 69-15, 69-17 and 69-18 Ma-
		chines
E 2000		
55308		Feed Cam with two each 1192c, 17874 and
		four 190p, for 69-17 Machine
55309		Feed Cam with two 1192c, four 17874 and
		eight 190p, for 69-18 Machine
55310		Throat Plate 18454 with 1698c, 17828,
00010		
PM014		50018r and 55296, for 69-11 Machine
55314		Throat Plate with 39486 and two 1208D,
		for 55315
55315	—	Throat Plate 55314 with 1698c, 17828,
		50018F and 55296, for 69-5 to 69-10,
` '		69-12 to 69-15, 69-17 and 69-18 Ma-
	•	15-12 to 05-10, 05-17 and 05-16 Wa-
		chines
55317		Knife Holder 17825 with 1198c, 17807,
		17808 and 17829, for 55318
55318		Throat Plate 18381 with 1698c, 17828,
00010		
		50018r and 55317, for 69-16 and 69-19
		Machines
56812		Oscillating Rock Shaft Hinge Pin 3052
		with 1513 <sub>J</sub> , for 16806
56864	5049	Treadle Chain Hook (large) for 13351
56865	0044	(8mail) for 15551
60455		Thread Unwinder Spool Rest 41530 with
•		1149c and two 155c, for 41531
60769	3780	Bobbin Winder Tension Bracket for 60770
60770	3780	Bobbin Winder Tension Bracket complete
50110	0100	
		for 41714 and 41716, Nos. 419E, 1562s,
		8422, 9780, 43808, 60769 and two 2455
*63736		Face Plate 17724 with 2105, for 17725
*63749		Thread Take-up Cam for 39204
63753		Duestoston (front of moddle) for 20100 37
00100		Protector (front of needle) for 39498, Nos.
		1099r, 39489, 39491 to 39494, 39496,
		39497, 52598 and two 15261


			the state of the s
	NO.	PLATE	NAME
	63788	7205	Button Clamp Arm Hook for 17927, 39240 and 63927
-	627700	7205	Clamp Arm Hook for 17908 and 17947
	63788		
	63811	7205	18446 and 18490
	63812	7205	Clamp Arm (upper) for 18446 and 18490
	63927	7205	Button Clamp Arm with 17714 and 63788,
			for 63928 and 63929
	63928		Button Clamp (universal) complete, for
	1.3		10 to 50 line thin buttons, for 69-5, 69-6,
			69-17 and 69-18 Machines, Nos. 11801,
		•	1181 <sub>J</sub> , 1182 <sub>J</sub> , 1183 <sub>J</sub> , 17717 to 17719,
			39238, 39239, 39242, 39244 or 39246,
			39245 or 39247, 39248, 50237к, 63927
			and two each 229j and 1175j
	63929	—	Button Clamp (universal) complete, for 26
			to 55 line buttons, for 69-15 Machine,
			Nos. 1180J, 1181J, 1182J, 1183J, 17717
			to 17719, 18464 to 18466, 39242, 39244
			or 39246, 39245 or 39247, 50237k, 63927,
			two each 229j and 1175j
	120117	5023	Oiler Spout Washer (leather) for 36566




From the library of: Superior Sewing Machine & Supply LLC




From the library of: Superior Sewing Machine & Supply LLC

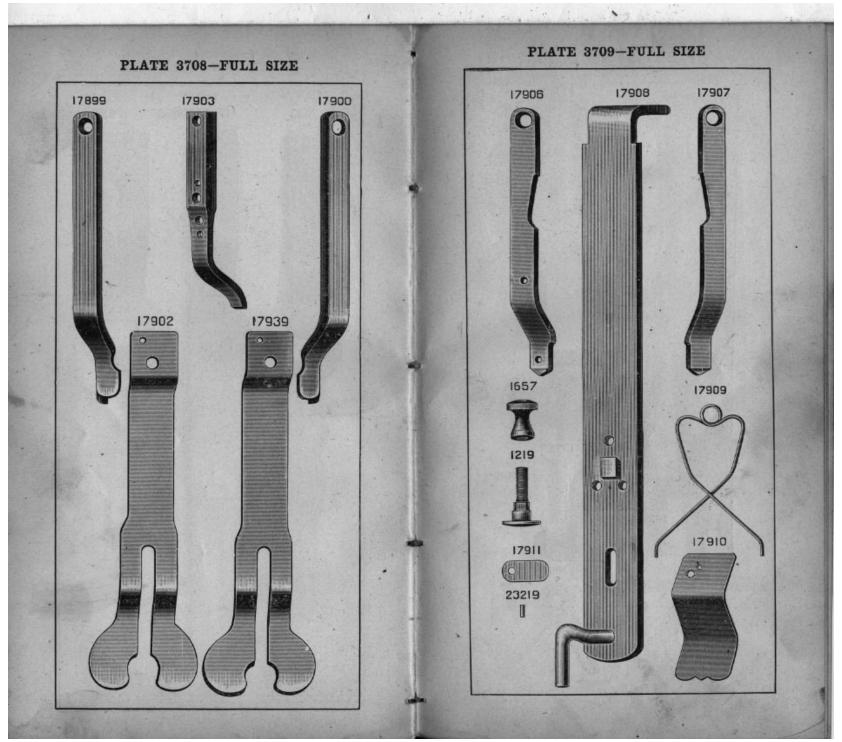





From the library of: Superior Sewing Machine & Supply LLC




From the library of: Superior Sewing Machine & Supply LLC




From the library of: Superior Sewing Machine & Supply LLC




From the library of: Superior Sewing Machine & Supply LLC




From the library of: Superior Sewing Machine & Supply LLC




From the library of: Superior Sewing Machine & Supply LLC




From the library of: Superior Sewing Machine & Supply LLC







From the library of: Superior Sewing Machine & Supply LLC



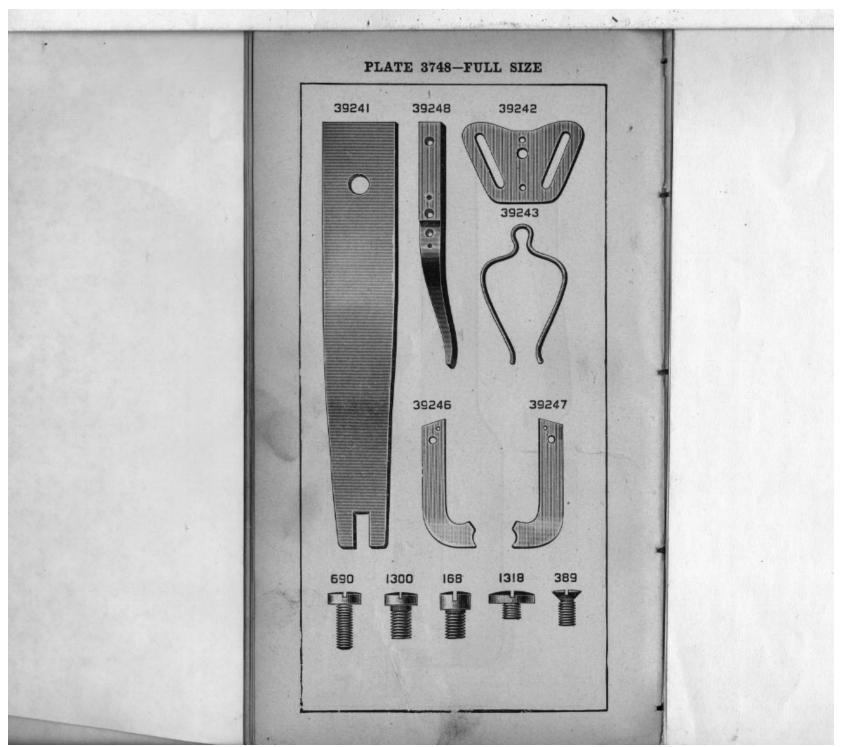
From the library of: Superior Sewing Machine & Supply LLC



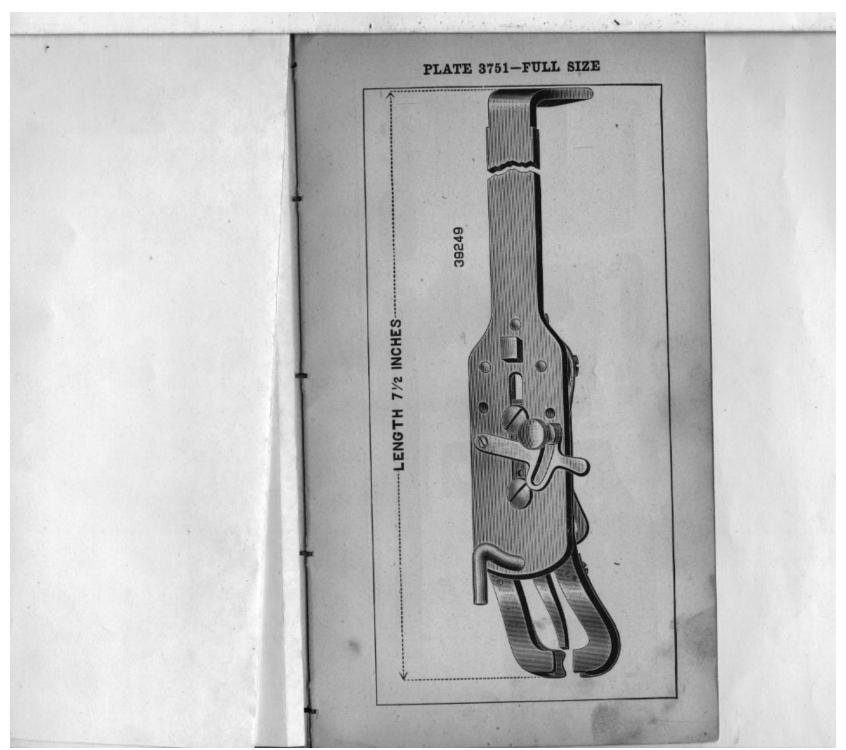
From the library of: Superior Sewing Machine & Supply LLC




From the library of: Superior Sewing Machine & Supply LLC




From the library of: Superior Sewing Machine & Supply LLC




From the library of: Superior Sewing Machine & Supply LLC




From the library of: Superior Sewing Machine & Supply LLC




From the library of: Superior Sewing Machine & Supply LLC




From the library of: Superior Sewing Machine & Supply LLC




From the library of: Superior Sewing Machine & Supply LLC




From the library of: Superior Sewing Machine & Supply LLC




From the library of: Superior Sewing Machine & Supply LLC




From the library of: Superior Sewing Machine & Supply LLC




From the library of: Superior Sewing Machine & Supply LLC







From the library of: Superior Sewing Machine & Supply LLC




From the library of: Superior Sewing Machine & Supply LLC




From the library of: Superior Sewing Machine & Supply LLC




From the library of: Superior Sewing Machine & Supply LLC




From the library of: Superior Sewing Machine & Supply LLC




From the library of: Superior Sewing Machine & Supply LLC




From the library of: Superior Sewing Machine & Supply LLC




From the library of: Superior Sewing Machine & Supply LLC




From the library of: Superior Sewing Machine & Supply LLC




From the library of: Superior Sewing Machine & Supply LLC




From the library of: Superior Sewing Machine & Supply LLC






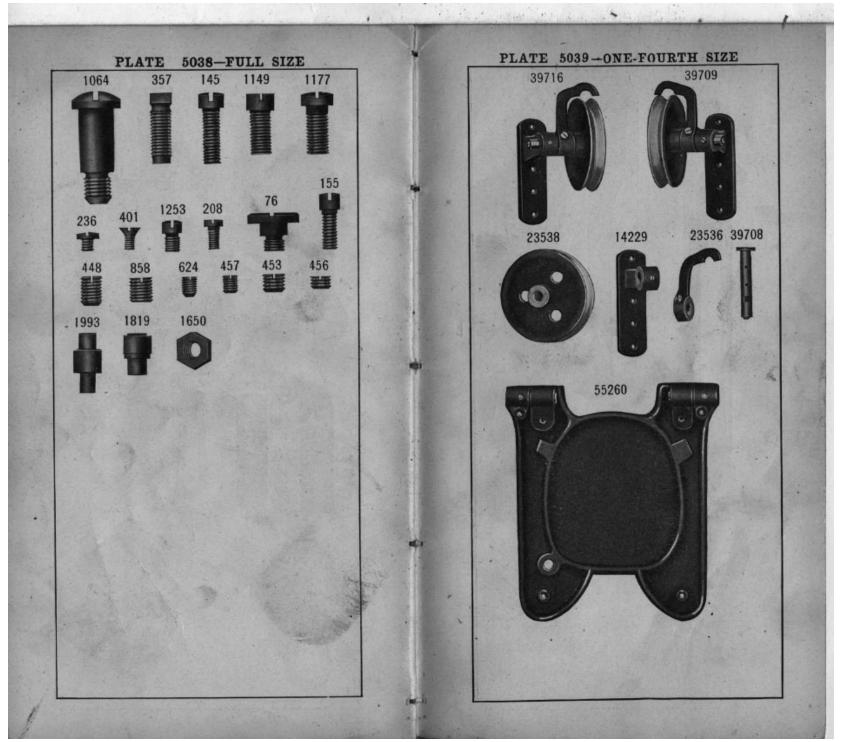
From the library of: Superior Sewing Machine & Supply LLC




From the library of: Superior Sewing Machine & Supply LLC




From the library of: Superior Sewing Machine & Supply LLC




From the library of: Superior Sewing Machine & Supply LLC



From the library of: Superior Sewing Machine & Supply LLC



From the library of: Superior Sewing Machine & Supply LLC



From the library of: Superior Sewing Machine & Supply LLC